

# Spare Parts Catalog 16 S 2525 TO

Material number: 1343.031.035

Current date: 08.05.2021

ZF Friedrichshafen AG Hauptverwaltung 80038 Friedrichshafen Deutschland

Telefon: +49 7541 77-0

disseminate. All rights reserved.

Telefax: +49 7541 77-908000 zuständiges Werk: www.zf.com Friedrichshafen

#### Notes relating to the spare parts catalog

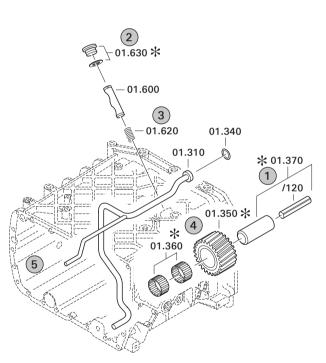


#### Setup of the spare parts catalog

- Cover sheet
- Tecnical Cover (only in SDM print)
- Overview of figures
- Figure
- Associated parts list
- Next figure
- Associated parts list

- ..

#### Figure and parts list



#### Overview of figures

Bildtafel Figure	Sachnummer Product number	Benennung (Description)	Technische Info Technical info	Description (Benennung)	Menge Quantity	Einheit Unit
068.08.17	1316.170.001	AUSLEGER	WL	SHIFT TURRET	1	Stk
068.08.06	1316.170.031	DECKEL	WL*H-H *VM	COVER	1	Stk
0680814	(B)14 1316.170.808 DECKEL \€		WL*AUSL+GEH*H-H*HF160N	COVER	1	Stk
08	1316.170.441	ANSCHLUSSTEILE	WL*NG-VORB*RG-SCHL*168N *BAJONETT	CONNECTING PARTS	1	Stk

The "gap" indicates that there is no separate graphics panel (poster) for this assembly The parts of this assembly are shown with the same mid-section number on the figure

#### 1 Positions and subpositions

Pos.	Sachnummer Product number	Benennung (Description)		Description (Benennung)	Menge Quantity	Einheit Unit
0370	1315.201.054	RUECKLAUFBOLZEN	KPL.16S151*SG*L= 79	REV.IDLER SHAFT	1	Stk
/0120	0631.329.293	SPANNSTIFT		SLOT. PIN	1	Stk

Positions marked with "/" are the individual items of a completion For example: Position 0370 contains a centering pin with the position /0120

#### 2 Combinations with standardized parts

		Sachnummer Product number	Benennung (Description)		Description (Benennung)	Menge Quantity	Einheit Unit
C	0630		VERSCHL.SCHR.		SCREW PLUG	1	Stk
		0636.302.067	VERSCHL.SCHR.		SCREW PLUG	1	Stk
		0634.801.249	DICHTRING	A 26 X 31	SEALING RING	1	Stk

The parts list shows the components included in the combination of standardized parts

#### 3 Depiction of position/item number on the figure and in the parts list

01.620 - on the figure 01 relates to the assembly in which the position is included. Due to program-related reasons, it is shown on the figure.

#### 0620 - in the parts list

Pos.	Sachnummer Product number	Benennung (Description)	Description (Benennung)	Menge Quantity	Einheit Unit
0620	0732.040.736	DRUCKFEDER	COMPRESSION SPRING	1	Stk

#### (4) \*-Positions

Positions marked with an \* are optional i.e. inclusion in the parts list is not mandatory. The following note is shown on the figure

je nach Stücklistenausführung depending on spec. number suivant la nomenclature secondo la distina base

#### (5) Parts, dotted display

Parts with dotted display on the figure are only used for orientation of other parts

# Assembly group overview

Page 1 from 1

Material number: 1343.031.035



Picture	Pos.	Material number	Name	Quantit y	Amend. no.	Techn. Info.
	910	1343.002.089	16 S 2520 TO	1		
	926	6091.016.012	N 221/PL	1		

# Assembly group overview

Page 1 from 2

Material number: 1343.002.089



Picture	Pos.	Material number	Name	Quantit y	Amend. no.	Techn. Info.
068.01.05-1	110	1316.101.103	TRANSMISSION HOUSING	1		
068.01.51-1	120	1316.101.955	TRANSMISSION HOUSING	1		
068.02.59-1	140	1315.102.429	CONNECTION PLATE	1		
068.02.82-1	150	1315.102.811	INPUT SHAFT	1		
068.02.02-1	910	1316.102.106	INPUT SHAFT	1		
068.03.80-1	180	1316.103.803	COUNTERSHAFT	1		
068.03.01-1	920	1316.103.013	COUNTERSHAFT	1		
068.04.12-1	10	1316.104.103	MAIN SHAFT	1		
068.004.026- 1	20	1316.104.077	MAIN SHAFT	1		
068.06.01-1	230	1316.106.008	SHIFT SYSTEM	1		
068.06.43-1	234	1315.106.422	CONNECTING PARTS	1		
068.06.80-1	238		SHIFT SYSTEM	1		
068.07.90-1	292	1316.108.817	GEAR SHIFT HOUSING	1		
068.07.36-1	910	1316.108.047	GEAR SHIFT HOUSING	1		
068.07.78-1	914	1316.108.464	GEARSHIFT SHAFT	1		
068.07.107-1	924	1316.108.095	DETENT	1		
068.07.57-1	930	1316.108.811	COVER	1		
068.08.37-1	954	1341.171.405	END COVER	1		
068.09.01-1	934	1316.109.024	CONNECTING PARTS	1		
068.09.11-1	940	1316.109.419	CONNECTING PARTS	1		
068.12.16-1	918	1316.149.462	SET OF SPRINGS	1		
068.40.04-1	500	1316.112.014	GV-SHIFT SYSTEM	1		
068.40.41-1	502	1315.112.410	CONNECTING PARTS	1		
068.43.02-1	20	1315.131.036	RC HOUSING	1		
068.43.40-1	30	1315.131.400	CLOSING COMPONENTS	1		
068.43.80-1	512	1315.131.805	RC HOUSING	1		
068.43.43-1	516	1315.131.439	CONNECTING PARTS	1		
068.44.09-1	40	1316.132.015	PLANETARY DRIVE	1		
068.45.04-1	70		SYNCHRONIZER	1		
068.45.40-1	80		SYNCHRONIZER	1		
068.46.02-1	90	1316.134.021	GP SHIFT SYSTEM	1		

<sup>©</sup> All rights reserved by ZF Friedrichshafen AG, even in the event of applications for copyright. We hold all rights of disposal, such as the right to copy and disseminate. All rights reserved. 09.08.2023 For information only, not subject to the amendment service.

# Assembly group overview Page 2 from 2

Material number: 1343.002.089



Picture	Pos.	Material number	Name	Quantit y	Amend. no.	Techn. Info.
068.46.40-1	554	1315.134.412	CONNECTING PARTS	1		
068.57.04-1	390	1316.145.002	RANGE SELECTION	1		
068.93.95-1	130	1315.168.019	CLUTCH RELEASE DEVICE	1		
068.93.63-1	132	1315.168.412	CLUTCH RELEASE DEVICE	1		

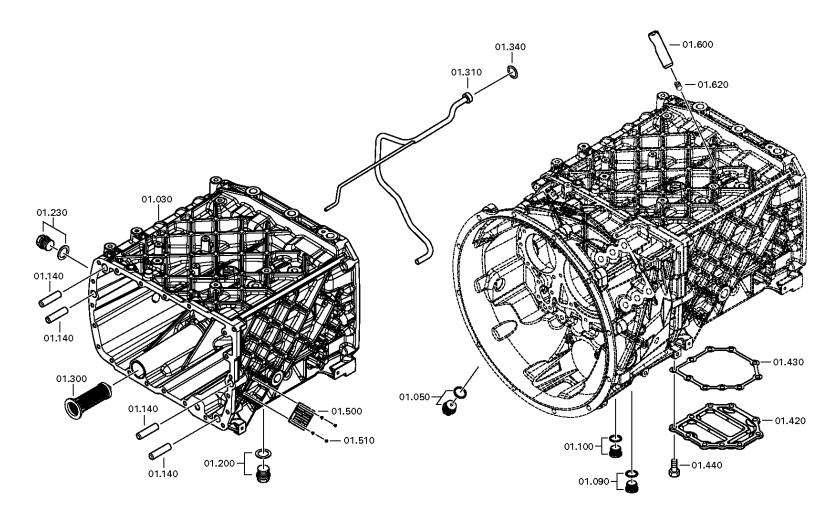
Page 1 from 2

Material number: 1343.002.089

Picture: 068.01.05-1

TRANSMISSION HOUSING





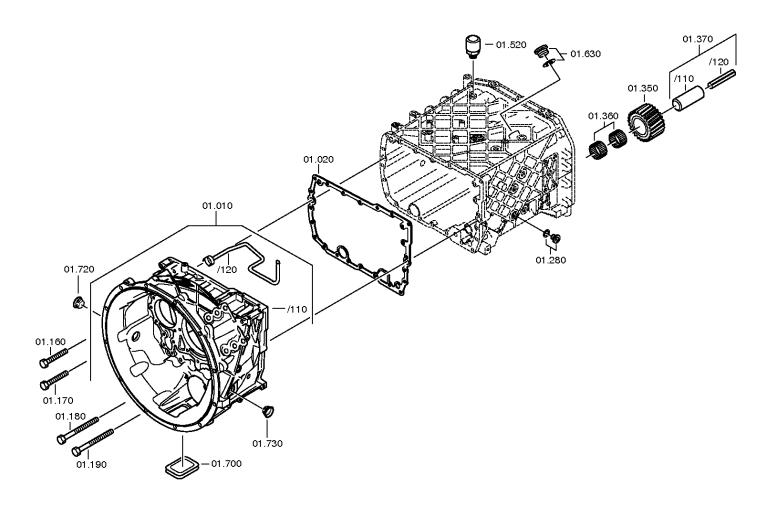
Page 2 from 2

Material number: 1343.002.089

Picture: 068.01.51-1

TRANSMISSION HOUSING



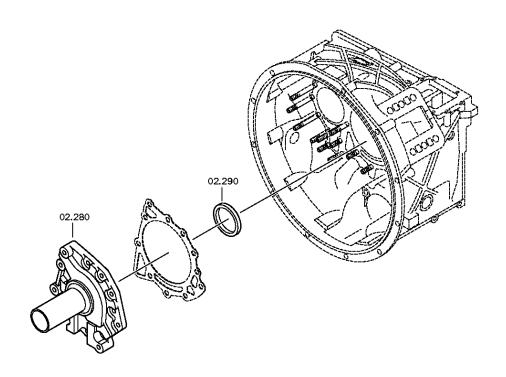


Page 1 from 3

Material number: 1343.002.089

Picture: 068.02.59-1 CONNECTION PLATE



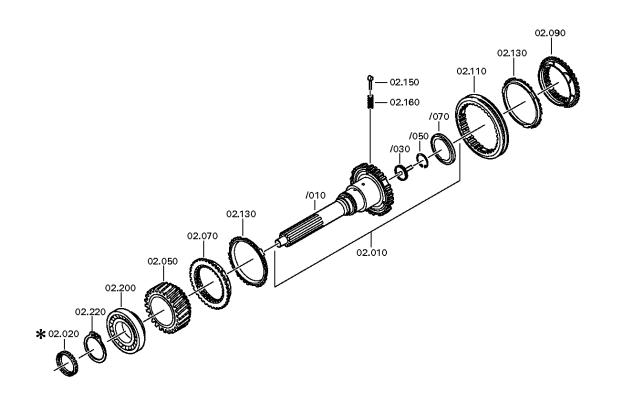


Page 2 from 3

Material number: 1343.002.089

Picture: 068.02.02-1 CONNECTION PLATE



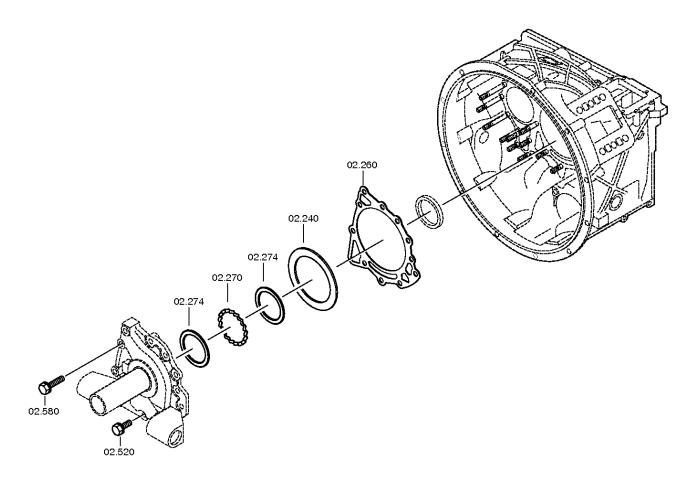


Page 3 from 3

Material number: 1343.002.089

Picture: 068.02.82-1 CONNECTION PLATE



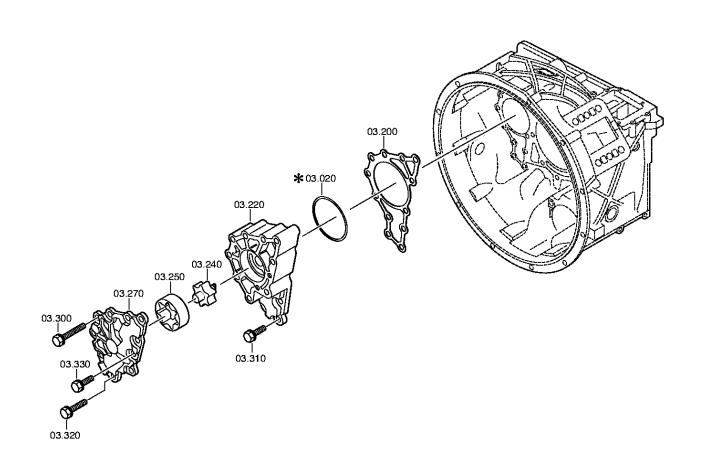


Page 1 from 2

Material number: 1343.002.089

Picture: 068.03.80-1 COUNTERSHAFT



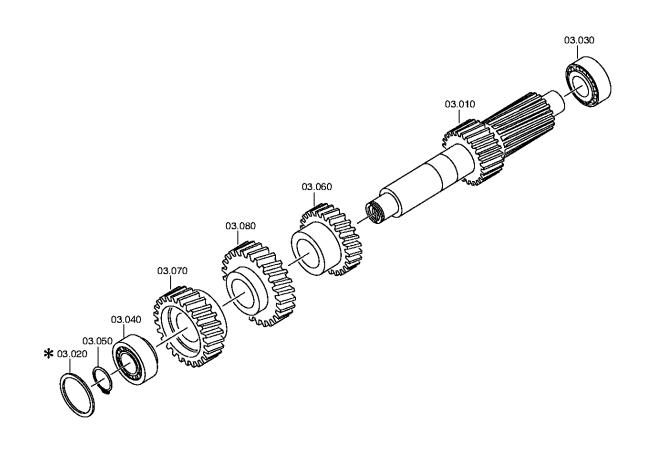


Page 2 from 2

Material number: 1343.002.089

Picture: 068.03.01-1 COUNTERSHAFT





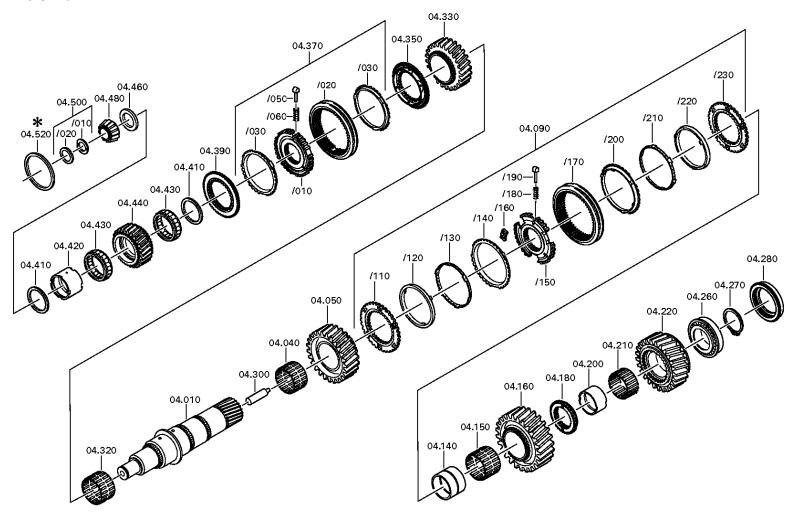
Page 1 from 1

Material number: 1343.002.089

Picture: 068.04.12-1

Material-assembly-group-no: 1316.104.103





<sup>©</sup> All rights reserved by ZF Friedrichshafen AG, even in the event of applications for copyright. We hold all rights of disposal, such as the right to copy and disseminate. All rights reserved. 09.08.2023 For information only, not subject to the amendment service.

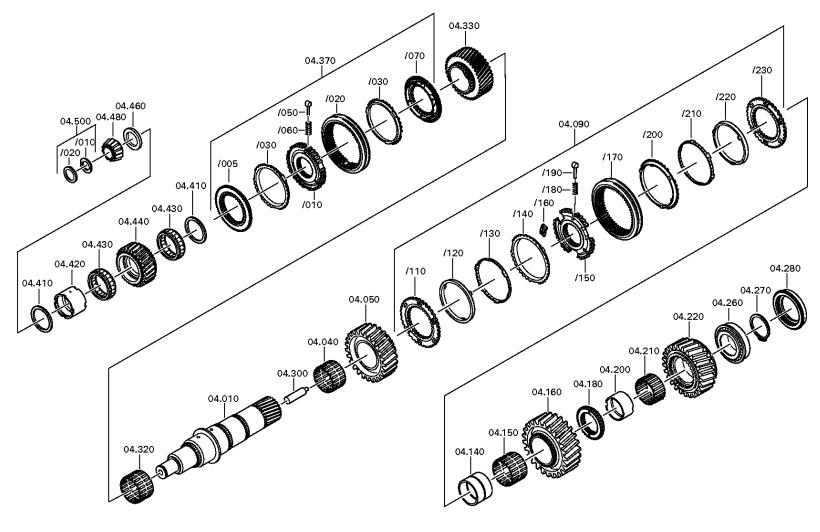
Page 1 from 1

Material number: 1343.002.089

Picture: 068.004.026-1

Material-assembly-group-no: 1316.104.077



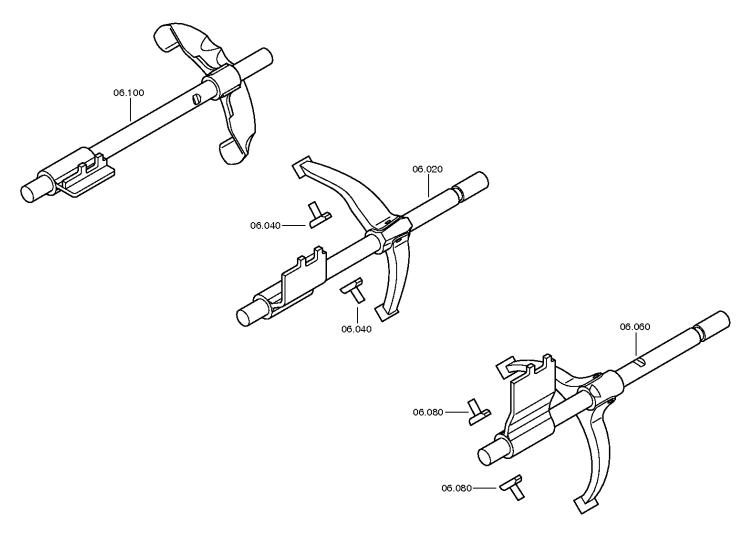


Page 1 from 3

Material number: 1343.002.089

Picture: 068.06.01-1 SHIFT SYSTEM



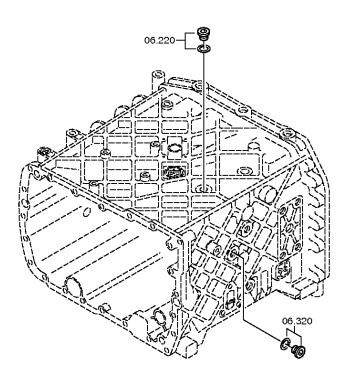


Page 2 from 3

Material number: 1343.002.089

Picture: 068.06.43-1 SHIFT SYSTEM



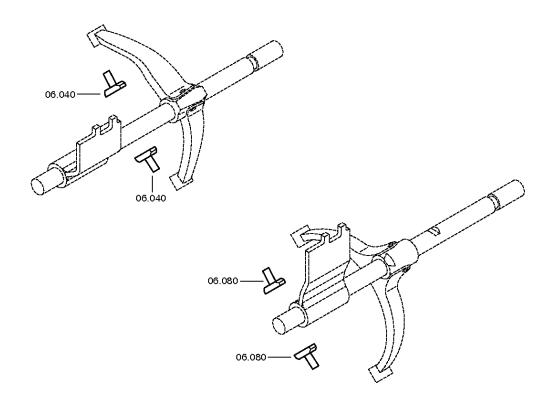


Page 3 from 3

Material number: 1343.002.089

Picture: 068.06.80-1 SHIFT SYSTEM



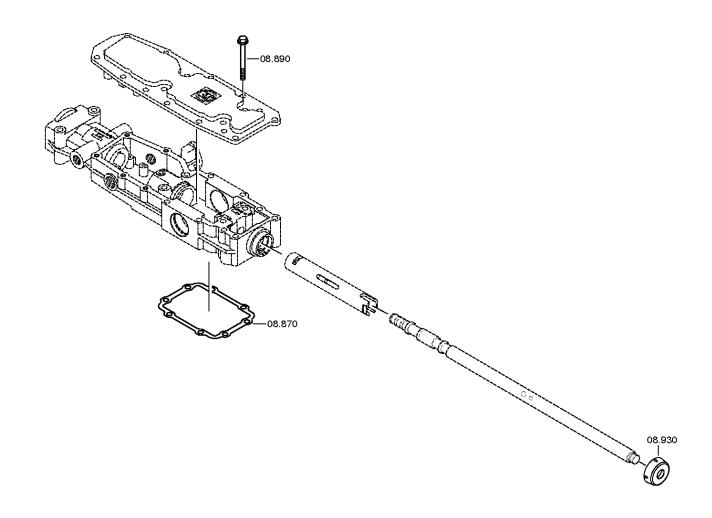


Page 1 from 5

Material number: 1343.002.089

Picture: 068.07.90-1 GEAR SHIFT HOUSING



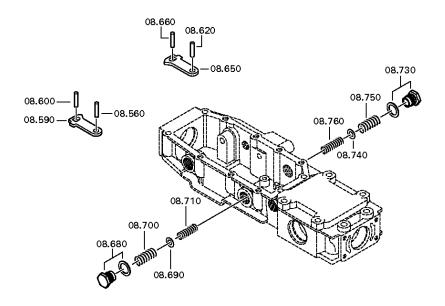


Page 2 from 5

Material number: 1343.002.089

Picture: 068.07.107-1 GEAR SHIFT HOUSING



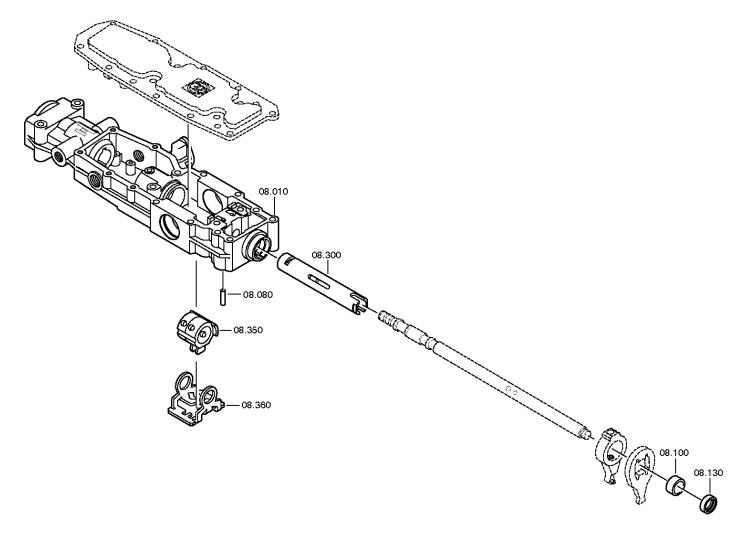


Page 3 from 5

Material number: 1343.002.089

Picture: 068.07.36-1 GEAR SHIFT HOUSING



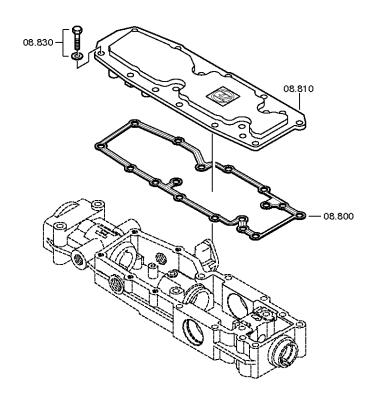


Page 4 from 5

Material number: 1343.002.089

Picture: 068.07.57-1 GEAR SHIFT HOUSING



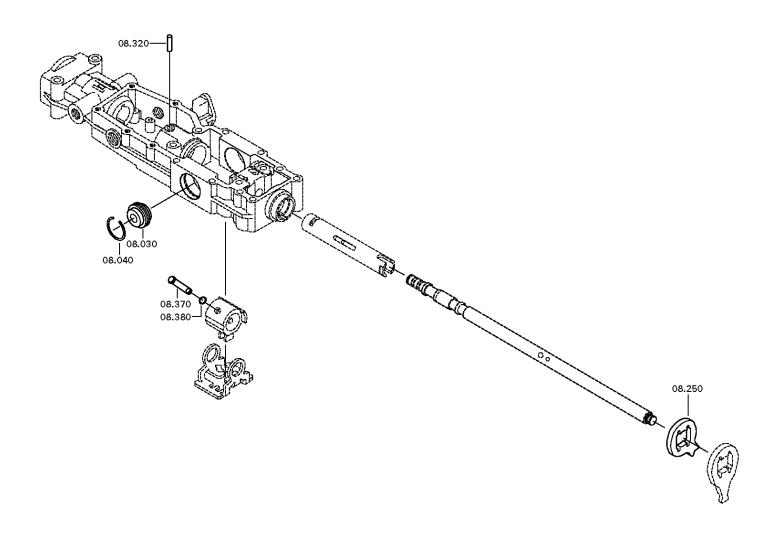


Page 5 from 5

Material number: 1343.002.089

Picture: 068.07.78-1 GEAR SHIFT HOUSING





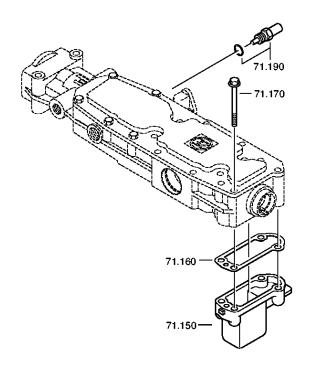
Page 1 from 1

Material number: 1343.002.089

Picture: 068.08.37-1

Material-assembly-group-no: 1341.171.405



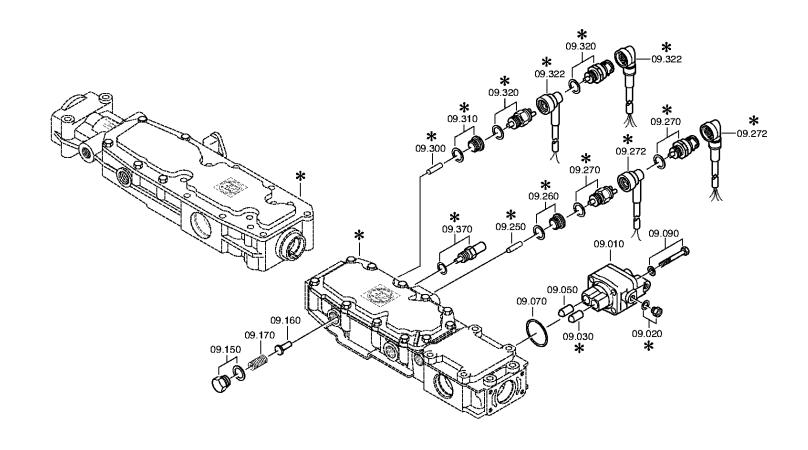


Page 1 from 2

Material number: 1343.002.089

Picture: 068.09.01-1 CONNECTING PARTS



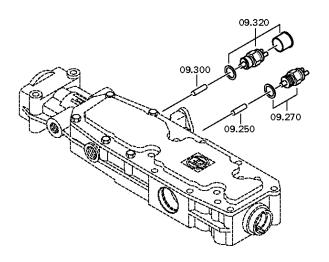


Page 2 from 2

Material number: 1343.002.089

Picture: 068.09.11-1 CONNECTING PARTS





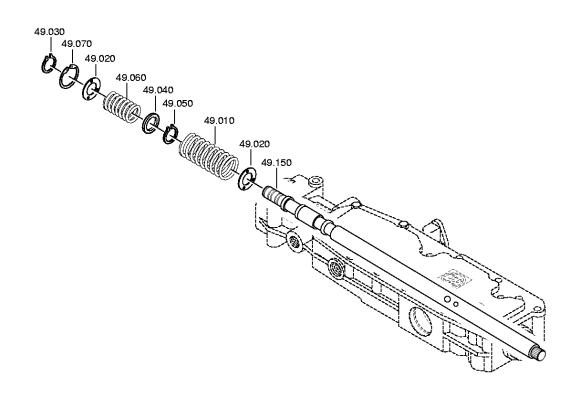
Page 1 from 1

Material number: 1343.002.089

Picture: 068.12.16-1

Material-assembly-group-no: 1316.149.462



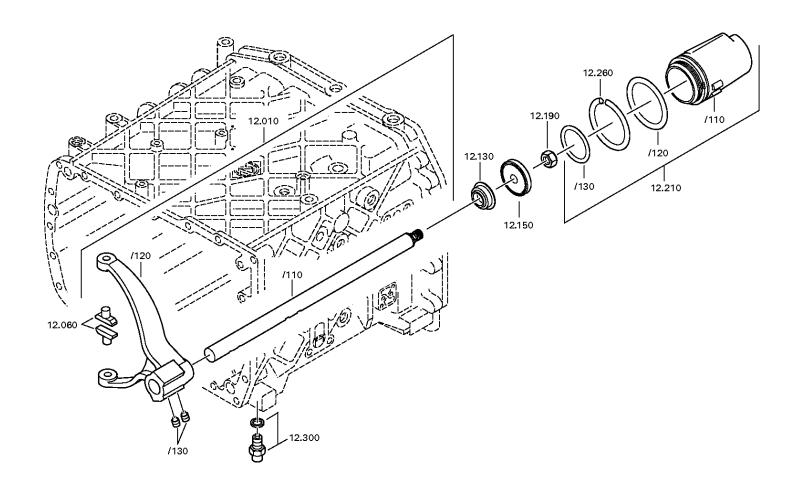


Page 1 from 2

Material number: 1343.002.089

Picture: 068.40.04-1 GV-SHIFT SYSTEM



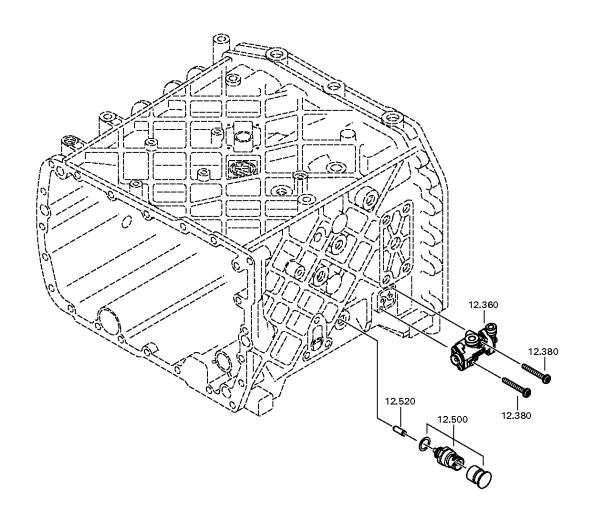


Page 2 from 2

Material number: 1343.002.089

Picture: 068.40.41-1 GV-SHIFT SYSTEM



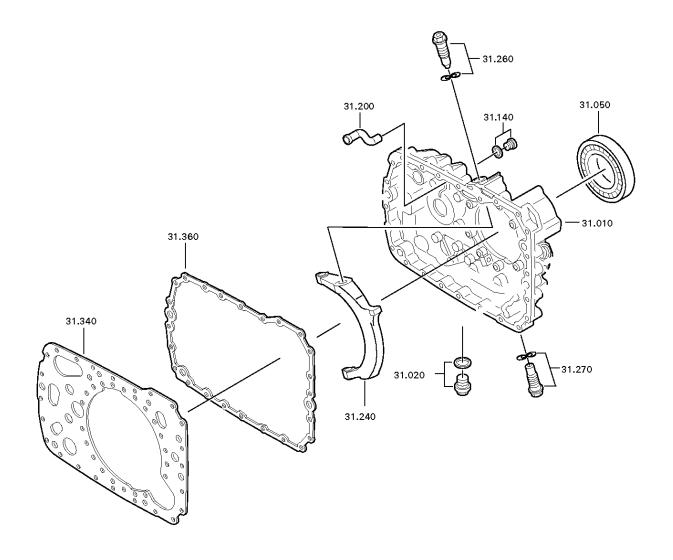


Page 1 from 4

Material number: 1343.002.089

Picture: 068.43.02-1 RC HOUSING





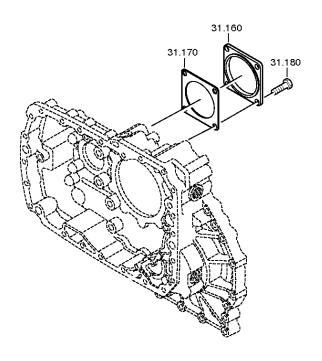
Page 2 from 4

Material number: 1343.002.089

Picture: 068.43.40-1

RC HOUSING



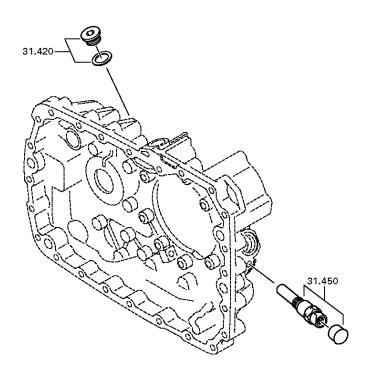


Page 3 from 4

Material number: 1343.002.089

Picture: 068.43.43-1 RC HOUSING



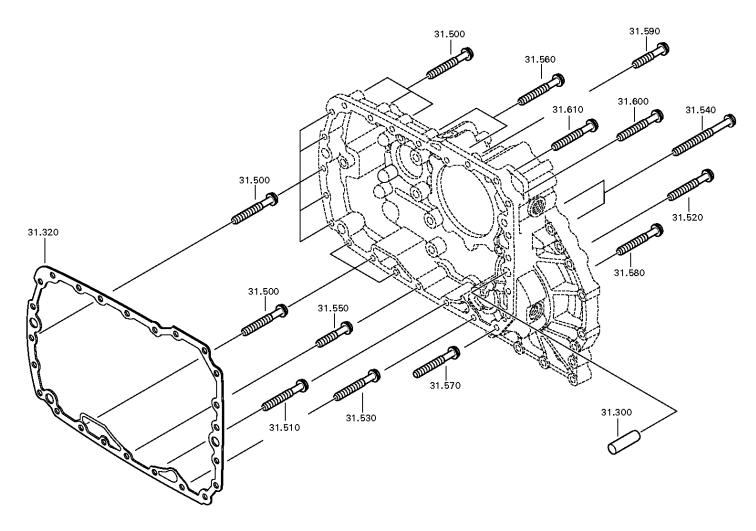


Page 4 from 4

Material number: 1343.002.089

Picture: 068.43.80-1 RC HOUSING





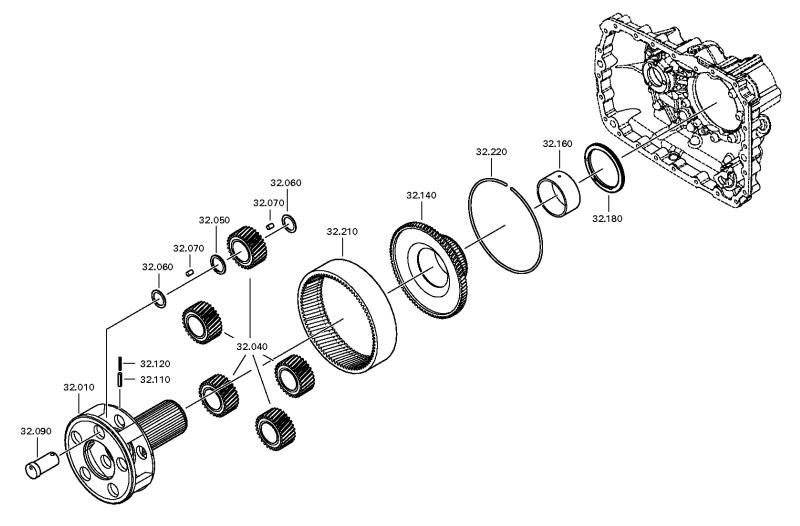
Page 1 from 1

Material number: 1343.002.089

Picture: 068.44.09-1

Material-assembly-group-no: 1316.132.015





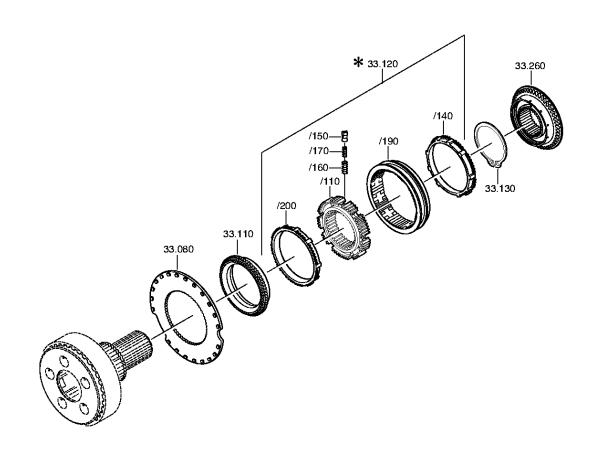
<sup>©</sup> All rights reserved by ZF Friedrichshafen AG, even in the event of applications for copyright. We hold all rights of disposal, such as the right to copy and disseminate. All rights reserved. 09.08.2023 For information only, not subject to the amendment service.

Page 1 from 2

Material number: 1343.002.089

Picture: 068.45.04-1 SYNCHRONIZER



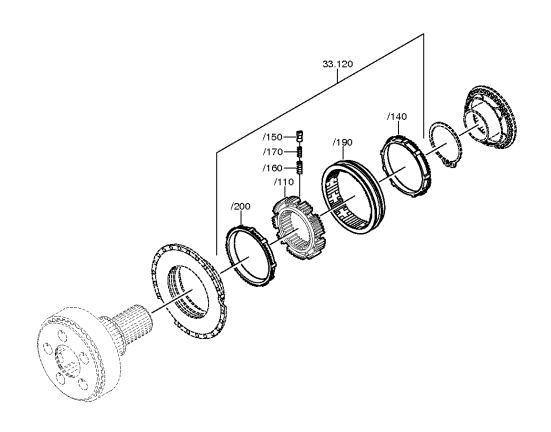


Page 2 from 2

Material number: 1343.002.089

Picture: 068.45.40-1 SYNCHRONIZER



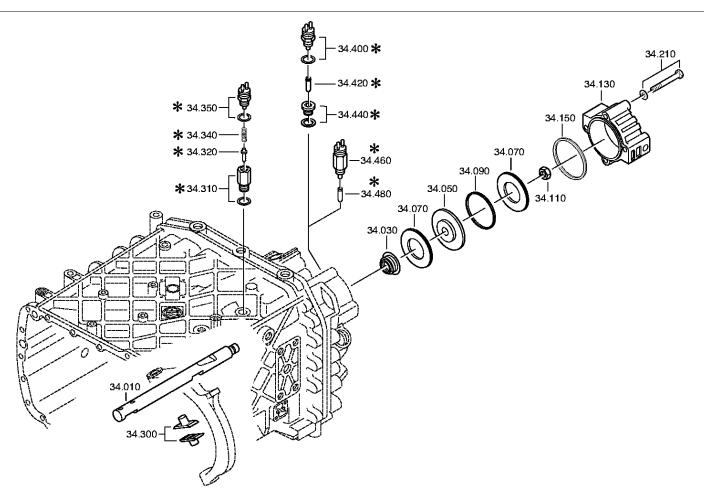


Page 1 from 2

Material number: 1343.002.089

Picture: 068.46.02-1 GP SHIFT SYSTEM



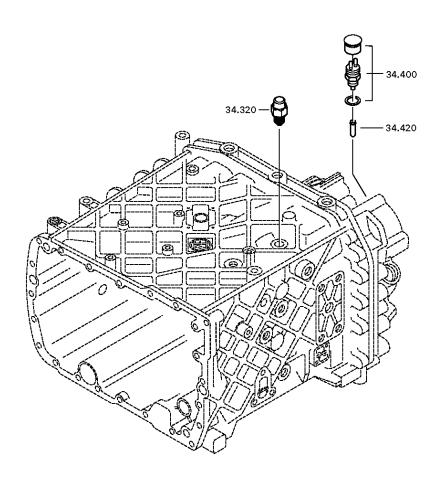


Page 2 from 2

Material number: 1343.002.089

Picture: 068.46.40-1 GP SHIFT SYSTEM





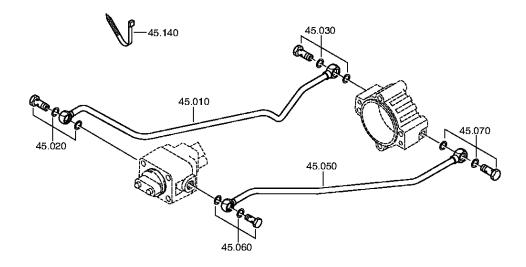
Page 1 from 1

Material number: 1343.002.089

Picture: 068.57.04-1

Material-assembly-group-no: 1316.145.002





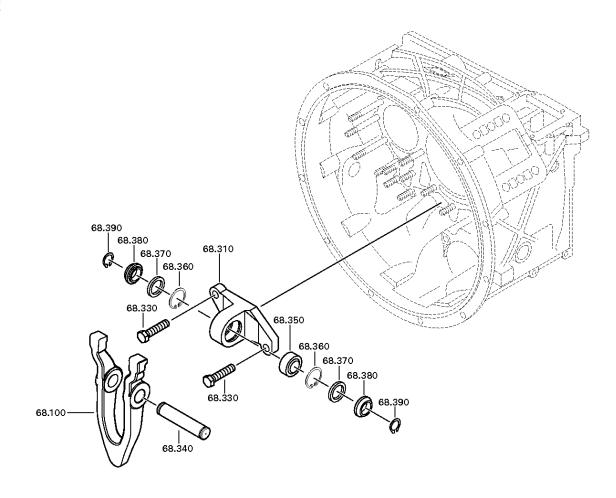
Page 1 from 2

Material number: 1343.002.089

Picture: 068.93.95-1

**CLUTCH RELEASE DEVICE** 





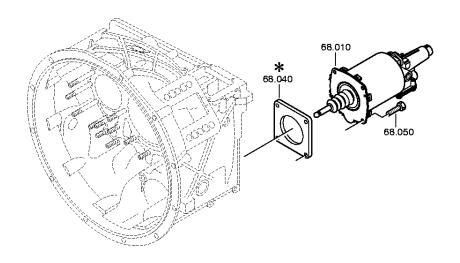
Page 2 from 2

Material number: 1343.002.089

Picture: 068.93.63-1

CLUTCH RELEASE DEVICE



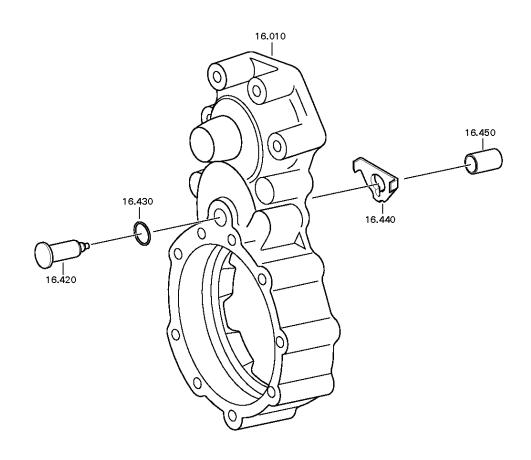


Page 1 from 5

Material number: 6091.016.012

Picture: 068.74.60



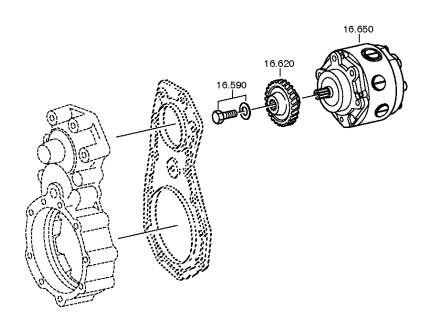


Page 2 from 5

Material number: 6091.016.012

Picture: 068.74.13



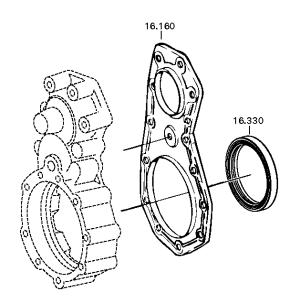


Page 3 from 5

Material number: 6091.016.012

Picture: 068.74.58-1



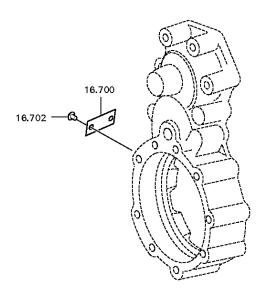


Page 4 from 5

Material number: 6091.016.012

Picture: 068.74.59-1





Page 5 from 5

Material number: 6091.016.012

Picture: 068.74.80



