

03.10.2022

Spare Parts Catalog 6 S 800 TO

Material number: 1346.001.019

Current date: 03.10.2022

ZF Friedrichshafen AG Hauptverwaltung 80038 Friedrichshafen Deutschland

Telefon: +49 7541 77-0

Telefax: +49 7541 77-908000 zuständiges Werk: www.zf.com Friedrichshafen

Notes relating to the spare parts catalog

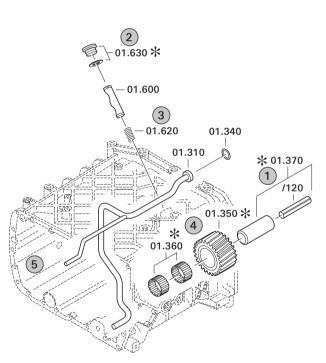


Setup of the spare parts catalog

- Cover sheet
- Tecnical Cover (only in SDM print)
- Overview of figures
- Figure
- Associated parts list
- Next figure
- Associated parts list

- ..

Figure and parts list



Overview of figures

Bildtafel Figure	Sachnummer Product number	Benennung (Description)	Technische Info Technical info	Description (Benennung)	Menge Quantity	Einheit Unit
068.08.17	1316.170.001	AUSLEGER	WL	SHIFT TURRET	1	Stk
068.08.06	1316.170.031	DECKEL	WL*H-H *VM	COVER	1	Stk
0680814	1316.170.808	DECKEL	WL*AUSL+GEH*H-H*HF160N	COVER	1	Stk
08	1316.170.441	ANSCHLUSSTEILE	WL*NG-VORB*RG-SCHL*168N *BAJONETT	CONNECTING PARTS	1	Stk

The "gap" indicates that there is no separate graphics panel (poster) for this assembly The parts of this assembly are shown with the same mid-section number on the figure

1 Positions and subpositions

Pos.		Benennung (Description)		Description (Benennung)	Menge Quantity	Einheit Unit
0370	1315.201.054	RUECKLAUFBOLZEN	KPL.16S151*SG*L= 79	REV.IDLER SHAFT	1	Stk
/0120	0631.329.293	SPANNSTIFT		SLOT. PIN	1	Stk

Positions marked with "/" are the individual items of a completion For example: Position 0370 contains a centering pin with the position /0120

2 Combinations with standardized parts

		Sachnummer Product number	Benennung (Description)		Description (Benennung)	Menge Quantity	Einheit Unit
(0630		VERSCHL.SCHR.		SCREW PLUG	1	Stk
		0636.302.067	VERSCHL.SCHR.		SCREW PLUG	1	Stk
		0634.801.249	DICHTRING	A 26 X 31	SEALING RING	1	Stk

The parts list shows the components included in the combination of standardized parts

3 Depiction of position/item number on the figure and in the parts list

01.620 - on the figure 01 relates to the assembly in which the position is included. Due to program-related reasons, it is shown on the figure.

0620 - in the parts list

Pos.	Sachnummer Product number	Benennung (Description)	Description (Benennung)	Menge Quantity	Einheit Unit
0620	0732.040.736	DRUCKFEDER	COMPRESSION SPRING	1	Stk

(4) *-Positions

Positions marked with an * are optional i.e. inclusion in the parts list is not mandatory. The following note is shown on the figure

je nach Stücklistenausführung depending on spec. number suivant la nomenclature secondo la distina base

(5) Parts, dotted display

Parts with dotted display on the figure are only used for orientation of other parts

Assembly group overview

Page 1 from 1

Material number: 1346.001.019



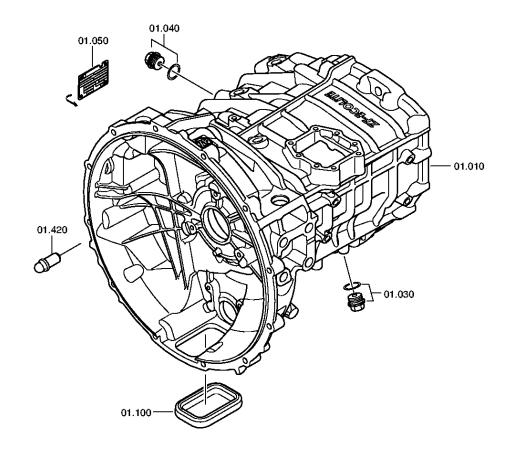
Picture	Pos.	Material number	Name	Quantit y	Amend. no.	Techn. Info.
150.01.08-1	110	1346.101.028	CLUTCH HOUSING	1		
150.01.50-1	112	1346.101.060	TYPE PLATE	1		
150.01.81-1	120	1346.101.820	OUTPUT HOUSING	1		
150.02.01-1	130	1346.102.009	INPUT SHAFT	1		
150.02.02-1	140	1346.102.007	GUIDE TUBE	1		
150.02.81-1	150	1346.102.803	GUIDE TUBE	1		
150.02.85-1	160	1346.102.807	INPUT SHAFT	1		
150.03.01-1	920	1346.103.002	COUNTERSHAFT	1		
150.04.80-1	210	1346.104.810	MAIN SHAFT	1		
150.04.01-1	910	1346.104.003	MAIN SHAFT	1		
150.05.01-1	220	1346.105.003	RETURN	1		
150.06.01-1	230	1346.106.002	SHIFT SYSTEM	1		
150.09.02-1	10	1346.109.011	GEAR SHIFT HOUSING	1		
150.10.01-1	270	1346.174.800	SHIFT TURRET	1		
150.14.02-1	350	1346.122.803	SUPPORT	1		
150.50.03-1	90	1346.150.019	SET OF SPRINGS	1		
150.052.006- 1	40	1346.152.004	LEVER	1		
150.55.01-1	30	1346.155.008	GEARSHIFT SHAFT	1		
150.56.01-1	50	1346.156.001	SELECTOR CONNECTION	1		
150.57.04-1	60	1346.157.004	PNEUMATIC SERVO UNIT	1		
150.57.80-1	70	1346.157.800	PNEUMATIC SERVO UNIT	1		
150.59.05-1	80	1346.159.023	SWITCH	1		
150.93.42-1	330	6060.168.009	CLUTCH RELEASE DEVICE	1		

Page 1 from 3

Material number: 1346.001.019

Picture: 150.01.08-1 CLUTCH HOUSING



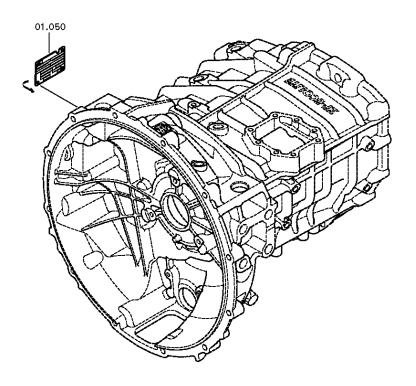


Page 2 from 3

Material number: 1346.001.019

Picture: 150.01.50-1 CLUTCH HOUSING



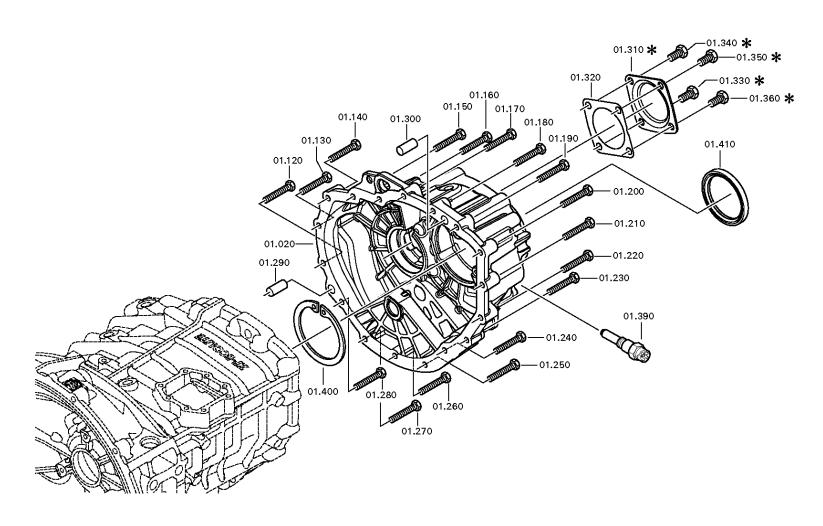


Page 3 from 3

Material number: 1346.001.019

Picture: 150.01.81-1 CLUTCH HOUSING



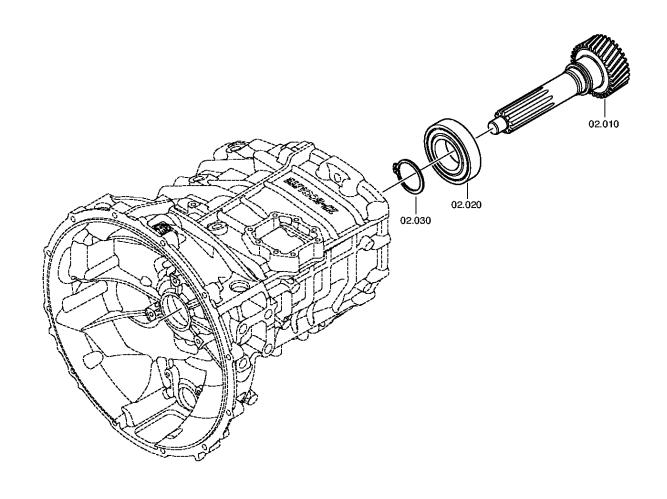


Page 1 from 4

Material number: 1346.001.019

Picture: 150.02.01-1 INPUT SHAFT



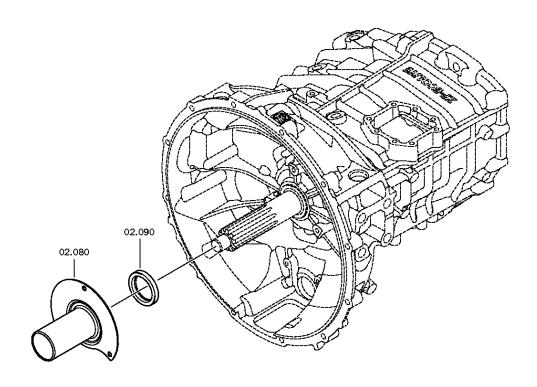


Page 2 from 4

Material number: 1346.001.019

Picture: 150.02.02-1 INPUT SHAFT



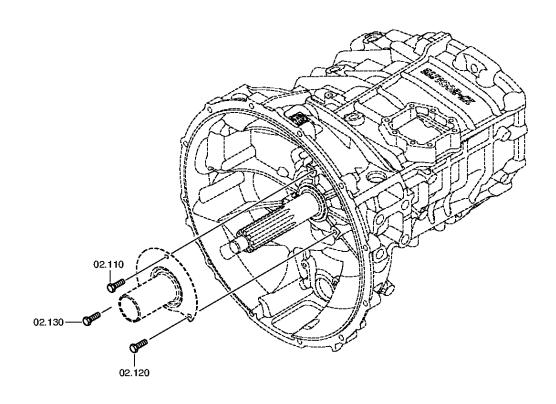


Page 3 from 4

Material number: 1346.001.019

Picture: 150.02.81-1 INPUT SHAFT



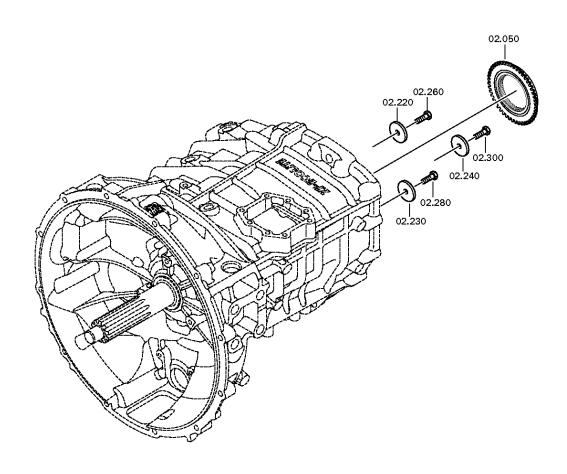


Page 4 from 4

Material number: 1346.001.019

Picture: 150.02.85-1 INPUT SHAFT





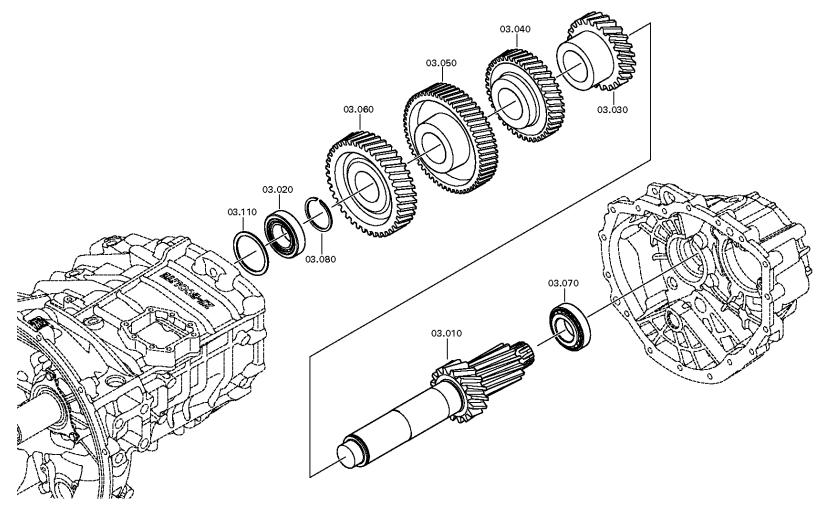
Page 1 from 1

Material number: 1346.001.019

Picture: 150.03.01-1

Material-assembly-group-no: 1346.103.002





[©] All rights reserved by ZF Friedrichshafen AG, even in the event of applications for copyright. We hold all rights of disposal, such as the right to copy and disseminate. All rights reserved. 03.10.2022 For information only, not subject to the amendment service.

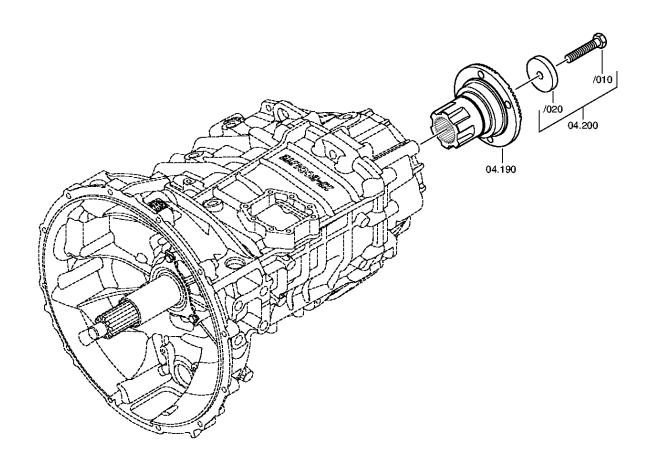
Page 1 from 3

Material number: 1346.001.019

Picture: 150.04.80-1

MAIN SHAFT



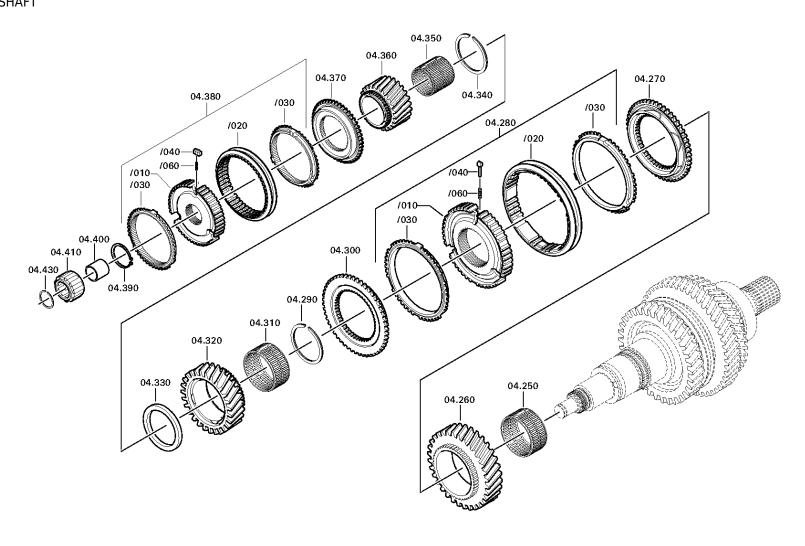


Page 2 from 3

Material number: 1346.001.019

Picture: 150.04.01-1 MAIN SHAFT





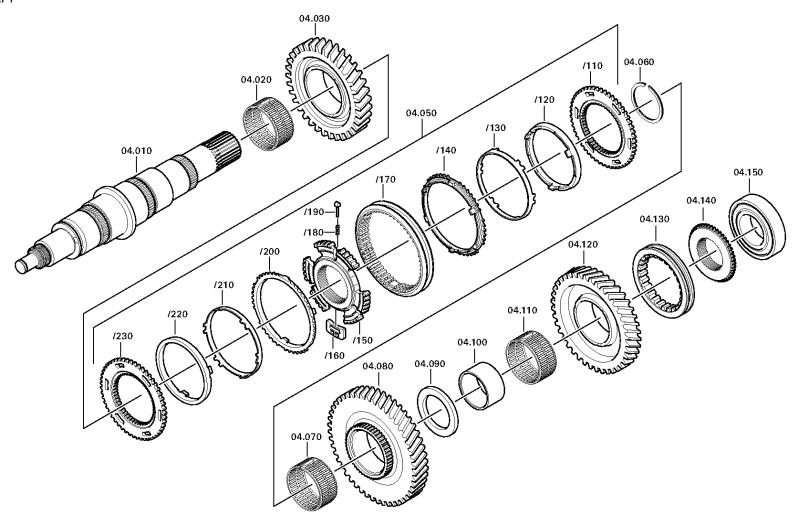
[©] All rights reserved by ZF Friedrichshafen AG, even in the event of applications for copyright. We hold all rights of disposal, such as the right to copy and disseminate. All rights reserved. 03.10.2022 For information only, not subject to the amendment service.

Page 3 from 3

Material number: 1346.001.019

Picture: 150.04.01-2 MAIN SHAFT





[©] All rights reserved by ZF Friedrichshafen AG, even in the event of applications for copyright. We hold all rights of disposal, such as the right to copy and disseminate. All rights reserved. 03.10.2022 For information only, not subject to the amendment service.

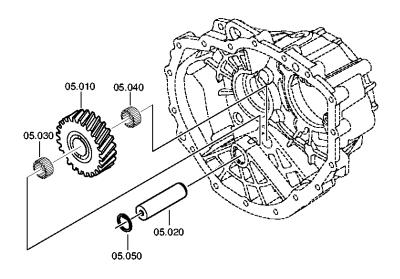
Page 1 from 1

Material number: 1346.001.019

Picture: 150.05.01-1

Material-assembly-group-no: 1346.105.003





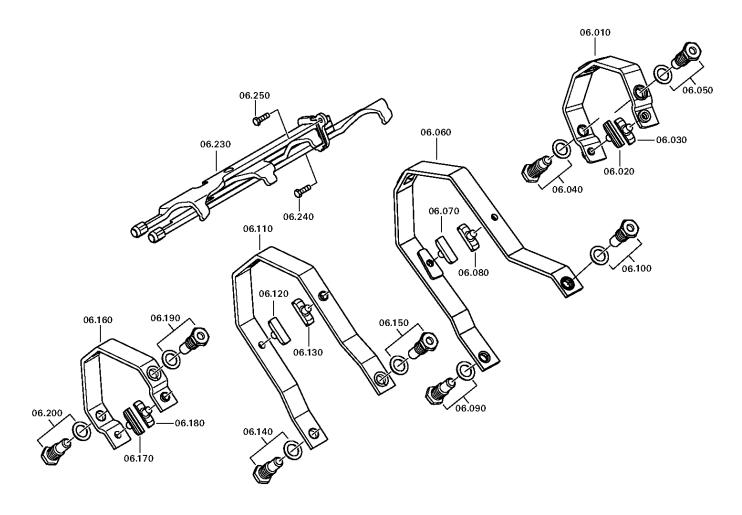
Page 1 from 1

Material number: 1346.001.019

Picture: 150.06.01-1

Material-assembly-group-no: 1346.106.002





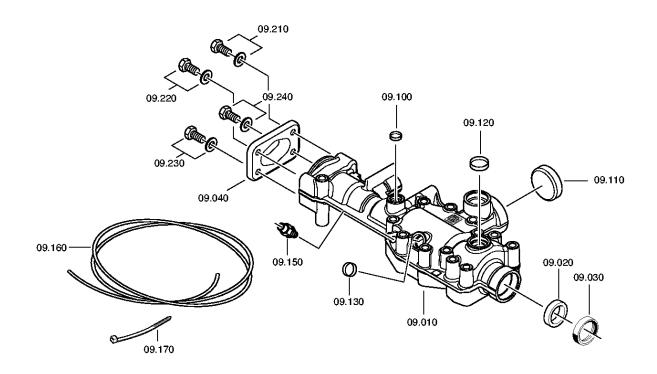
Page 1 from 1

Material number: 1346.001.019

Picture: 150.09.02-1

Material-assembly-group-no: 1346.109.011





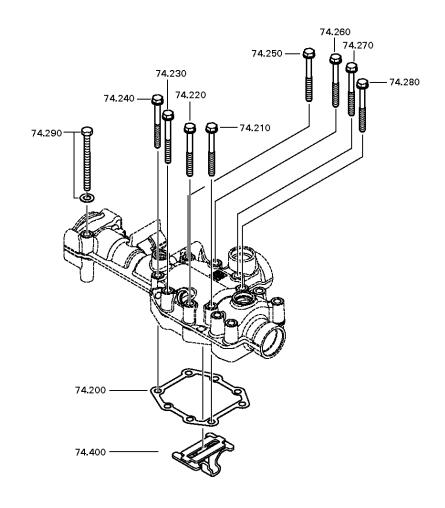
Page 1 from 1

Material number: 1346.001.019

Picture: 150.10.01-1

Material-assembly-group-no: 1346.174.800





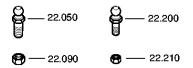
Page 1 from 1

Material number: 1346.001.019

Picture: 150.14.02-1

Material-assembly-group-no: 1346.122.803





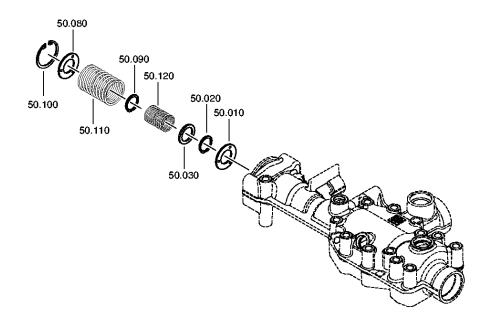
Page 1 from 1

Material number: 1346.001.019

Picture: 150.50.03-1

Material-assembly-group-no: 1346.150.019





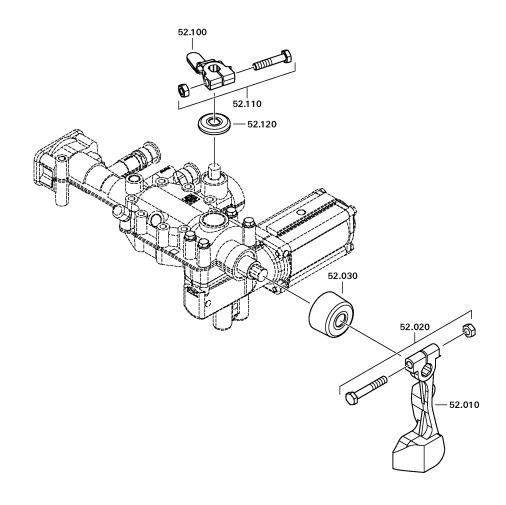
Page 1 from 1

Material number: 1346.001.019

Picture: 150.052.006-1

Material-assembly-group-no: 1346.152.004





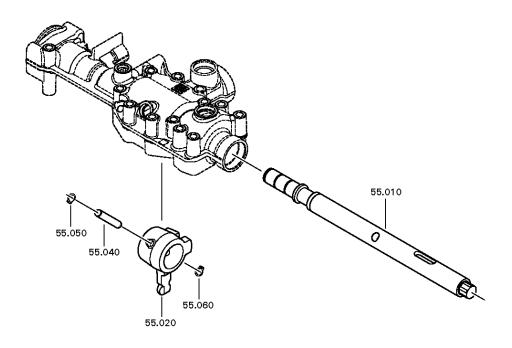
Page 1 from 1

Material number: 1346.001.019

Picture: 150.55.01-1

Material-assembly-group-no: 1346.155.008





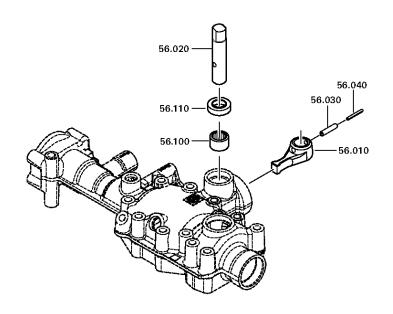
Page 1 from 1

Material number: 1346.001.019

Picture: 150.56.01-1

Material-assembly-group-no: 1346.156.001



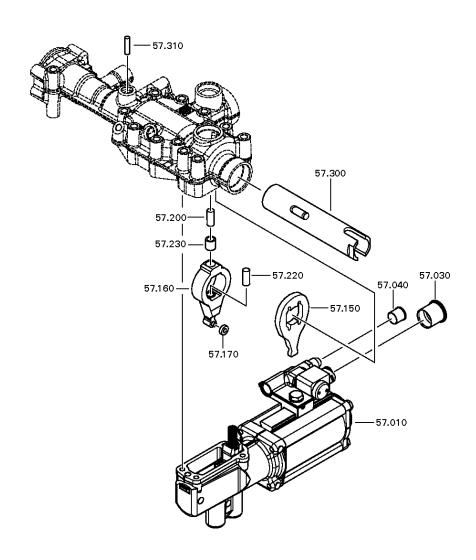


Page 1 from 2

Material number: 1346.001.019

Picture: 150.57.04-1
PNEUMATIC SERVO UNIT



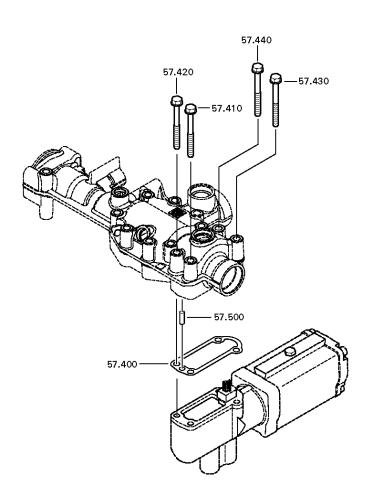


Page 2 from 2

Material number: 1346.001.019

Picture: 150.57.80-1
PNEUMATIC SERVO UNIT





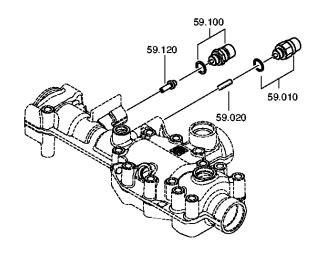
Page 1 from 1

Material number: 1346.001.019

Picture: 150.59.05-1

Material-assembly-group-no: 1346.159.023





Page 1 from 1

Material number: 1346.001.019

Picture: 150.93.42-1

Material-assembly-group-no: 6060.168.009



