

Spare Parts Catalog 12 TX 2210 TD

Material number: 1372.001.045

Current date: 28.09.2021

ZF Friedrichshafen AG Hauptverwaltung 80038 Friedrichshafen Deutschland

Telefon: +49 7541 77-0

zuständiges Werk: www.zf.com Friedrichshafen

Notes relating to the spare parts catalog

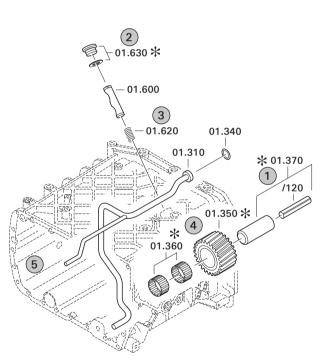


Setup of the spare parts catalog

- Cover sheet
- Tecnical Cover (only in SDM print)
- Overview of figures
- Figure
- Associated parts list
- Next figure
- Associated parts list

- ..

Figure and parts list



Overview of figures

Bildtafel Figure			Technische Info Technical info	Description (Benennung)	Menge Quantity	Einheit Unit
068.08.17	08.17 1316.170.001 AUSLEGER		WL	SHIFT TURRET	1	Stk
068.08.06	068.08.06 1316.170.031 DECKEL		WL*H-H *VM	COVER	1	Stk
0680814	1316.170.808	DECKEL	WL*AUSL+GEH*H-H*HF160N	COVER	1	Stk
08	1316.170.441	ANSCHLUSSTEILE	WL*NG-VORB*RG-SCHL*168N *BAJONETT	CONNECTING PARTS	1	Stk

The "gap" indicates that there is no separate graphics panel (poster) for this assembly The parts of this assembly are shown with the same mid-section number on the figure

1 Positions and subpositions

Pos.	Sachnummer Product number	Benennung (Description)		Description (Benennung)	Menge Quantity	Einheit Unit
0370	1315.201.054	RUECKLAUFBOLZEN	KPL.16S151*SG*L= 79	REV.IDLER SHAFT	1	Stk
/0120	0631.329.293	SPANNSTIFT		SLOT. PIN	1	Stk

Positions marked with "/" are the individual items of a completion For example: Position 0370 contains a centering pin with the position /0120

2 Combinations with standardized parts

		Sachnummer Product number	Benennung (Description)		Description (Benennung)	Menge Quantity	Einheit Unit
(0630		VERSCHL.SCHR.		SCREW PLUG	1	Stk
		0636.302.067	VERSCHL.SCHR.		SCREW PLUG	1	Stk
		0634.801.249	DICHTRING	A 26 X 31	SEALING RING	1	Stk

The parts list shows the components included in the combination of standardized parts

3 Depiction of position/item number on the figure and in the parts list

01.620 - on the figure 01 relates to the assembly in which the position is included. Due to program-related reasons, it is shown on the figure.

0620 - in the parts list

Pos.	Sachnummer Benennung (Description)		Technische Info Technical info	Description (Benennung)	Menge Quantity	Einheit Unit
0620	0732.040.736	DRUCKFEDER		COMPRESSION SPRING	1	Stk

(4) *-Positions

Positions marked with an * are optional i.e. inclusion in the parts list is not mandatory. The following note is shown on the figure

je nach Stücklistenausführung depending on spec. number suivant la nomenclature secondo la distina base

(5) Parts, dotted display

Parts with dotted display on the figure are only used for orientation of other parts

Technical Cover

Page 1 from 3



Pos.	Information	Amendment number
001	Use case	
002	Customer DAF TRUCKS N.V.	
003	City EINDHOVEN	
004	DUNS 41-579-9402	
005	Classification use case	
006	APPROVAL NOTE 1 ERSTEINBAU*UEBERPRUEFUNG ERFORDERLICH	
008	Product description	
009	PRODUCT FAMILY TRAXON	
010	CO2-FAMILY 001.01	
011	CO2-CERTIFICATE 00G 0076	
012	E1 CERTIFICATE XXX	
013	COMPANY NAME ON TYPE PLATE ZF-CUSTOMER	
014	TRANSMISSION ATTACHMENT FLANGE-MOUNTED	
015	LENGTH OF GEARBOX 878 mm	
016	DESIGN, SEPARATING CLUTCH AUTOMATED DOG CLUTCH SHIFT	
017	COLOR WITHOUT GROOVE	
018	PAINTING, ZF STANDARD WITHOUT	
019	CHECK INFO HG GESCHALTET NACH FUNKTIONSL.	
020	CLEANNESS SPECIFICATION ZFN 5015	
021	DESIGN GEARING AT AN ANGLE	
022	TRANSMISSION VARIANT WITHOUT INTARDER	
023	ATTACHED AGRREGATES 1 WITHOUT GROOVE	
024	CODING OUTER CONSERVATION KA1+2	
025	OIL CAPACITY, GEARBOX 12.5 dm3	
026	OIL GRADE PERMISSIBLE ACC. TO TE-ML02	
027	ATTACHM.VAR,EMERG.STRG PUMP WITHOUT GROOVE	
028	DESIGN EMERGENCY STEERING PUMP WITHOUT	
029	POSITION STEERING PUMP WITHOUT	
030	ATTACHMENT VARIANT PTO WITHOUT	
031	DESIGN PTO WITHOUT	
032	POSITION PTO WITHOUT	
033	TYPE OF SHIFT CONTROL PTO WITHOUT	
034	POSITION SWITCH PTO WITHOUT	

[©] All rights reserved by ZF Friedrichshafen AG, even in the event of applications for copyright. We hold all rights of disposal, such as the right to copy and disseminate. All rights reserved. 28.09.2021 For information only, not subject to the amendment service.

Technical Cover

Page 2 from 3



Pos.	Information	Amendment number
035	NUMBER OF OUTPUT LOCATION PTO 0	
036	VALVE BLOCK, HEAT EXCHANGER WITHOUT	
037	HEAT EXCHANGER GEARBOX WITHOUT	
038	HEAT EXCHANGER INTARDER WITHOUT	
039	ATTACHM.POS.HEAT EXCHANGER WITHOUT GROOVE	
040	OIL FILL VARIANT EX WORKS	
041	NUMBER OF GEARS 12	
042	RATIO, BOTTOM GEAR 16.688	
043	RATIO, TOP GEAR 1	
044	RATIO, 1ST GEAR 16.688	
045	RATIO, 2ND GEAR 12.924	
046	RATIO, 3RD GEAR 9.926	
047	RATIO, 4TH GEAR 7.688	
048	RATIO, 5TH GEAR 5.895	
049	RATIO, 6TH GEAR 4.565	
050	RATIO, 7TH GEAR 3.655	
051	RATIO, 8TH GEAR 2.831	
052	RATIO, 9TH GEAR 2.174	
053	RATIO, 10TH GEAR 1.684	
054	RATIO, 11TH GEAR 1.291	
055	RATIO, 12TH GEAR 1	
056	RATIO REVERSE GEAR SLOWLY	
057	RATIO, 1ST GEAR REVERSE 16.918	
058	RATIO, 2ND GEAR REVERSE 13.102	
059	SET OF RATIOS DD	
060	SETUP GEARBOX TYP 12.1	
061	VARIANTE SYSTEM MATRIX 12TXTD	
062	DESIGN,CONN., CLUTCH HOUSING SAE 1	
063	CENTR.DIA,HSG/ENGINE CONNECT. 511.175 mm	
064	NUMBER OF BORES, ENGINE CONN. 14	
065	BORE DIA, ENGINE CONNECTION 11 mm	
066	MEASURE BELL HOUSING SCREWING 50 mm	
067	LENGTH, HOUSING1+BEARING BRACKET 573.25 mm	

[©] All rights reserved by ZF Friedrichshafen AG, even in the event of applications for copyright. We hold all rights of disposal, such as the right to copy and disseminate. All rights reserved. 28.09.2021 For information only, not subject to the amendment service.

Technical Cover

Page 3 from 3



Pos.	Information	Amendment number
068	MEASURE BELL HOUSING TO OIL-CHARGE 460 mm	
069	MEASURE BELL HOUSING TO OIL DRAIN 713.9 mm	
070	DIM. HOUSING TO AX.WASH OP.FL 292.2 mm	
071	DESIGN, OUTPUT FLANGE CROSS-SERRATED	
072	REFERENCE LENGTH,OUTPUT FLANGE 109.5 mm	
073	OUTSIDE DIA., OUTPUT FLANGE 180 mm	
074	SURFACE TREATED OUTPUT FLANGE WITHOUT GROOVE	
075	NUMBER OF OUTPUT FLANGE BORES 4	
076	OUTPUT FLANGE BOLT WITHOUT	
077	DIMENSION OUTPUT FLANGE SCREW WITHOUT	
078	STANDARD	
079	CONACT EXTENDED 8	
080	CONACT EXTENDED -30	
081	PULSE SENSOR TRANSMISSION WITH	
082	PROT.CAP PULSE SENSOR GEARBOX WITHOUT	
083	PULSE RATE PULSE SENS GEARBOX 57 IMP/U	
084	TACHO PULSE SENSOR WITHOUT	
085	PROTECTING CAP SPEEDO PULSE SENSOR WITHOUT	
086	PULSE RATE, SPEEDO 8 IMP/U	
087	DESIG,CONN,SPEEDO PULSE SENSOR WITHOUT	
088	DESIGN, SPEEDO PULSE SENSOR WITHOUT GROOVE	
089	REFERENCE LENGTH INPUT SHAFT 113 mm	
090	STANDARD TYPE INPUT SHAFT SAE	
091	DIAMETER, JOURNAL, INPUT SHAFT 25 mm	
092	LENGTH, INPUT SHAFT JOURNAL 31.9 mm	
098	Alias ID	
099	DAF TRUCKS N.V. 2189380	

Assembly group overview

Page 1 from 2



Graphics	Pos.	Material number	Name	Quantit y	Amend. no.	Techn. Info.
194.F5.001-1	990	6070.106.700	SOFTWARE	1		
1	10	1370.101.003	TYPE PLATE	1		
⊥	210	1372.170.014	RATIO	1		
194.001.002- 1	301	1358.101.015	CLUTCH HOUSING	1		
194.002.001- 1	10	1372.102.005	INPUT SHAFT	1		
194.002.040- 1	30	1358.102.010	CONNECTION PLATE	1		
194.002.080- 1	40	1358.102.802	CONNECTION PLATE	1		
194.02.20-1	311	1372.302.010	INPUT SHAFT	1		
194.03.20-1	21	1372.203.006	COUNTERSHAFT	1		
194.03.01-1	30	1372.103.001	COUNTERSHAFT	1		
	31		COUNTERSHAFT	1		
	11		HELICAL GEAR	1		
	20		MAIN SHAFT	1		
	41	1358.305.206	HELICAL GEAR	1		
	51		HELICAL GEAR	1		
	70	1370.105.001	RETURN	1		
194.006.004- 1	80	1372.106.003	TRANSMISSION SHIFT SYSTEM	1		
194.07.02-1	60	1358.107.004	BRAKE	1		
	50		PUMP	1		
194.10.01-1	140	1372.110.001	OIL SUPPLY	1		
194.012.004- 1	90	1372.112.004	GEARSHIFT SYST. GV	1		
194.R0.03-1	15	1358.298.001	REPAIR KIT	1		
194.27.02-1	260	1358.127.003	CONTROL UNIT	1		
194.27.80-1	270	1358.127.800	CONTROL UNIT	1		

[©] All rights reserved by ZF Friedrichshafen AG, even in the event of applications for copyright. We hold all rights of disposal, such as the right to copy and disseminate. All rights reserved. 28.09.2021 For information only, not subject to the amendment service.

Assembly group overview Page 2 from 2



Graphics	Pos.	Material number	Name	Quantit y	Amend. no.	Techn. Info.
194.31.02-1	10	1358.131.010	HOUSING GP	1		
194.31.40-1	12	1358.131.402	OUTPUT COVER	1		
194.31.80-1	230	1372.131.801	HOUSING GP	1		
194.031.051- 1	341	0768.406.235	SCREW PLUG	1		
194.031.020- 1	800	1358.131.007	ADAPTER	1		
194.032.002- 1	10	1358.132.004	PLANETARY DRIVE	1		
194.32.81-1	120	1358.132.801	SLEEVE	1		
194.33.01-1	20	1358.133.002	SYNCHRONIZER GP	1		
194.33.30-1	61	1358.333.502	PLATE	1		
194.034.001- 1	110	1372.134.002	GEARSHIFT SYST. GP	1		
194.35.02-1	321	1358.135.006	OUTPUT	1		
194.47.80-1	400	1358.147.801	SCREW PLUG	1		
194.59.01-1	370	1358.159.001	PNEUMATIC CONNECTION	1		
194.068.003- 1	360	1372.168.002	CLUTCH RELEASE DEVICE	1		
194.071.001- 1	220	1358.171.008	CONNECTION	1		
194.72.02-1	20	1358.172.004	IMPULSRAD	1		


Page 1 from 1

Material number: 1372.001.045

Plant: 194.F5.001-1

Material-assembly-group-no: 6070.106.700





Parts list

Page 1 from 1

Material number: 1372.001.045

Plant: 194.F5.001-1

Material-assembly-group-no: 6070.106.700



	ı	20c	Material number	Customer material	Name	Quantity	ME	Amend. no.	Techn. Info.	Rep kit	Alternative material
	₹ .		6070.206.005		FLASH FILE	1					
5	₹ 2	20	6070.306.015		EEPROM	1					
ę	≓ .	30	6070.306.016		CUSTOMER BOOT LOADER	1			DAF BOOT LOADER TRAXON_DAF_1. 0.0.HEX		

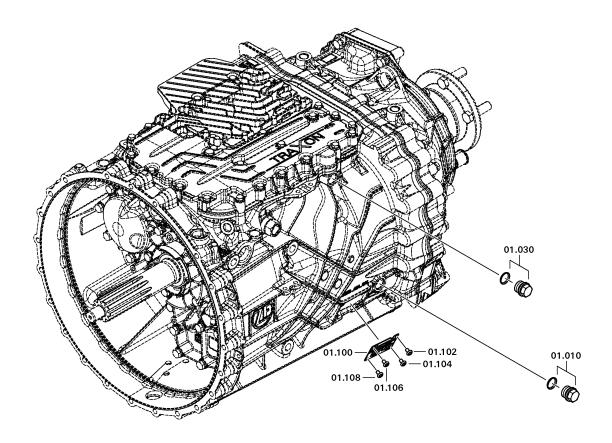
Page 1 from 3

Material number: 1372.001.045

Plant: 194.001.031-1

TYPE PLATE





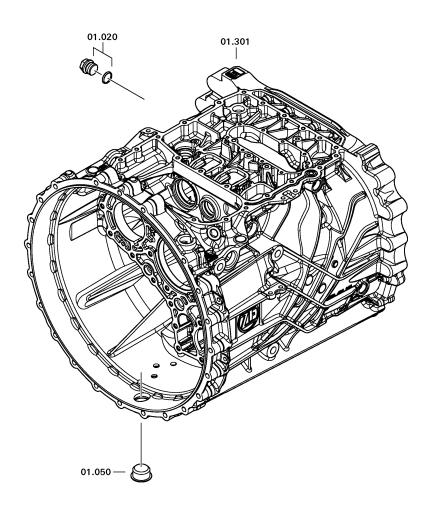
Page 2 from 3

Material number: 1372.001.045

Plant: 194.001.002-1

TYPE PLATE





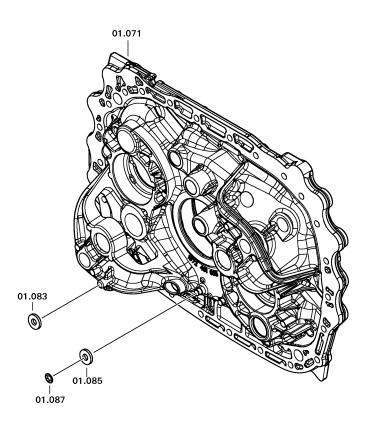
Page 3 from 3

Material number: 1372.001.045

Plant: 194.001.050-1

TYPE PLATE



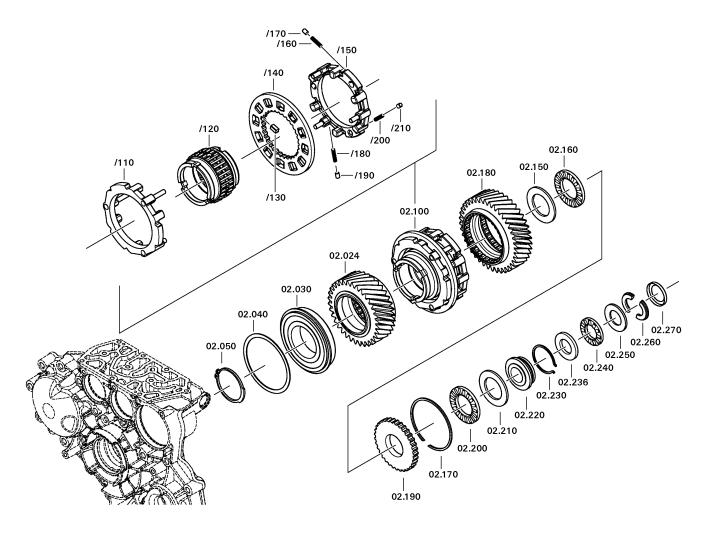


Page 1 from 4

Material number: 1372.001.045

Plant: 194.002.001-1 INPUT SHAFT





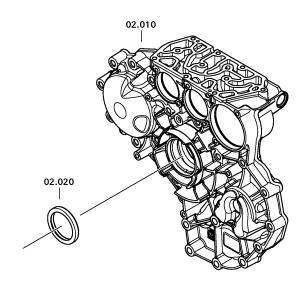
Page 2 from 4

Material number: 1372.001.045

Plant: 194.002.040-1

INPUT SHAFT

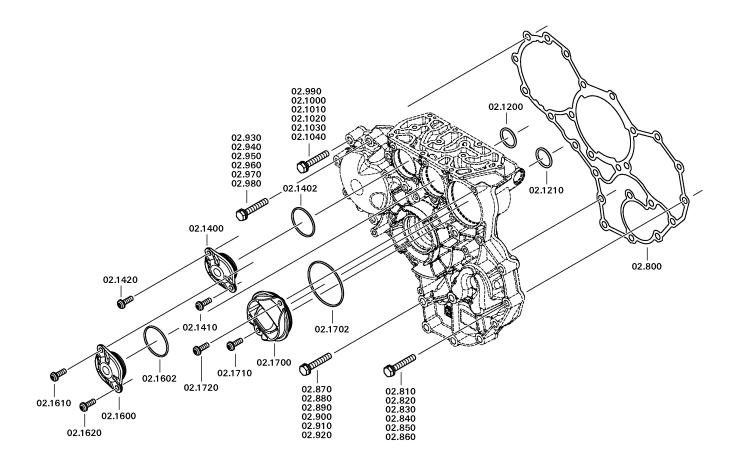




Page 3 from 4

Material number: 1372.001.045

Plant: 194.002.080-1 INPUT SHAFT 12 TX 2210 TD / INPUT SHAFT

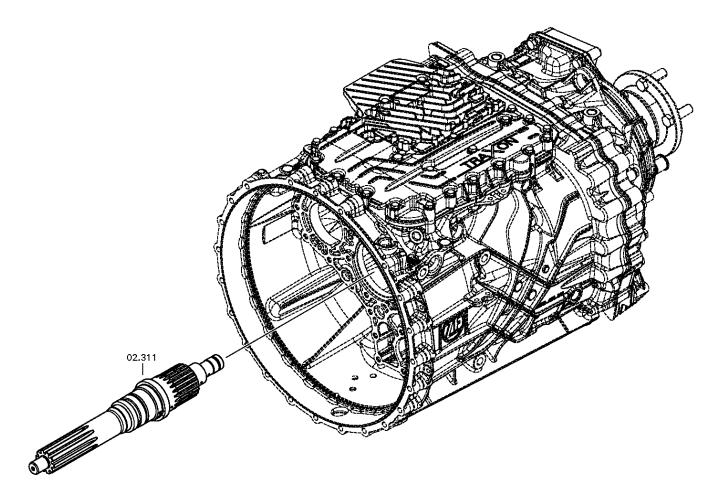


Page 4 from 4

Material number: 1372.001.045

Plant: 194.02.20-1 INPUT SHAFT



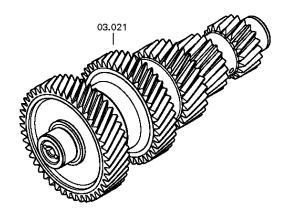


Page 1 from 3

Material number: 1372.001.045

Plant: 194.03.20-1 COUNTERSHAFT



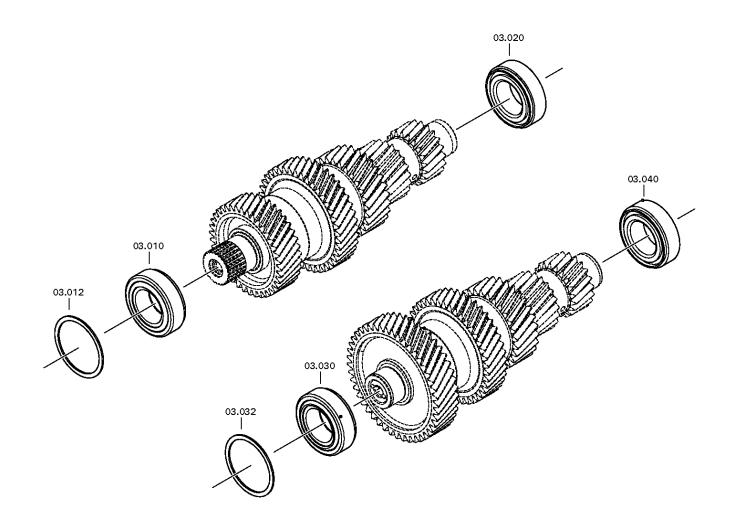


Page 2 from 3

Material number: 1372.001.045

Plant: 194.03.01-1 COUNTERSHAFT



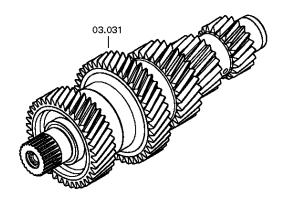


Page 3 from 3

Material number: 1372.001.045

Plant: 194.03.40-1 COUNTERSHAFT



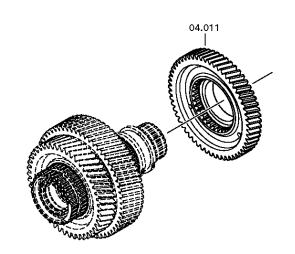


Page 1 from 2

Material number: 1372.001.045

Plant: 194.04.20-1 HELICAL GEAR



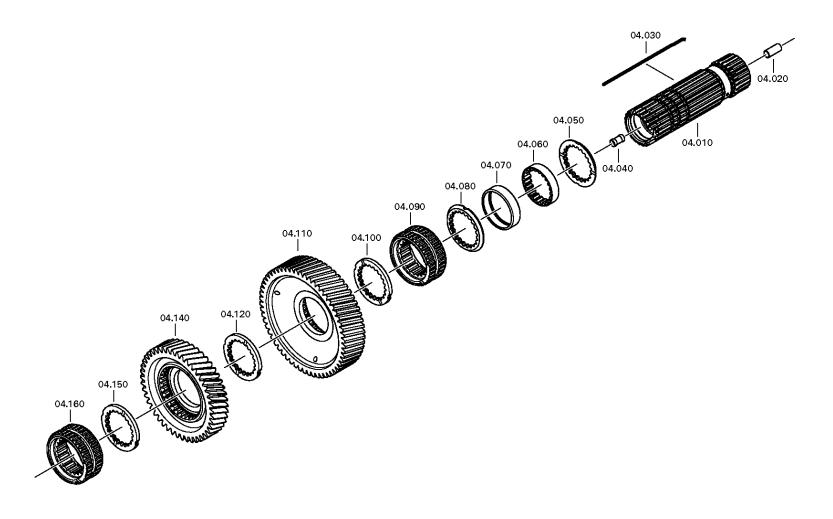


Page 2 from 2

Material number: 1372.001.045

Plant: 194.04.02-1 HELICAL GEAR





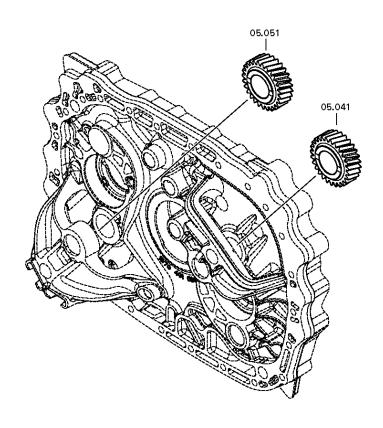
[©] All rights reserved by ZF Friedrichshafen AG, even in the event of applications for copyright. We hold all rights of disposal, such as the right to copy and disseminate. All rights reserved. 28.09.2021 For information only, not subject to the amendment service. 28

Page 1 from 2

Material number: 1372.001.045

Plant: 194.05.20-1 HELICAL GEAR



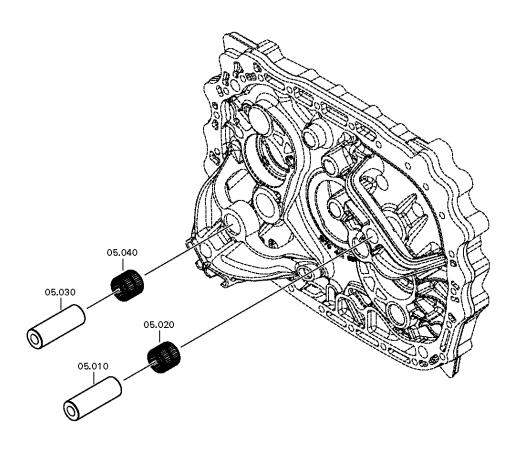


Page 2 from 2

Material number: 1372.001.045

Plant: 194.05.01-1 HELICAL GEAR





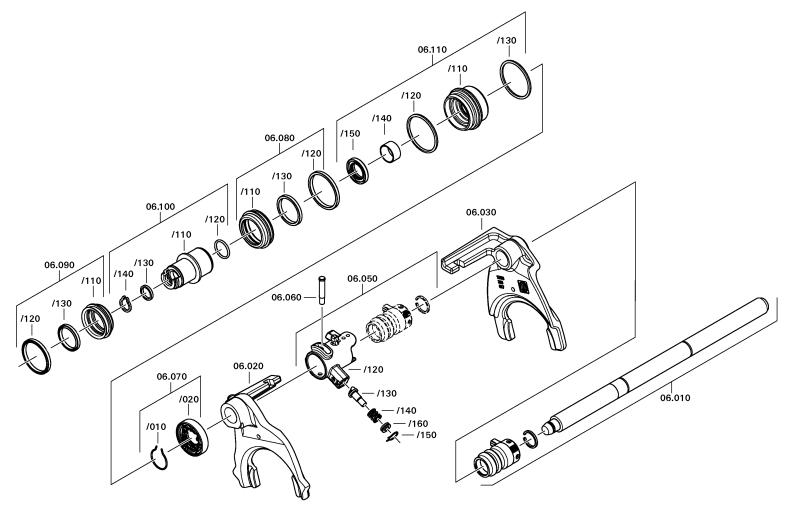
Page 1 from 1

Material number: 1372.001.045

Plant: 194.006.004-1

Material-assembly-group-no: 1372.106.003

12 TX 2210 TD /
TRANSMISSION SHIFT SYSTEM



[©] All rights reserved by ZF Friedrichshafen AG, even in the event of applications for copyright. We hold all rights of disposal, such as the right to copy and disseminate. All rights reserved. 28.09.2021 For information only, not subject to the amendment service. 34

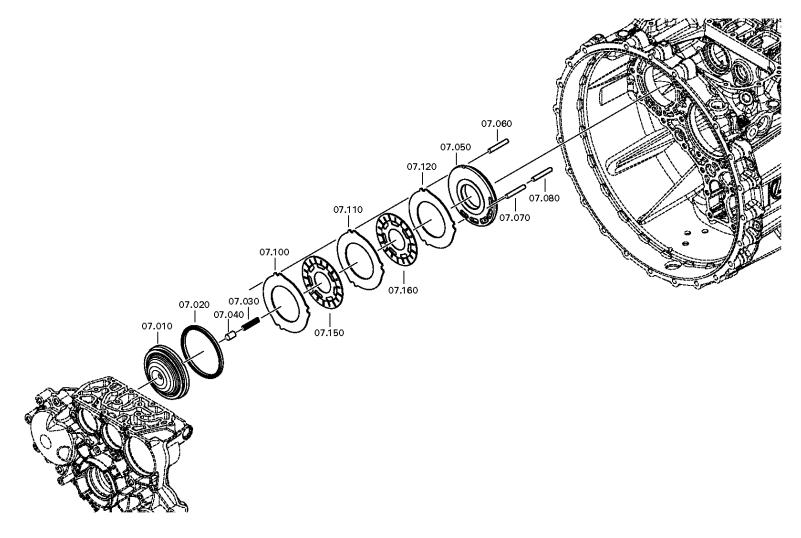
Page 1 from 1

Material number: 1372.001.045

Plant: 194.07.02-1

Material-assembly-group-no: 1358.107.004





[©] All rights reserved by ZF Friedrichshafen AG, even in the event of applications for copyright. We hold all rights of disposal, such as the right to copy and disseminate. All rights reserved. 28.09.2021 For information only, not subject to the amendment service.

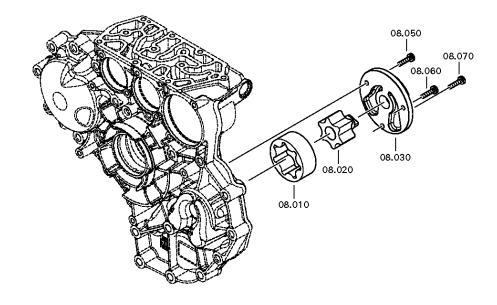
Page 1 from 1

Material number: 1372.001.045

Plant: 194.08.01-1

Material-assembly-group-no: 1358.108.002





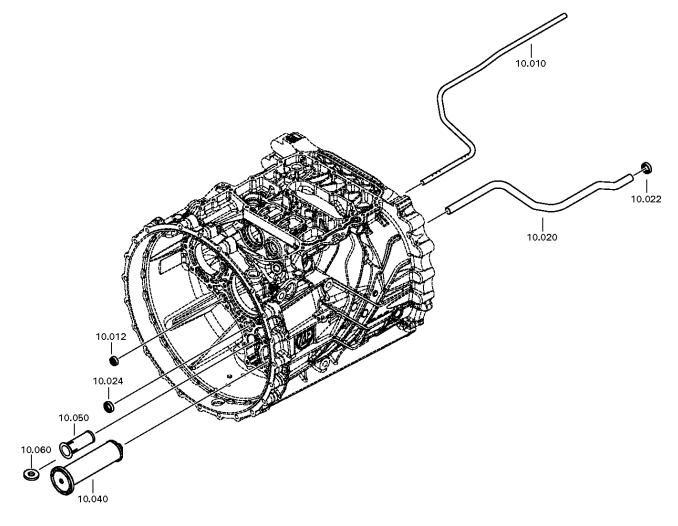
Page 1 from 1

Material number: 1372.001.045

Plant: 194.10.01-1

Material-assembly-group-no: 1372.110.001





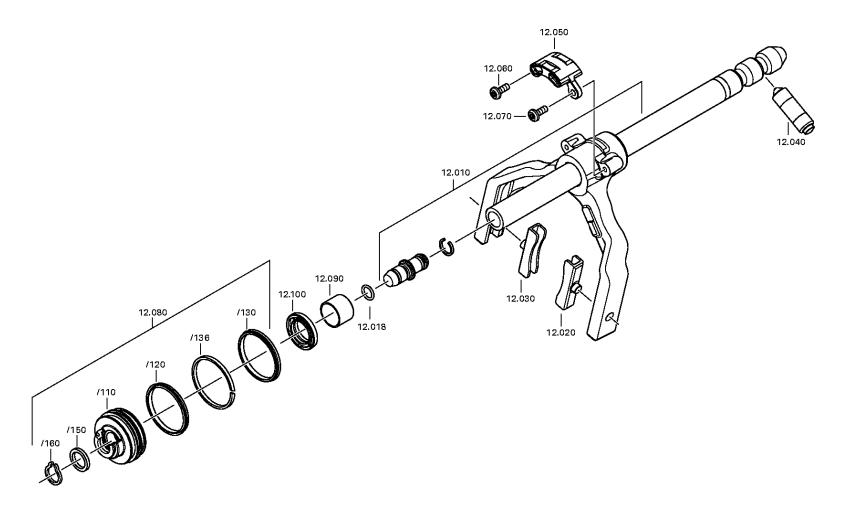
Page 1 from 1

Material number: 1372.001.045

Plant: 194.012.004-1

Material-assembly-group-no: 1372.112.004



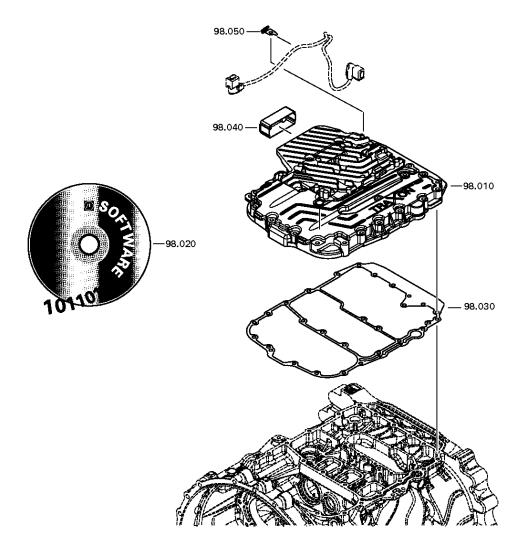


Page 1 from 4

Material number: 1372.001.045

Plant: 194.R0.03-1



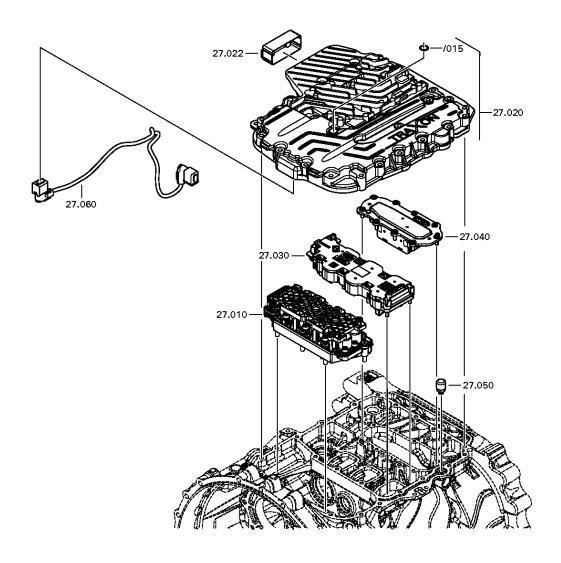


Page 2 from 4

Material number: 1372.001.045

Plant: 194.27.02-1



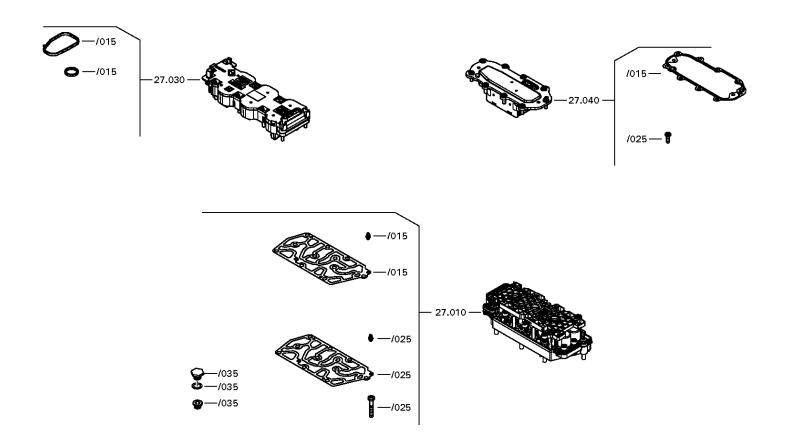


Page 3 from 4

Material number: 1372.001.045

Plant: 194.27.02-2



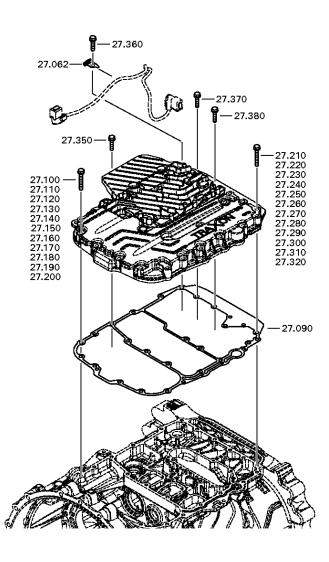


Page 4 from 4

Material number: 1372.001.045

Plant: 194.27.80-1



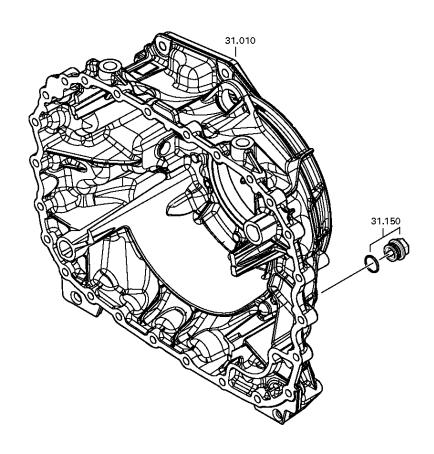


Page 1 from 5

Material number: 1372.001.045

Plant: 194.31.02-1 HOUSING GP

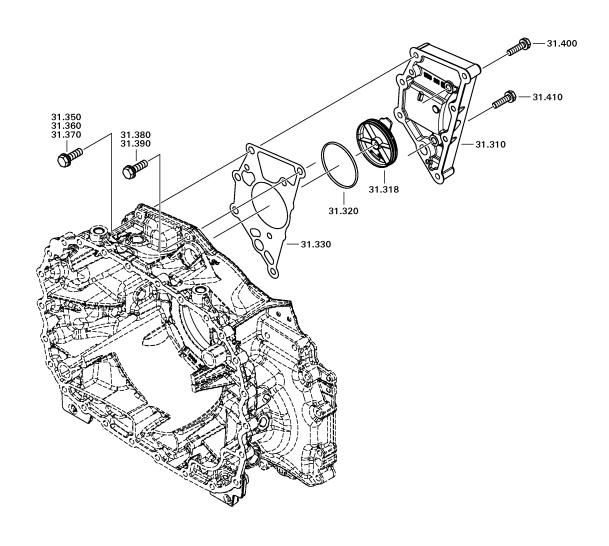




Page 2 from 5

Material number: 1372.001.045

Plant: 194.031.020-1 HOUSING GP 12 TX 2210 TD / HOUSING GP



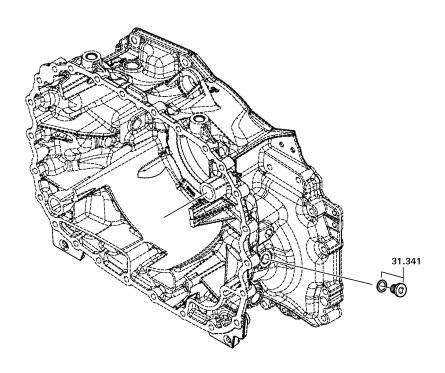
Page 3 from 5

Material number: 1372.001.045

Plant: 194.031.051-1

HOUSING GP



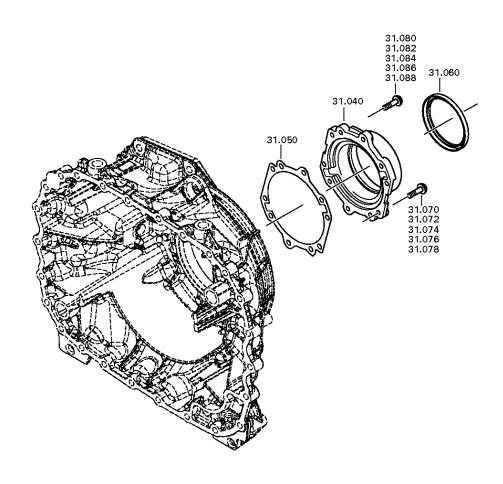


Page 4 from 5

Material number: 1372.001.045

Plant: 194.31.40-1 HOUSING GP



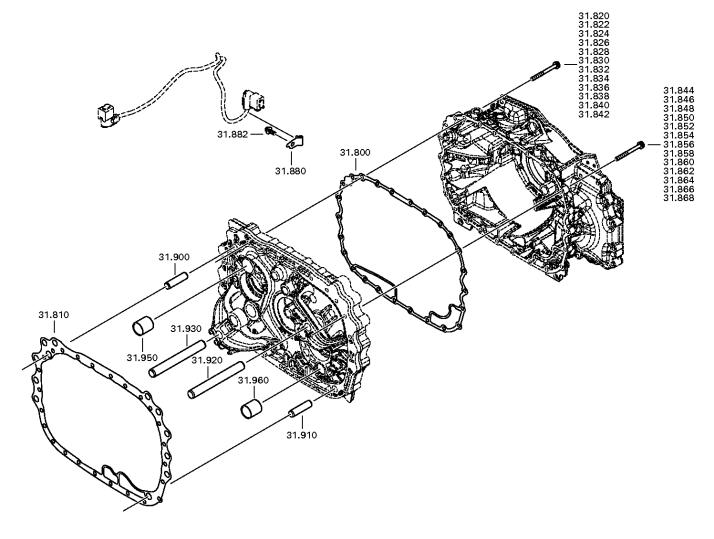


Page 5 from 5

Material number: 1372.001.045

Plant: 194.31.80-1 HOUSING GP



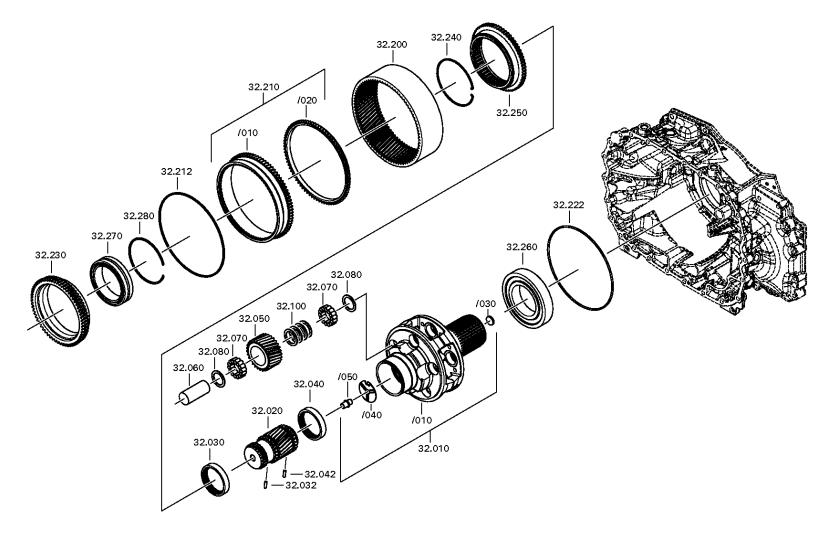


Page 1 from 2

Material number: 1372.001.045

Plant: 194.032.002-1 PLANETARY DRIVE





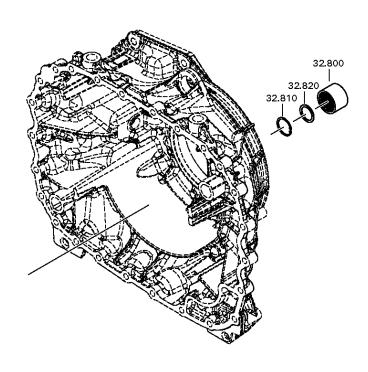
[©] All rights reserved by ZF Friedrichshafen AG, even in the event of applications for copyright. We hold all rights of disposal, such as the right to copy and disseminate. All rights reserved. 28.09.2021 For information only, not subject to the amendment service. 58

Page 2 from 2

Material number: 1372.001.045

Plant: 194.32.81-1 PLANETARY DRIVE



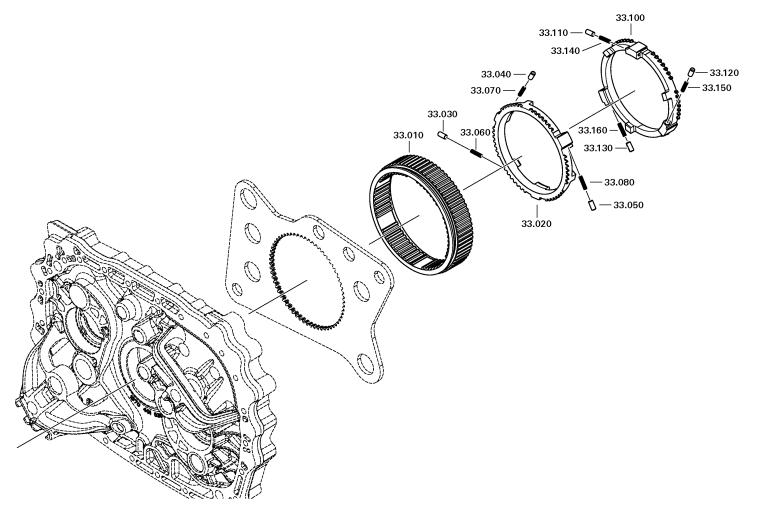


Page 1 from 2

Material number: 1372.001.045

Plant: 194.33.01-1 SYNCHRONIZER GP



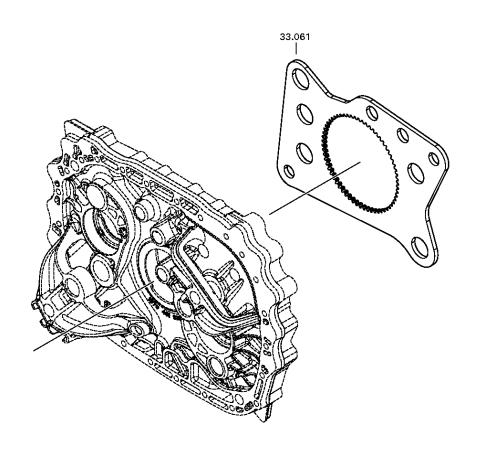


Page 2 from 2

Material number: 1372.001.045

Plant: 194.33.30-1 SYNCHRONIZER GP





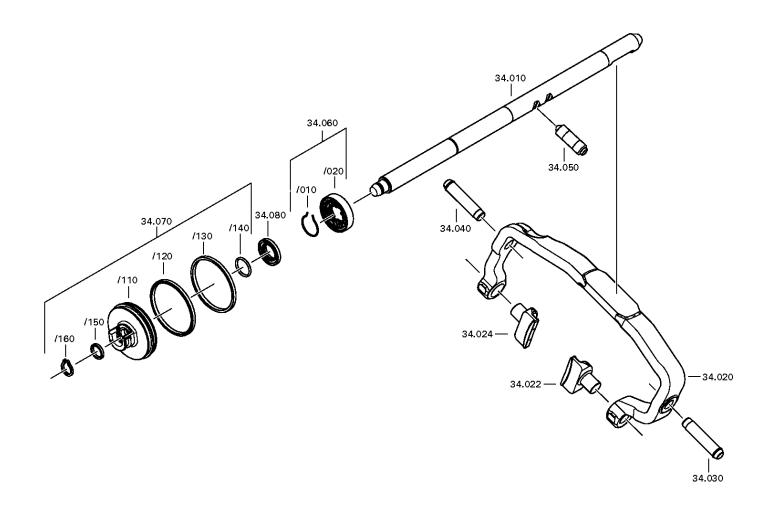
Page 1 from 1

Material number: 1372.001.045

Plant: 194.034.001-1

Material-assembly-group-no: 1372.134.002





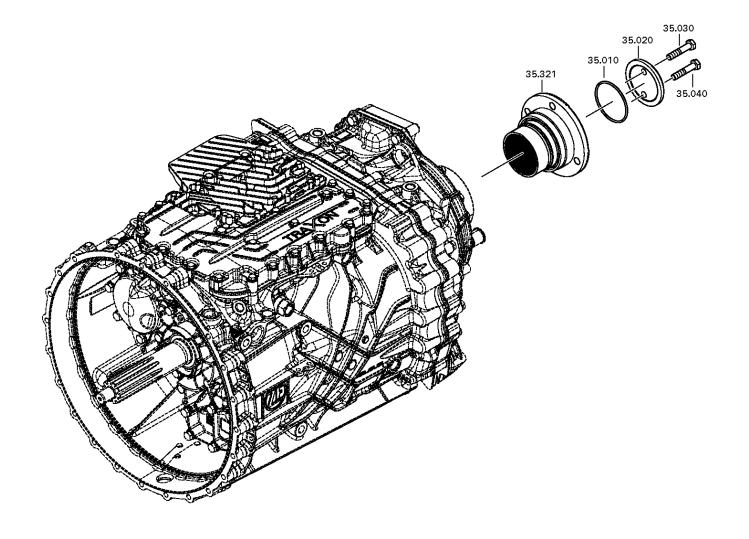
Page 1 from 1

Material number: 1372.001.045

Plant: 194.35.02-1

Material-assembly-group-no: 1358.135.006





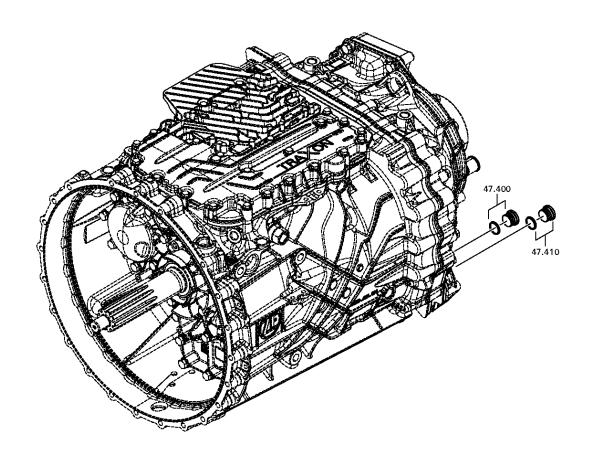
Page 1 from 1

Material number: 1372.001.045

Plant: 194.47.80-1

Material-assembly-group-no: 1358.147.801





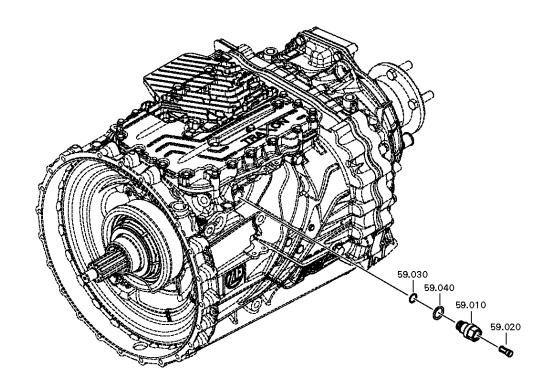
Page 1 from 1

Material number: 1372.001.045

Plant: 194.59.01-1

Material-assembly-group-no: 1358.159.001





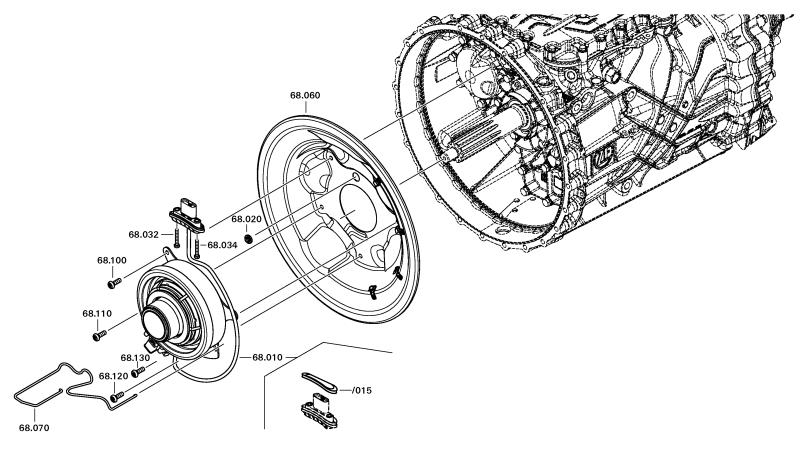
Page 1 from 1

Material number: 1372.001.045

Plant: 194.068.003-1

Material-assembly-group-no: 1372.168.002





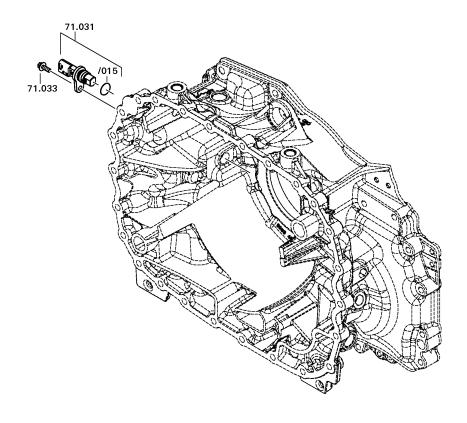
Page 1 from 1

Material number: 1372.001.045

Plant: 194.071.001-1

Material-assembly-group-no: 1358.171.008





Page 1 from 1

Material number: 1372.001.045

Plant: 194.72.02-1

Material-assembly-group-no: 1358.172.004



