

Spare Parts Catalog ECCOM 3.0

Material number: 2096.040.009

Current date: 02.03.2022

ZF Friedrichshafen AG Hauptverwaltung 80038 Friedrichshafen Deutschland

Telefon: +49 7541 77-0

Telefax: +49 7541 77-908000 zuständiges Werk:

www.zf.com Passau

Notes relating to the spare parts catalog



Setup of the spare parts catalog

- Cover sheet
- Tecnical Cover (only in SDM print)
- Overview of figures
- Figure
- Associated parts list
- Next figure
- Associated parts list

- ..

Figure and parts list



Overview of figures

Bildtafel Figure	Sachnummer Product number	Benennung (Description)	Technische Info Technical info	Description (Benennung)	Menge Quantity	Einheit Unit
068.08.17	1316.170.001	AUSLEGER	WL	SHIFT TURRET	1	Stk
068.08.06	1316.170.031	DECKEL	WL*H-H *VM	COVER	1	Stk
0680814	1316.170.808	DECKEL	WL*AUSL+GEH*H-H*HF160N	COVER	1	Stk
08	1316.170.441	ANSCHLUSSTEILE	WL*NG-VORB*RG-SCHL*168N *BAJONETT	CONNECTING PARTS	1	Stk

The "gap" indicates that there is no separate graphics panel (poster) for this assembly The parts of this assembly are shown with the same mid-section number on the figure

1 Positions and subpositions

Pos.	Sachnummer Product number	Benennung (Description)		Description (Benennung)	Menge Quantity	Einheit Unit
0370	1315.201.054	RUECKLAUFBOLZEN	KPL.16S151*SG*L= 79	REV.IDLER SHAFT	1	Stk
/0120	0631.329.293	SPANNSTIFT		SLOT. PIN	1	Stk

Positions marked with "/" are the individual items of a completion For example: Position 0370 contains a centering pin with the position /0120

2 Combinations with standardized parts

		Sachnummer Product number	Benennung (Description)		Description (Benennung)	Menge Quantity	Einheit Unit
(0630		VERSCHL.SCHR.		SCREW PLUG	1	Stk
		0636.302.067	VERSCHL.SCHR.		SCREW PLUG	1	Stk
		0634.801.249	DICHTRING	A 26 X 31	SEALING RING	1	Stk

The parts list shows the components included in the combination of standardized parts

3 Depiction of position/item number on the figure and in the parts list

01.620 - on the figure 01 relates to the assembly in which the position is included. Due to program-related reasons, it is shown on the figure.

0620 - in the parts list

Pos.	Sachnummer Product number	Benennung (Description)	Description (Benennung)	Menge Quantity	Einheit Unit
0620	0732.040.736	DRUCKFEDER	COMPRESSION SPRING	1	Stk

(4) *-Positions

Positions marked with an * are optional i.e. inclusion in the parts list is not mandatory. The following note is shown on the figure

je nach Stücklistenausführung depending on spec. number suivant la nomenclature secondo la distina base

(5) Parts, dotted display

Parts with dotted display on the figure are only used for orientation of other parts

Assembly group overview

Page 1 from 1

Material number: 2096.040.009



Graphics	Pos.	Material number	Name	Quantit y	Amend. no.	Techn. Info.
2096101024 00	10	2096.101.024	HOUSING	1		
2096102026 00	20	2096.102.026	INPUT	1		
2096107011 00	30	2096.107.011	HYDRAUL.CONTROL	1		
2096152002 50	40	2096.152.002	HYDRAUL.CONTROL	1		
2096159017 00	50	2096.159.017	INPUT	1		
2096160009 00	60	2096.160.009	PLANETARY DRIVE	1		
2096161012 00	70	2096.161.012	COUPLING	1		
2096171014 00	110	2096.171.014	PLANETARY DRIVE	1		
2096163006 00	90	2096.163.006	BRAKE	1		
2096162018 00	80	2096.162.018	COUPLING	1		
2096164019 00	100	2096.164.019	COUPLING	1		
2096174020 00	120		OUTPUT	1		
	KIT		PLANET CARRIER	1		
	KIT		PLANET CARRIER	1		
	KIT		PLANET CARRIER	1		
	KIT		SPLINED TUBE	1		
	KIT		CYLINDER	1		
	KIT	2096.298.062	RING GEAR	1		

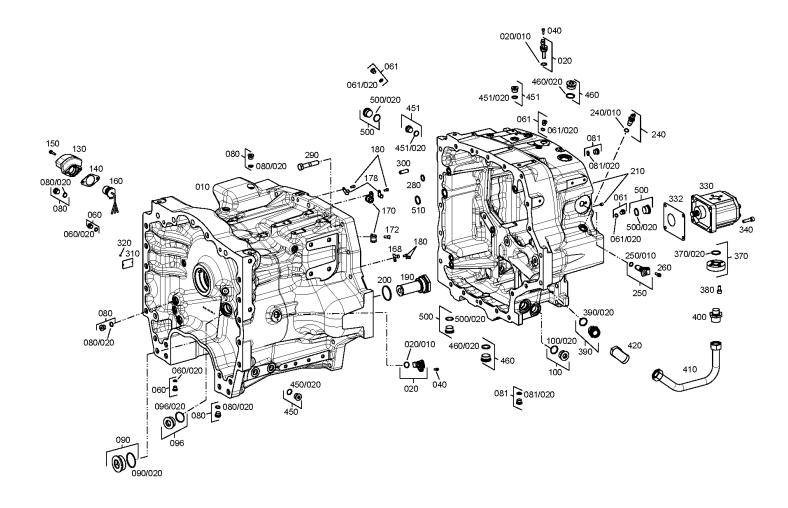
Page 1 from 1

Material number: 2096.040.009

Plant: 209610102400

Material-assembly-group-no: 2096.101.024





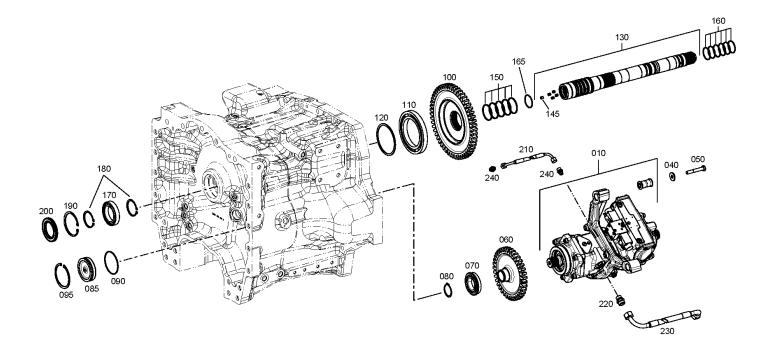
Page 1 from 2

Material number: 2096.040.009

Plant: 209610202600

Material-assembly-group-no: 2096.102.026





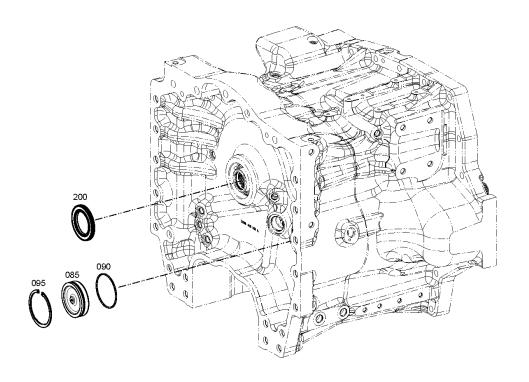
Page 2 from 2

Material number: 2096.040.009

Plant: 209610202680

Material-assembly-group-no: 2096.102.026





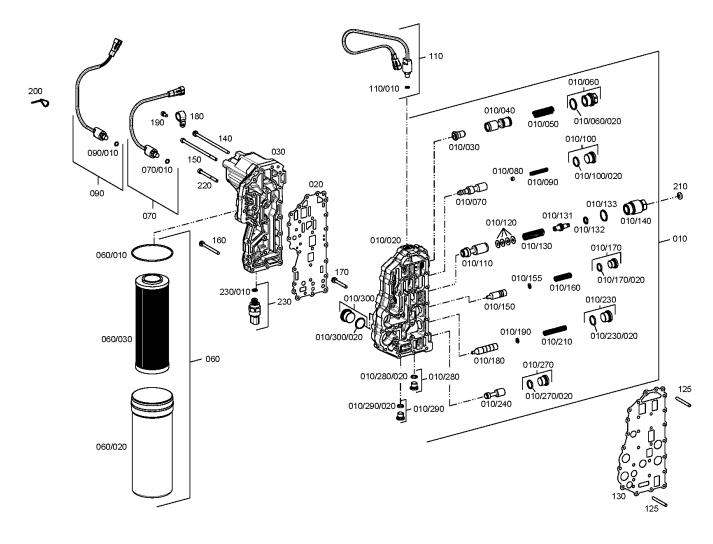
Page 1 from 2

Material number: 2096.040.009

Plant: 209610701100

Material-assembly-group-no: 2096.107.011





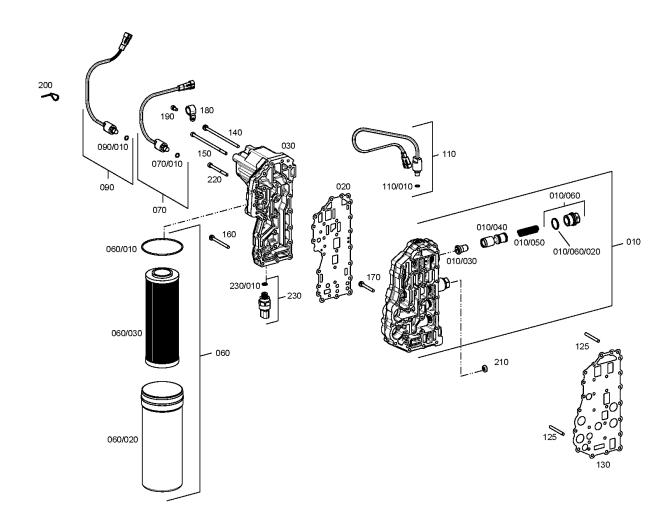
Page 2 from 2

Material number: 2096.040.009

Plant: 209610701180

Material-assembly-group-no: 2096.107.011





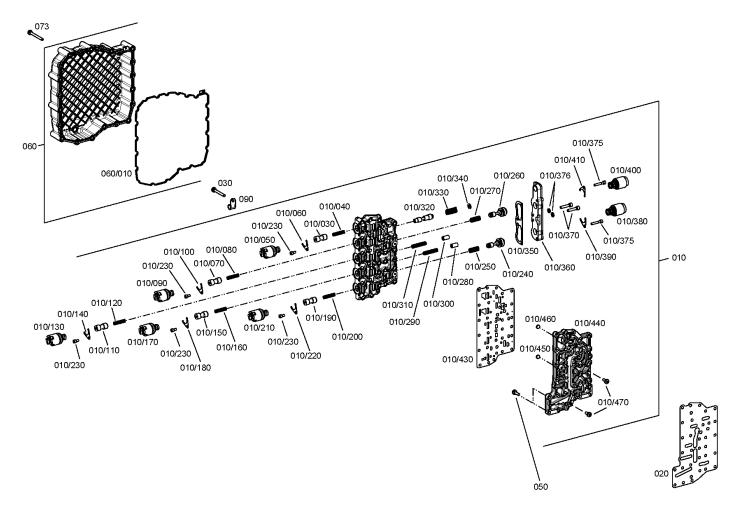
Page 1 from 2

Material number: 2096.040.009

Plant: 209615200250

Material-assembly-group-no: 2096.152.002





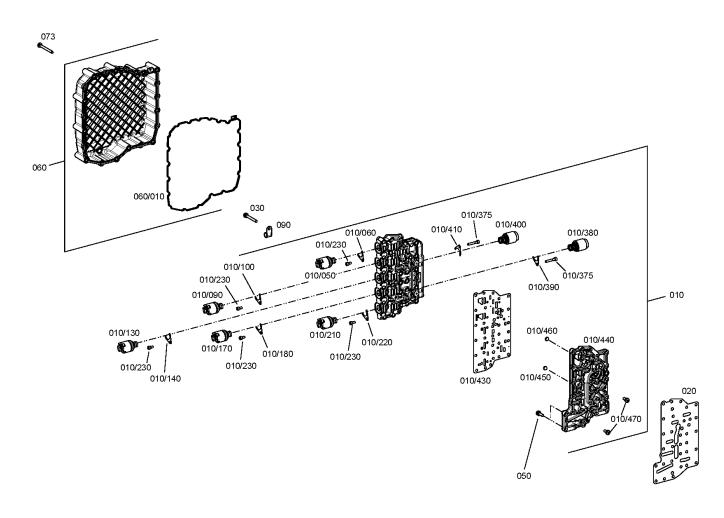
Page 2 from 2

Material number: 2096.040.009

Plant: 209615200251

Material-assembly-group-no: 2096.152.002





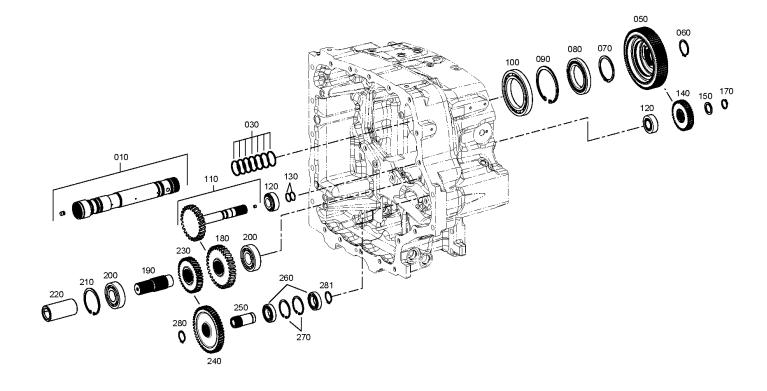
Page 1 from 1

Material number: 2096.040.009

Plant: 209615901700

Material-assembly-group-no: 2096.159.017





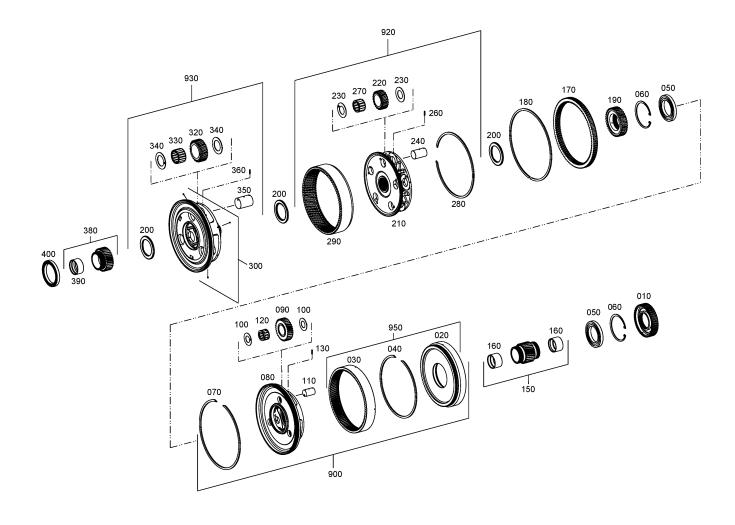
Page 1 from 1

Material number: 2096.040.009

Plant: 209616000900

Material-assembly-group-no: 2096.160.009





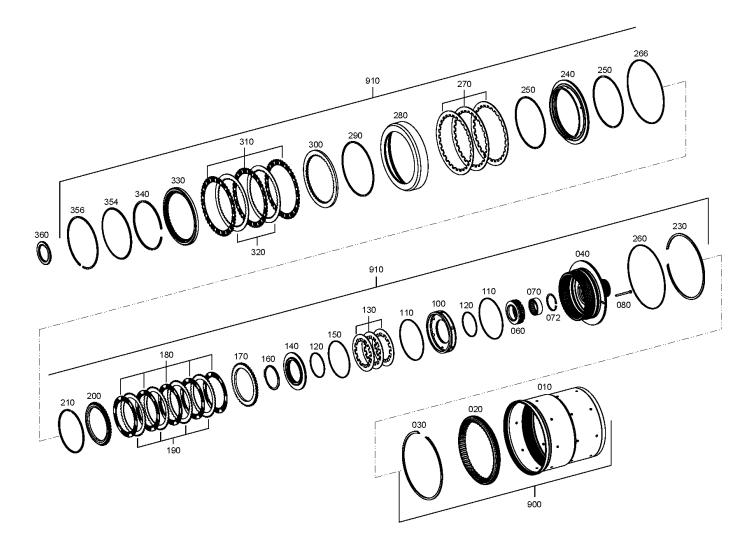
Page 1 from 1

Material number: 2096.040.009

Plant: 209616101200

COUPLING





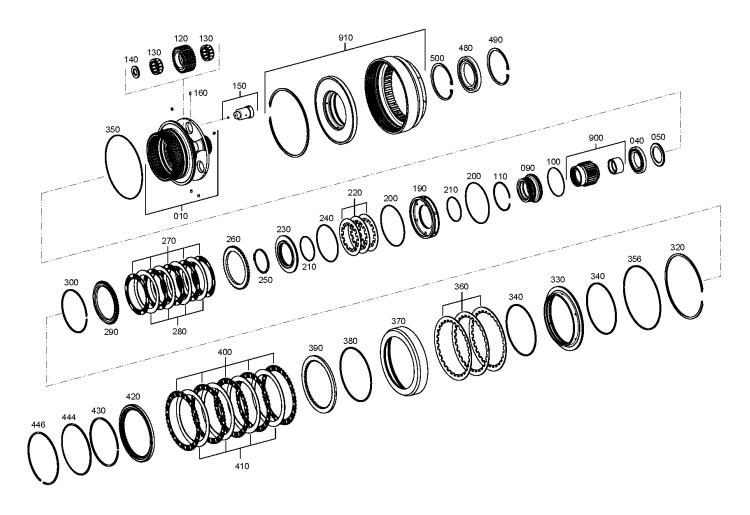
Page 1 from 1

Material number: 2096.040.009

Plant: 209617101400

Material-assembly-group-no: 2096.171.014





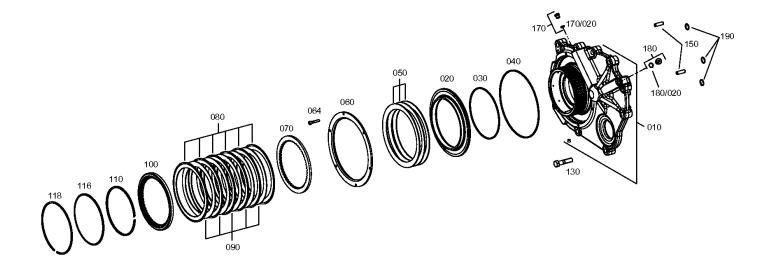
Page 1 from 1

Material number: 2096.040.009

Plant: 209616300600

Material-assembly-group-no: 2096.163.006





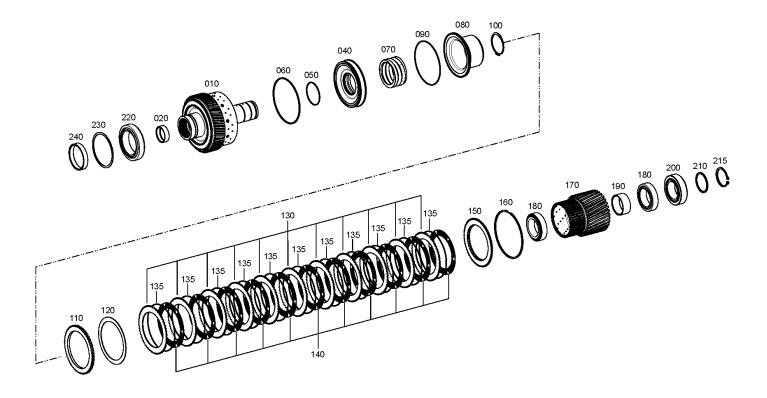
Page 1 from 1

Material number: 2096.040.009

Plant: 209616201800

Material-assembly-group-no: 2096.162.018





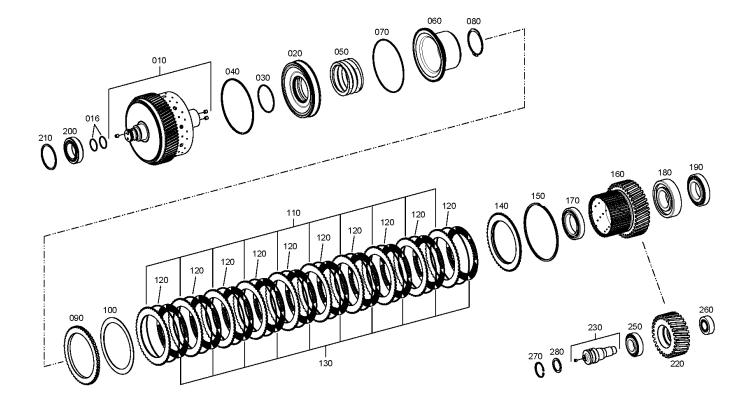
Page 1 from 1

Material number: 2096.040.009

Plant: 209616401900

Material-assembly-group-no: 2096.164.019





Page 1 from 1

Material number: 2096.040.009

Plant: 209617402000

Material-assembly-group-no: 2096.174.020



