

# Spare Parts Catalog 2 HL 100 Material number: 4143.000.177 Current date: 24.07.2023

ZF Friedrichshafen AG Hauptverwaltung 80038 Friedrichshafen Deutschland Telefon: +49 7541 77-0 Telefax: +49 7541 77-908000 zuständiges Werk: www.zf.com Passau

### Notes relating to the spare parts catalog

#### Setup of the spare parts catalog

### - Cover sheet

- Tecnical Cover (only in SDM print)

Overview of figures

- Figure

- Associated parts list

- Next figure
- Associated parts list
- ...

### Overview of figures

Bildtafel Figure	Sachnummer Product number	Benennung (Description)	Technische Info Technical info	Description (Benennung)	Menge Quantity	Einheit Unit
068.08.17	1316.170.001	AUSLEGER	WL	SHIFT TURRET	1	Stk
068.08.06	1316.170.031	DECKEL	WL*H-H *VM	COVER	1	Stk
0680814	1316.170.808	DECKEL	WL*AUSL+GEH*H-H*HF160N	COVER	1	Stk
08	1316.170.441	ANSCHLUSSTEILE	WL*NG-VORB*RG-SCHL*168N *BAJONETT	CONNECTING PARTS	1	Stk

The "gap" indicates that there is no separate graphics panel (poster) for this assembly The parts of this assembly are shown with the same mid-section number on the figure

### Figure and parts list

# 2 01.630 \* 01.600 01.310 01.310 01.310 01.350 \* 01.350 \* 01.360 01.360

#### 1 Positions and subpositions

Pos.	Sachnummer Product number	Benennung (Description)		Description (Benennung)	Menge Quantity	Einheit Unit
0370	1315.201.054	RUECKLAUFBOLZEN	KPL.16S151*SG*L= 79	REV.IDLER SHAFT	1	Stk
/0120	0631.329.293	SPANNSTIFT		SLOT. PIN	1	Stk

Positions marked with "/" are the individual items of a completion

For example: Position 0370 contains a centering pin with the position /0120

#### (2) <u>Combinations with standardized parts</u>

	Sachnummer Product number	Benennung (Description)	Technische Info Technical info	Description (Benennung)	Menge Quantity	Einheit Unit
0630		VERSCHL.SCHR.		SCREW PLUG	1	Stk
	0636.302.067	VERSCHL.SCHR.		SCREW PLUG	1	Stk
	0634.801.249	DICHTRING	A 26 X 31	SEALING RING	1	Stk

The parts list shows the components included in the combination of standardized parts

#### 3 Depiction of position/item number on the figure and in the parts list

01.620 - on the figure 01 relates to the assembly in which the position is included. Due to program-related reasons, it is shown on the figure.

#### 0620 - in the parts list

Pos	Sachnummer	Benennung	Technische Info	Description	Menge	Einheit
	Product number	(Description)	Technical info	(Benennung)	Quantity	Unit
062	0732.040.736	DRUCKFEDER		COMPRESSION SPRING	1	Stk

#### 4 <u>\*-Positions</u>

Positions marked with an \* are optional i.e. inclusion in the parts list is not mandatory. The following note is shown on the figure

*	suivant la nomenciature
	secondo la distina base

(5) Parts, dotted display

Parts with dotted display on the figure are only used for orientation of other parts



Material number: 4143.000.177



Pos.	Information	Amendment number
	PRODUCT DESCRIPTION:	
	TYPE: 2 HL 100	
	INSTALLATION: SEPARATELY	
	INSTAL.POSITION: HORIZONTIAL	
	RATIOS:	
	1.G=5,35 2.G=1,39	
	CLUTCH THRUST: 31+4 BAR	
	BRAKE:	
	AUXILIAR BRAKE AND PARKING BRAKE	
	BRAKING-OPERATION:INTERLOCKED SEP.CLUTCHES	
	BRAKE TORQUE:SEE BRAKE CALCULATION	
	SHIFT SECURING DEVICE: HYDR.	
	ADJUSTING: 730-850 UPM	
	LEAKAGE OIL RETURN PIPE:PRESSURE MAX. 0,8 BAR	
	WASTE OIL QUANTITY: MAX. 1L/MIN.	
	DRAWINGS:	
	SECT.DRAWING: 4143 000 151()	
	INST.DRAWING: 4143 600 032(0)	
	ASS. INSTR.:	
	SETTING SPECIF.: 4143 700 036(4)	
	SPEZIFICATION: 4143 700 044(4)	
	CONNECTOR: 6029 301 062()	
	WIRING DIAGRAM:	
	HYDR.SCHEMA: 4143 700 031()	
	TEST SPECIFICATION: 4143 760 006( )	
	OIL CAPACITY:	
	OIL FILLING: NO	
	OIL SPECIF.LIST OF LUBRIC. TE ML 07 / 2 HL 100	
	SHIFT SECURING DEVICE:	
	WEIGHT TOTAL: 137KG	
	COLOUR: 5 BLACK RAL 9005	

Assembly group overview Page 1 from 2

Material number: 4143.000.177



Picture	Pos.	Material number	Name	Quantit y	Amend. no.	Techn. Info.
4143125048 00	490	4143.125.048	INPUT HOUSING	1		
4143102002 00	30	4143.102.002	INPUT	1		
4143102406 00	40	4143.102.406	INPUT	1		
	10	4143.101.009	HOUSING	1		
4143101410 50	20	4143.101.410	HOUSING	1		
4143121002 21	410	4143.121.005	OIL PIPE	1		
4143152002 00	830	4143.152.002	COUPLING	1		
4143152003 02	840	4143.152.404	COUPLING	1		
4143151006 00	810	4143.151.006	MULTIDISK BRAKE	1		
4143151405 00	820	4143.151.405	MULTIDISK BRAKE	1		
4143115001 00	290	4143.115.003	PLANETARY DRIVE	1		
4143134001 20	574	4143.134.002	DISCONNECTION	1		
4143135002 00	590	4143.135.002	SPUR GEAR DRIVE	1		
4143135405 00	600	4143.135.405	SPUR GEAR DRIVE	1		
4143142024 20	710	4143.142.024	GEAR SHIFT SENSOR	1		
4143142016 20	715	4143.142.408	GEAR SHIFT SENSOR	1		
4143142406 20	720	4143.142.406	GEAR SHIFT SENSOR	1		

### Assembly group overview Page 2 from 2

Material number: 4143.000.177

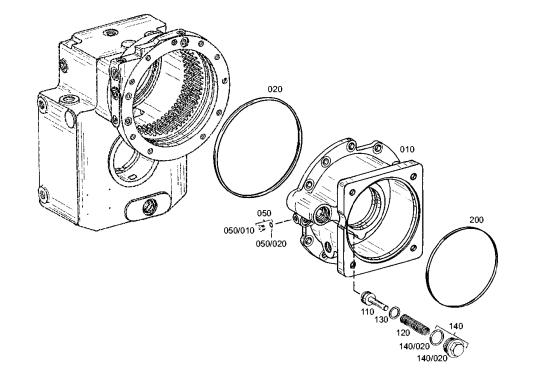


Picture	Pos.	Material number	Name	Quantit y	Amend. no.	Techn. Info.
4143103005 00	50	4143.103.005	OUTPUT	1		
4143103401 00	60	4143.103.401	OUTPUT	1		

Page 1 from 1

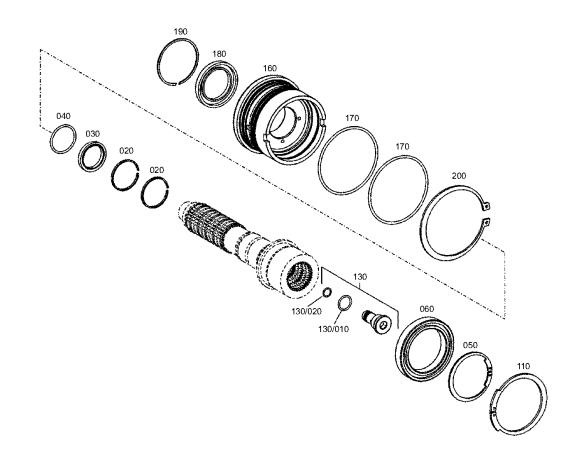
Material number: 4143.000.177 Picture: 414312504800 Material-assembly-group-no: 4143.125.048





Material number: 4143.000.177 Picture: 414310200200 Material-assembly-group-no: 4143.102.002

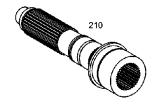




Page 1 from 1

Material number: 4143.000.177 Picture: 414310240600 Material-assembly-group-no: 4143.102.406

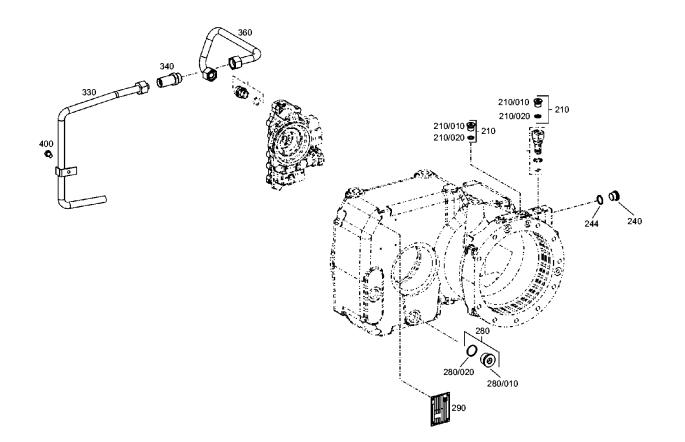




Page 1 from 1

Material number: 4143.000.177 Picture: 414310141050 Material-assembly-group-no: 4143.101.410

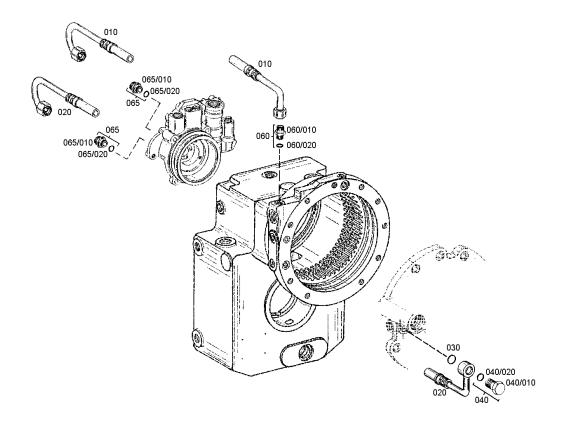




Page 1 from 1

Material number: 4143.000.177 Picture: 414312100221 Material-assembly-group-no: 4143.121.005





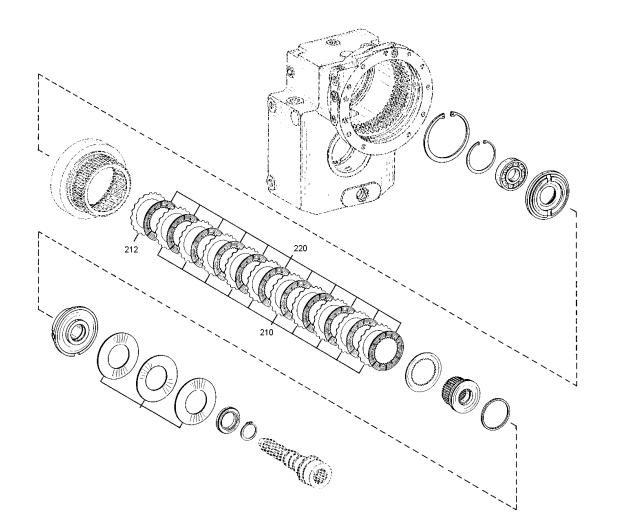
Material number: 4143.000.177 Picture: 414315200200 Material-assembly-group-no: 4143.152.002



090 040 010 020


Material number: 4143.000.177 Picture: 414315200302 Material-assembly-group-no: 4143.152.404





Material number: 4143.000.177 Picture: 414315100600 Material-assembly-group-no: 4143.151.006

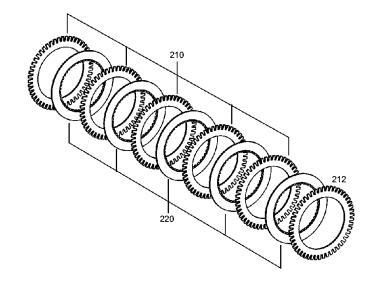




Page 1 from 1

Material number: 4143.000.177 Picture: 414315140500 Material-assembly-group-no: 4143.151.405





Page 1 from 1

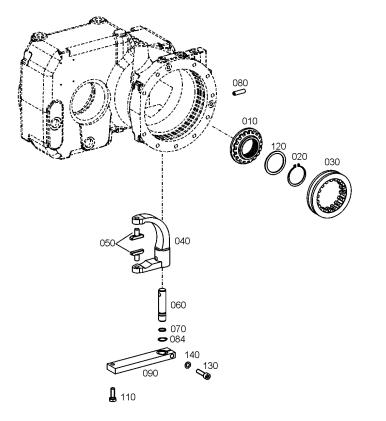
Material number: 4143.000.177 Picture: 414311500100 Material-assembly-group-no: 4143.115.003



Page 1 from 1

Material number: 4143.000.177 Picture: 414313400120 Material-assembly-group-no: 4143.134.002

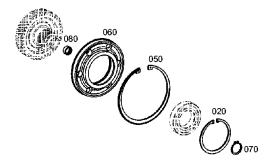




Page 1 from 1

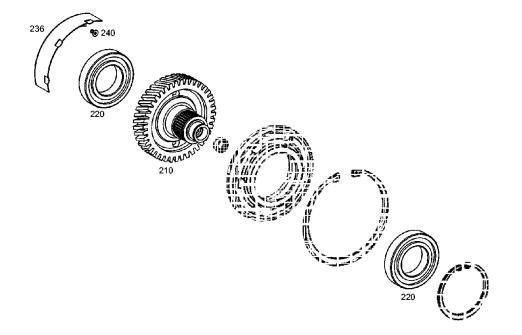
Material number: 4143.000.177 Picture: 414313500200 Material-assembly-group-no: 4143.135.002





Material number: 4143.000.177 Picture: 414313540500 Material-assembly-group-no: 4143.135.405

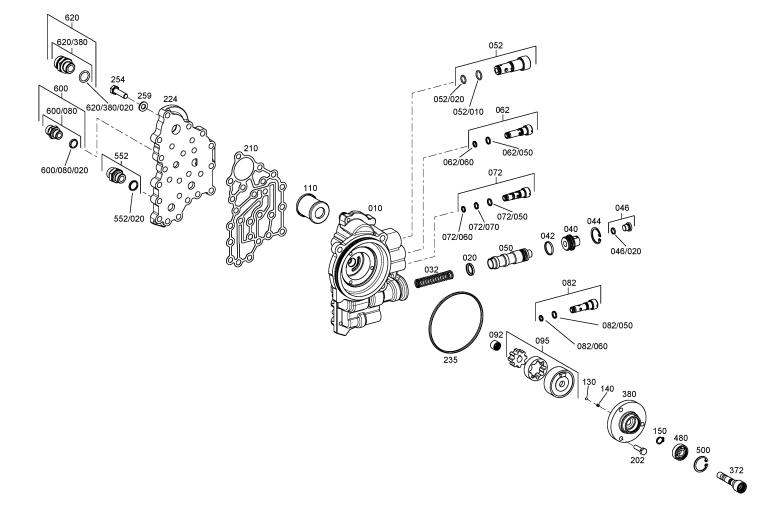




Page 1 from 1

### Material number: 4143.000.177 Picture: 414314202420 Material-assembly-group-no: 4143.142.024

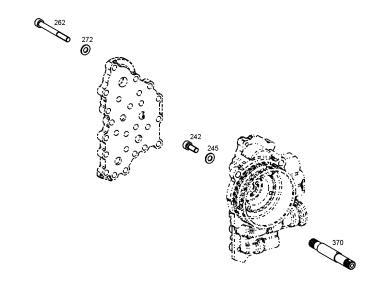




Page 1 from 1

Material number: 4143.000.177 Picture: 414314201620 Material-assembly-group-no: 4143.142.408

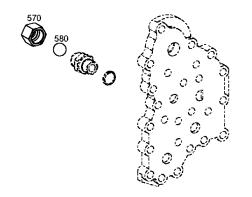




Page 1 from 1

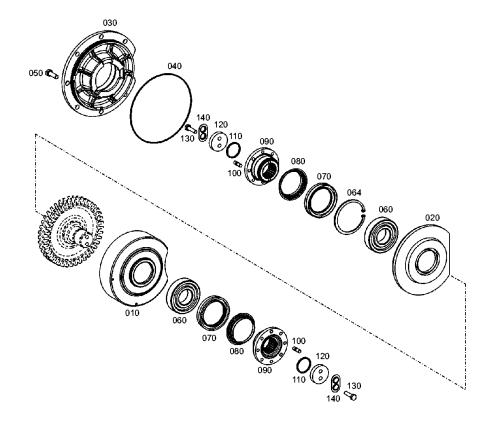
Material number: 4143.000.177 Picture: 414314240620 Material-assembly-group-no: 4143.142.406





Material number: 4143.000.177 Picture: 414310300500 Material-assembly-group-no: 4143.103.005





Page 1 from 1

Material number: 4143.000.177 Picture: 414310340100 Material-assembly-group-no: 4143.103.401



210