

Spare Parts Catalog 2 HL 100

Material number: 4143.000.191

Current date: 31.10.2017

ZF Friedrichshafen AG Hauptverwaltung 80038 Friedrichshafen Deutschland

Telefon: +49 7541 77-0

Telefax: +49 7541 77-908000 zuständiges Werk:

www.zf.com Passau

Notes relating to the spare parts catalog

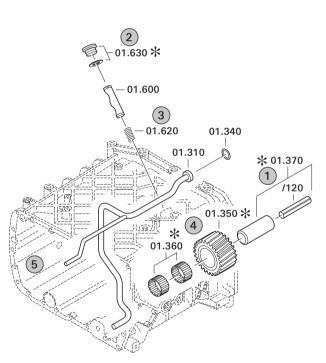


Setup of the spare parts catalog

- Cover sheet
- Tecnical Cover (only in SDM print)
- Overview of figures
- Figure
- Associated parts list
- Next figure
- Associated parts list

- ..

Figure and parts list



Overview of figures

Bildtafel Figure	Sachnummer Benennung (Description)		Technische Info Technical info	Description (Benennung)	Menge Quantity	Einheit Unit
068.08.17	068.08.17 1316.170.001 AUSLEGER		WL	SHIFT TURRET	1	Stk
068.08.06	1316.170.031	DECKEL	WL*H-H *VM	COVER	1	Stk
0680814	1316.170.808	DECKEL	WL*AUSL+GEH*H-H*HF160N	COVER	1	Stk
08	1316.170.441	ANSCHLUSSTEILE	WL*NG-VORB*RG-SCHL*168N *BAJONETT	CONNECTING PARTS	1	Stk

The "gap" indicates that there is no separate graphics panel (poster) for this assembly The parts of this assembly are shown with the same mid-section number on the figure

1 Positions and subpositions

Pos.	Sachnummer Product number	Benennung (Description)		Description (Benennung)	Menge Quantity	Einheit Unit
0370	1315.201.054	RUECKLAUFBOLZEN	KPL.16S151*SG*L= 79	REV.IDLER SHAFT	1	Stk
/0120	0631.329.293	SPANNSTIFT		SLOT. PIN	1	Stk

Positions marked with "/" are the individual items of a completion For example: Position 0370 contains a centering pin with the position /0120

2 Combinations with standardized parts

		Sachnummer Product number	Benennung (Description)		Description (Benennung)	Menge Quantity	Einheit Unit
(0630		VERSCHL.SCHR.		SCREW PLUG	1	Stk
		0636.302.067	VERSCHL.SCHR.		SCREW PLUG	1	Stk
		0634.801.249	DICHTRING	A 26 X 31	SEALING RING	1	Stk

The parts list shows the components included in the combination of standardized parts

3 Depiction of position/item number on the figure and in the parts list

01.620 - on the figure 01 relates to the assembly in which the position is included. Due to program-related reasons, it is shown on the figure.

0620 - in the parts list

Pos.	Sachnummer Product number	Benennung (Description)	Technische Info Technical info	Description (Benennung)	Menge Quantity	Einheit Unit
0620	0732.040.736	DRUCKFEDER		COMPRESSION SPRING	1	Stk

(4) *-Positions

Positions marked with an * are optional i.e. inclusion in the parts list is not mandatory. The following note is shown on the figure

je nach Stücklistenausführung depending on spec. number suivant la nomenclature secondo la distina base

(5) Parts, dotted display

Parts with dotted display on the figure are only used for orientation of other parts

Technical Cover

Page 1 from 2



Pos.	Information	Amendment number
	CUSTOMER:HITACHI	
	IDENT-NO:	
	PROJECT-NO.:	
	VEHICLE DATA:	
	MOBILBAGGER CFW 180 W	
	VEHICLE WEIGHT: 19,30 T	
	FAHRANTR.LEIST.: P= 99 KW BEI N=2376 UPM	
	HYDRO PUMP:	
	HYDRO-MOTOR: A6VM140	
	DIFFERENZDRUCK: 343BAR	
	DREHMOMENT: T= 744 NM BEI P= 343 BAR	
	DREHZAHL: N-MAX= 3718 UPM	
	REIFEN: 11.00 R 20	
	REIFENRADIUS EFF.0,519M	
	VORDERACHSE APL-B755 HD I-GES=14,78 I-KEG=2,31	
	HINTERACHSE APL-B755 HD I-GES=14,78 I-KEG=2,31	
	ZUGKRAFTDIA.:4143 701 441	
	BREMSBERECH.:4143 709 175	
	PRODUCT DESCRIPTION:	
	TYPE: 2 HL 100	
	INSTALLATION: AXLE	
	INSTALLATION POSITION: S.INST.DRAWING	
	RATIOS:	
	1.G=5,35 2.G=1,39	
	SCHALTDRUCK: AM GETR.ANSCHL.P1 U.P2 31+ 4 BAR	
	BRAKE:	
	AUXILIAR BRAKE AND PARKING BRAKE	
	BRAKING-OPERATION:INTERLOCKED SEP.CLUTCHES	
	BRAKE TORQUE:SEE BRAKE CALCULATION	
	SHIFT SECURING DEVICE: HYDR.	
	ADJUSTMENT: E (SEE INST.DRAWING)	
	LEAKAGE OIL RETURN PIPE:PRESSURE MAX. 0,8 BAR	
	WASTE OIL QUANTITY: MAX. 1L/MIN.	

Technical Cover

Page 2 from 2



Pos.	Information	Amendment number
	DRAWINGS:	
	SECT.DRAWING: 4143 000 146(0)	
	EINBAU: 4472 622 044/045/046	
	SETTING SPECIF.: 4143 700 036(4)	
	SPEZIFICATION: 4143 700 044(4)	
	HYDR.SCHEMA: 4143 700 037(1)	
	TEST SPECIFICATION: 4143 760 007()	
	OELEINF.MENGE:3,0L(OELST.KONTR.BOHRG.BEACHTEN)	
	OIL FILLING: YES	
	OIL SPECIF.LIST OF LUBRIC. TE ML 07 / 2 HL 100	
	SHIFT SECURING DEVICE:	
	WEIGHT-TOTAL:KG	
	COLOUR: 5 BLACK RAL 9005	
	TYPE/ SERIAL NUMBER/ PART LIST NUMBER AND	
	OIL SPECIFICATION IN NAME PLATE	

Assembly group overview

Page 1 from 2



Graphics	Pos.	Material number	Name	Quantit y	Amend. no.	Techn. Info.
4143125048 00	490	4143.125.048	INPUT HOUSING	1		
4143125400 00	500	4143.125.400	INPUT HOUSING	1		
4143102002 00	30	4143.102.002	INPUT	1		
4143102406 00	40		INPUT	1		
	10	4143.101.009	HOUSING	1		
4143101423 20	20	4143.101.423	HOUSING	1		
4143121002 00	410	4143.121.005	OIL PIPE	1		
4143152002 00	830	4143.152.002	COUPLING	1		
4143152402 00	840	4143.152.402	COUPLING	1		
4143151002 01	810	4143.151.006	MULTIDISK BRAKE	1		
4143151405 00	820	4143.151.405	MULTIDISK BRAKE	1		
4143115001 00	290	4143.115.003	PLANETARY DRIVE	1		
4143134001 00	574	4143.134.002	DISCONNECTION	1		
4143135002 00	590	4143.135.002	SPUR GEAR DRIVE	1		
4143135013 00	600	4143.135.406	SPUR GEAR DRIVE	1		
4143142019 00	710	4143.142.013	GEAR SHIFT SENSOR	1		
4143142016 00	715	4143.142.408	GEAR SHIFT SENSOR	1		

[©] All rights reserved by ZF Friedrichshafen AG, even in the event of applications for copyright. We hold all rights of disposal, such as the right to copy and disseminate. All rights reserved. 31.10.2017 For information only, not subject to the amendment service.

Assembly group overview Page 2 from 2



Graphics	Pos.	Material number	Name	Quantit y	Amend. no.	Techn. Info.
01	50	4143.103.003	OUTPUT	1		
4143103402 00	60	4143.103.402	OUTPUT	1		
4143137007 01	610	4143.137.002	AXLE INSERT	1		
4143137412 00	620	4143.137.412	AXLE INSERT	1		
4461173047 00	70	4461.173.047	DIFFERENTIAL	1		

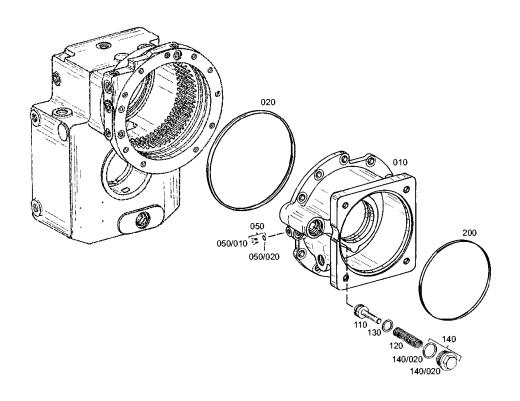
Page 1 from 1

Material number: 4143.000.191

Plant: 414312504800

Material-assembly-group-no: 4143.125.048





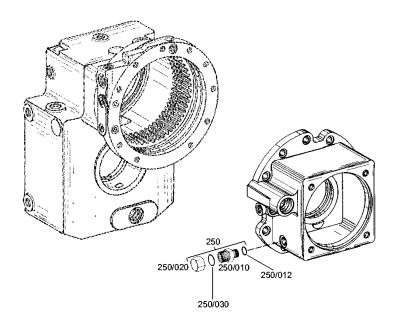
Page 1 from 1

Material number: 4143.000.191

Plant: 414312540000

Material-assembly-group-no: 4143.125.400





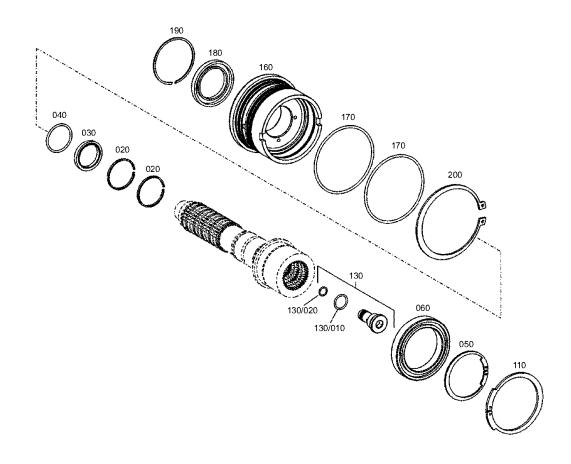
Page 1 from 1

Material number: 4143.000.191

Plant: 414310200200

Material-assembly-group-no: 4143.102.002





Page 1 from 1

Material number: 4143.000.191

Plant: 414310240600

Material-assembly-group-no: 4143.102.406





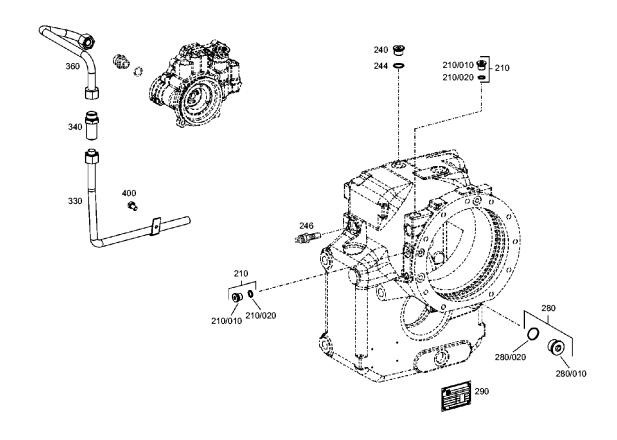
Page 1 from 1

Material number: 4143.000.191

Plant: 414310142320

Material-assembly-group-no: 4143.101.423





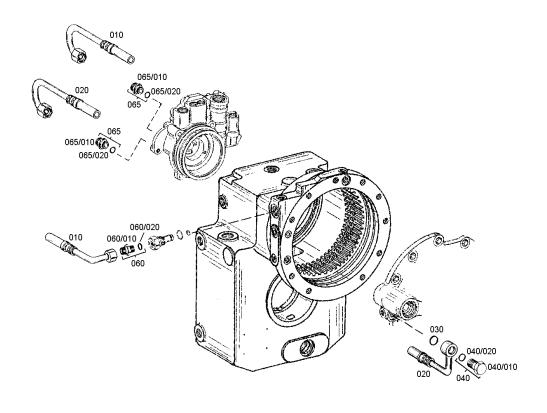
Page 1 from 1

Material number: 4143.000.191

Plant: 414312100200

Material-assembly-group-no: 4143.121.005






Page 1 from 1

Material number: 4143.000.191

Plant: 414315200200

Material-assembly-group-no: 4143.152.002





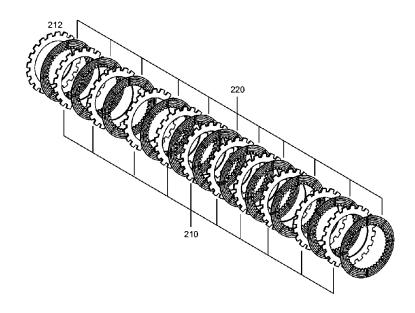
Page 1 from 1

Material number: 4143.000.191

Plant: 414315240200

Material-assembly-group-no: 4143.152.402





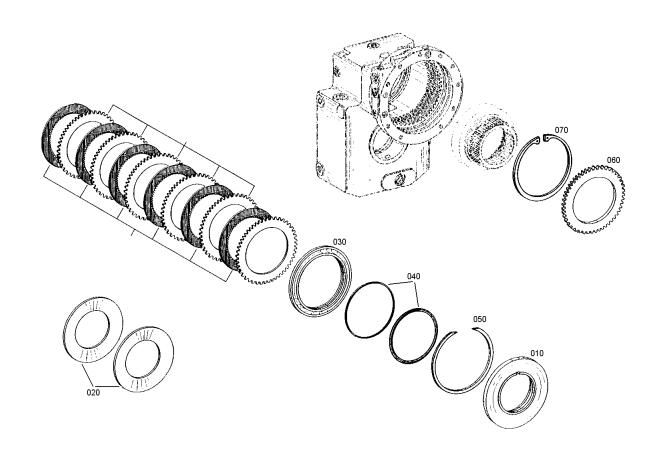
Page 1 from 1

Material number: 4143.000.191

Plant: 414315100201

Material-assembly-group-no: 4143.151.006





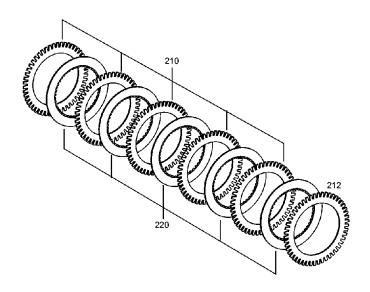
Page 1 from 1

Material number: 4143.000.191

Plant: 414315140500

Material-assembly-group-no: 4143.151.405





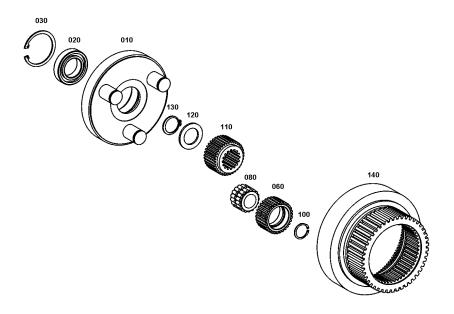
Page 1 from 1

Material number: 4143.000.191

Plant: 414311500100

Material-assembly-group-no: 4143.115.003





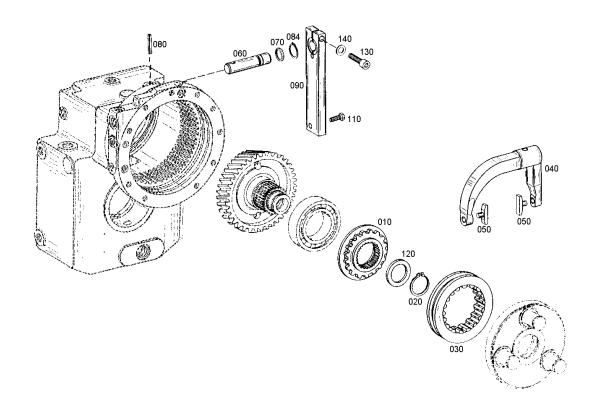
Page 1 from 1

Material number: 4143.000.191

Plant: 414313400100

Material-assembly-group-no: 4143.134.002





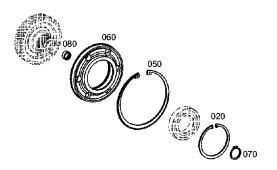
Page 1 from 1

Material number: 4143.000.191

Plant: 414313500200

Material-assembly-group-no: 4143.135.002





Page 1 from 1

Material number: 4143.000.191

Plant: 414313501300

Material-assembly-group-no: 4143.135.406



There is presently no plate available for this parts list/ assembly.

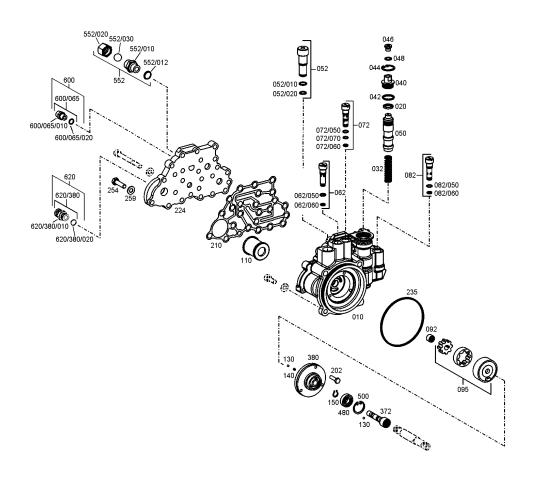
Page 1 from 1

Material number: 4143.000.191

Plant: 414314201900

Material-assembly-group-no: 4143.142.013





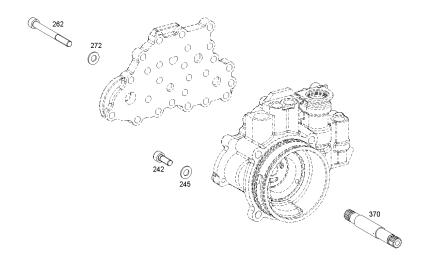
Page 1 from 1

Material number: 4143.000.191

Plant: 414314201600

Material-assembly-group-no: 4143.142.408





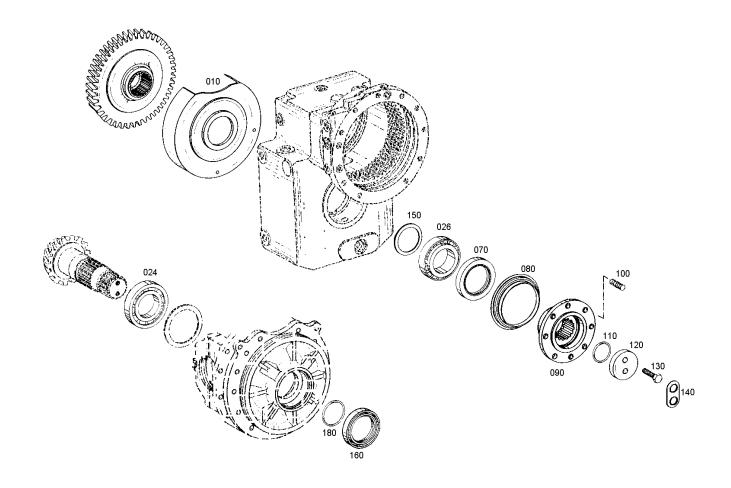
Page 1 from 1

Material number: 4143.000.191

Plant: 414310300101

Material-assembly-group-no: 4143.103.003





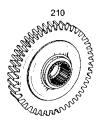
Page 1 from 1

Material number: 4143.000.191

Plant: 414310340200

Material-assembly-group-no: 4143.103.402





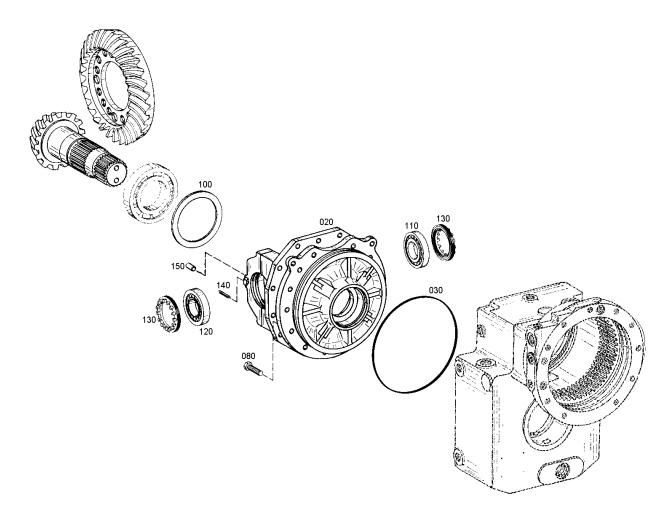
Page 1 from 1

Material number: 4143.000.191

Plant: 414313700701

Material-assembly-group-no: 4143.137.002





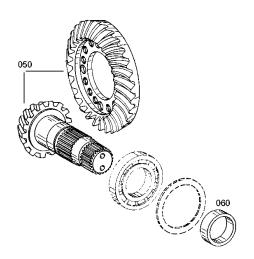
Page 1 from 1

Material number: 4143.000.191

Plant: 414313741200

Material-assembly-group-no: 4143.137.412





Page 1 from 1

Material number: 4143.000.191

Plant: 446117304700

Material-assembly-group-no: 4461.173.047



