

# Spare Parts Catalog 2 HL 270

Material number: 4143.020.059

Current date: 30.09.2022

ZF Friedrichshafen AG Hauptverwaltung 80038 Friedrichshafen Deutschland

Telefon: +49 7541 77-0

Telefax: +49 7541 77-908000 zuständiges Werk:

www.zf.com Passau

#### Notes relating to the spare parts catalog

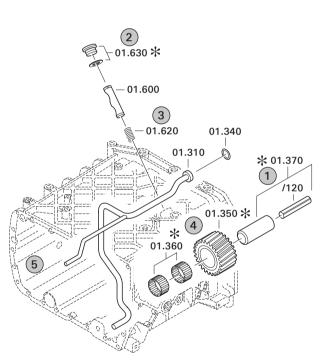


#### Setup of the spare parts catalog

- Cover sheet
- Tecnical Cover (only in SDM print)
- Overview of figures
- Figure
- Associated parts list
- Next figure
- Associated parts list

- ..

#### Figure and parts list



#### Overview of figures

Bildtafel Figure	Sachnummer Product number	Benennung (Description)	Technische Info Technical info	Description (Benennung)	Menge Quantity	Einheit Unit
068.08.17	1316.170.001	AUSLEGER	WL	SHIFT TURRET	1	Stk
068.08.06	1316.170.031	DECKEL	WL*H-H *VM	COVER	1	Stk
0680814	1316.170.808	DECKEL	WL*AUSL+GEH*H-H*HF160N	COVER	1	Stk
08	1316.170.441	ANSCHLUSSTEILE	WL*NG-VORB*RG-SCHL*168N *BAJONETT	CONNECTING PARTS	1	Stk

The "gap" indicates that there is no separate graphics panel (poster) for this assembly The parts of this assembly are shown with the same mid-section number on the figure

#### 1 Positions and subpositions

Pos.	Sachnummer Product number	Benennung (Description)		Description (Benennung)	Menge Quantity	Einheit Unit
0370	1315.201.054	RUECKLAUFBOLZEN	KPL.16S151*SG*L= 79	REV.IDLER SHAFT	1	Stk
/0120	0631.329.293	SPANNSTIFT		SLOT. PIN	1	Stk

Positions marked with "/" are the individual items of a completion For example: Position 0370 contains a centering pin with the position /0120

#### 2 Combinations with standardized parts

		Sachnummer Product number	Benennung (Description)		Description (Benennung)	Menge Quantity	Einheit Unit
C	0630		VERSCHL.SCHR.		SCREW PLUG	1	Stk
		0636.302.067	VERSCHL.SCHR.		SCREW PLUG	1	Stk
		0634.801.249	DICHTRING	A 26 X 31	SEALING RING	1	Stk

The parts list shows the components included in the combination of standardized parts

#### 3 Depiction of position/item number on the figure and in the parts list

01.620 - on the figure 01 relates to the assembly in which the position is included. Due to program-related reasons, it is shown on the figure.

#### 0620 - in the parts list

Pos.	Sachnummer Product number	Benennung (Description)	Description (Benennung)	Menge Quantity	Einheit Unit
0620	0732.040.736	DRUCKFEDER	COMPRESSION SPRING	1	Stk

#### (4) \*-Positions

Positions marked with an \* are optional i.e. inclusion in the parts list is not mandatory. The following note is shown on the figure

je nach Stücklistenausführung depending on spec. number suivant la nomenclature secondo la distina base

#### (5) Parts, dotted display

Parts with dotted display on the figure are only used for orientation of other parts

## **Technical Cover**

Page 1 from 2

Material number: 4143.020.059



Pos.	Information	Amendment number
	KUNDE:VOLVO-KONZ	
	IDENT-NR: 1438 5680	
	PROJECT-NO.:	
	VEHICLE DATA:	
	MOBILBAGGER EW-160 C	
	FAHRZEUGMASSE: 17,7T	
	MOTORLEISTUNG: P=100 KW BEI N=2000 UPM	
	HYDRO PUMP:	
	MOTOR: HYDROMATIK A6VM 140	
	DIFFERENZDRUCK:	
	DREHMOMENT: T= 726 NM BEI P= 343 BAR	
	DREHZAHL: N-MAX= 3511 UPM	
	TIRES:	
	R.DYN. 0,506 M	
	VORDERACHSE: I-GES=16,0 MS-E 3060	
	HINTERACHSE: I-GES=16,0 MT-E 3060	
	ZUGKRAFTDIA.: 4143 701 571()	
	READY TO BRAKE	
	BREMSBERECH.: 4143 709 217()	
	PRODUCT DESCRIPTION:	
	TYP: 2 HL 270	
	INSTALLATION: SEPARATELY	
	EINBAULAGE:VERTIKAL	
	RATIOS:	
	1.G=4,87 2.G=1,196	
	KUPPLUNGSDRUCK:	
	BRAKE:	
	AUXILIAR BRAKE AND PARKING BRAKE	
	BRAKING-OPERATION:INTERLOCKED SEP.CLUTCHES	
	BRAKE TORQUE:SEE BRAKE CALCULATION	
	DRAWINGS:	
	SCHNITT: 4143 020 031(0)	
	EINBAU: 4143 620 016	

## **Technical Cover**

Page 2 from 2

Material number: 4143.020.059



Pos.	Information	Amendment number
	ASS. INSTR.:	
	SETTING SPEC.: 4143 700 085()	
	LASTENHEFT: 4143	
	STECKER:	
	WIRING DIAGRAM:	
	HYDR.SCHEMA: 4143 700	
	PRUEFANWEISUNG: 4143 760	
	OELEINF.MENGE:2,5L(OELST.KONTR.BOHRG.BEACHTEN)	
	OIL FILLING: YES	
	OIL SPECIFICATION TE ML 07	
	SHIFT SECURING DEVICE:	
	WEIGHT-TOTAL:KG	
	COLOR: VOLVO VCE GREY.	

## Assembly group overview

Page 1 from 1

Material number: 4143.020.059



Picture	Pos.	Material number	Name	Quantit y	Amend. no.	Techn. Info.
4143125044 20	490	4143.125.044	INPUT HOUSING	1		
4143101030 20	10	4143.101.030	HOUSING	1		
4143151017 00	810	4143.151.017	MULTIDISK BRAKE	1		
4143152011 00	830	4143.152.011	COUPLING	1		
4143115017 00	290	4143.115.017	PLANETARY DRIVE	1		
4143115405 00	295	4143.115.405	PLANETARY DRIVE	1		
4143115401 00	300	4143.115.401	PLANETARY DRIVE	1		
4143103037 20	50	4143.103.037	OUTPUT	1		
4143103420 50	55	4143.103.420	OUTPUT	1		
4143103420 50	57	4143.103.420	OUTPUT	1		
4143142022 20	520	4143.142.022	GEAR SHIFT SENSOR	1		
4143142407 20	525	4143.142.407	GEAR SHIFT SENSOR	1		
4143121011 20	390	4143.121.011	OIL PIPE	1		
4143139005 00	900	4143.139.005	TYPE PLATE	1		

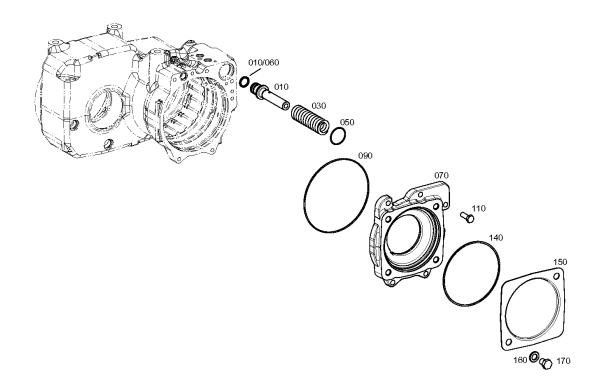
Page 1 from 1

Material number: 4143.020.059

Picture: 414312504420

Material-assembly-group-no: 4143.125.044





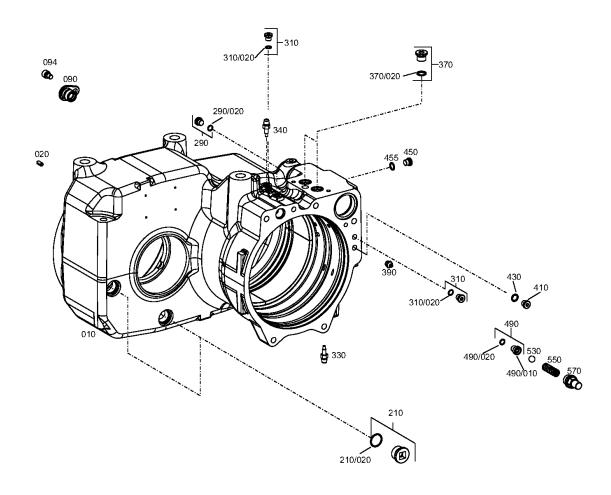
Page 1 from 1

Material number: 4143.020.059

Picture: 414310103020

Material-assembly-group-no: 4143.101.030





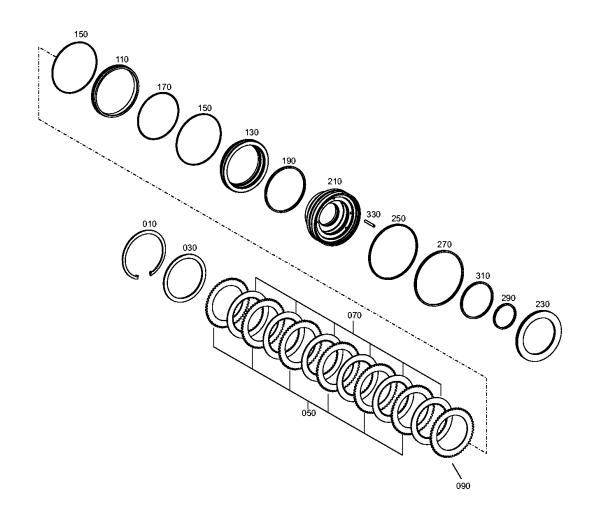
Page 1 from 1

Material number: 4143.020.059

Picture: 414315101700

Material-assembly-group-no: 4143.151.017





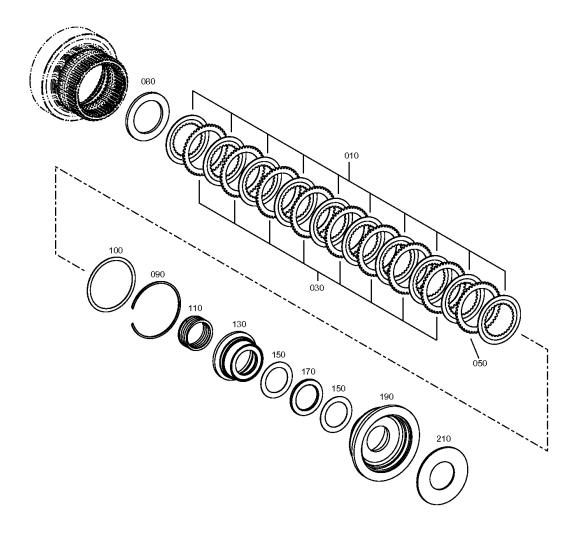
Page 1 from 1

Material number: 4143.020.059

Picture: 414315201100

Material-assembly-group-no: 4143.152.011





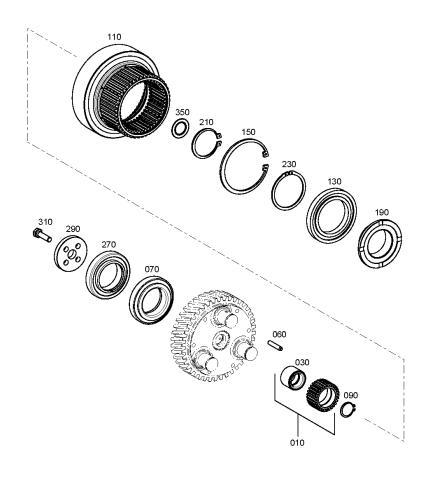
Page 1 from 1

Material number: 4143.020.059

Picture: 414311501700

Material-assembly-group-no: 4143.115.017





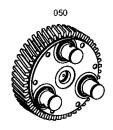
Page 1 from 1

Material number: 4143.020.059

Picture: 414311540500

Material-assembly-group-no: 4143.115.405





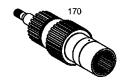
Page 1 from 1

Material number: 4143.020.059

Picture: 414311540100

Material-assembly-group-no: 4143.115.401





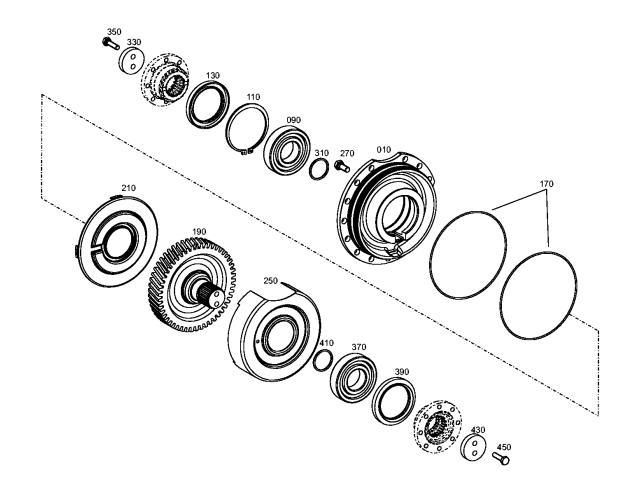
Page 1 from 1

Material number: 4143.020.059

Picture: 414310303720

Material-assembly-group-no: 4143.103.037





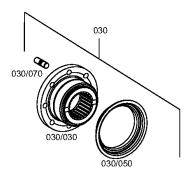
Page 1 from 1

Material number: 4143.020.059

Picture: 414310342050

Material-assembly-group-no: 4143.103.420





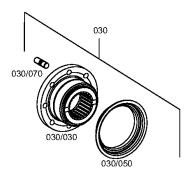
Page 1 from 1

Material number: 4143.020.059

Picture: 414310342050

Material-assembly-group-no: 4143.103.420





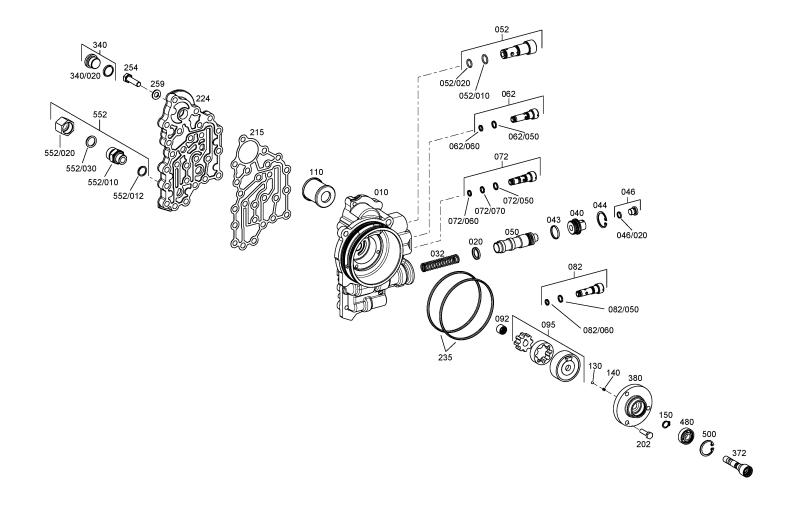
Page 1 from 1

Material number: 4143.020.059

Picture: 414314202220

Material-assembly-group-no: 4143.142.022





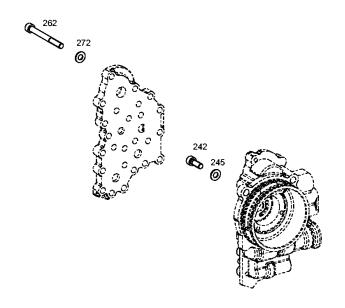
Page 1 from 1

Material number: 4143.020.059

Picture: 414314240720

Material-assembly-group-no: 4143.142.407





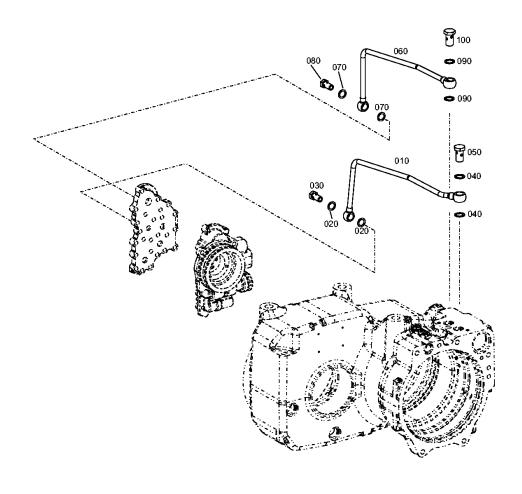
Page 1 from 1

Material number: 4143.020.059

Picture: 414312101120

Material-assembly-group-no: 4143.121.011





Page 1 from 1

Material number: 4143.020.059

Picture: 414313900500

Material-assembly-group-no: 4143.139.005



