

07.04.2022

Spare Parts Catalog 2 HL 290

Material number: 4143.020.139

Current date: 30.10.2019

ZF Friedrichshafen AG Hauptverwaltung 80038 Friedrichshafen Deutschland

Telefon: +49 7541 77-0

Telefax: +49 7541 77-908000 zuständiges Werk:

www.zf.com Passau

Notes relating to the spare parts catalog

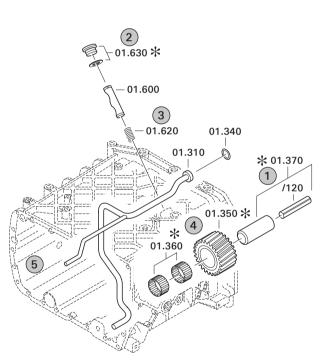


Setup of the spare parts catalog

- Cover sheet
- Tecnical Cover (only in SDM print)
- Overview of figures
- Figure
- Associated parts list
- Next figure
- Associated parts list

- ..

Figure and parts list



Overview of figures

Bildtafel Figure	Sachnummer Product number	Benennung (Description)	Technische Info Technical info	Description (Benennung)	Menge Quantity	Einheit Unit
068.08.17	1316.170.001	AUSLEGER	WL	SHIFT TURRET	1	Stk
068.08.06	1316.170.031	DECKEL	WL*H-H *VM	COVER	1	Stk
0680814	1316.170.808	DECKEL	WL*AUSL+GEH*H-H*HF160N	COVER	1	Stk
08	1316.170.441	ANSCHLUSSTEILE	WL*NG-VORB*RG-SCHL*168N *BAJONETT	CONNECTING PARTS	1	Stk

The "gap" indicates that there is no separate graphics panel (poster) for this assembly The parts of this assembly are shown with the same mid-section number on the figure

1 Positions and subpositions

Pos.	Sachnummer Product number	Benennung (Description)		Description (Benennung)	Menge Quantity	Einheit Unit
0370	1315.201.054	RUECKLAUFBOLZEN	KPL.16S151*SG*L= 79	REV.IDLER SHAFT	1	Stk
/0120	0631.329.293	SPANNSTIFT		SLOT. PIN	1	Stk

Positions marked with "/" are the individual items of a completion For example: Position 0370 contains a centering pin with the position /0120

2 Combinations with standardized parts

		Sachnummer Product number	Benennung (Description)		Description (Benennung)	Menge Quantity	Einheit Unit
(0630		VERSCHL.SCHR.		SCREW PLUG	1	Stk
		0636.302.067	VERSCHL.SCHR.		SCREW PLUG	1	Stk
		0634.801.249	DICHTRING	A 26 X 31	SEALING RING	1	Stk

The parts list shows the components included in the combination of standardized parts

3 Depiction of position/item number on the figure and in the parts list

01.620 - on the figure 01 relates to the assembly in which the position is included. Due to program-related reasons, it is shown on the figure.

0620 - in the parts list

Pos.	Sachnummer Product number	Benennung (Description)	Description (Benennung)	Menge Quantity	Einheit Unit
0620	0732.040.736	DRUCKFEDER	COMPRESSION SPRING	1	Stk

(4) *-Positions

Positions marked with an * are optional i.e. inclusion in the parts list is not mandatory. The following note is shown on the figure

je nach Stücklistenausführung depending on spec. number suivant la nomenclature secondo la distina base

(5) Parts, dotted display

Parts with dotted display on the figure are only used for orientation of other parts

Technical Cover

Page 1 from 2

Material number: 4143.020.139



Pos.	Information	Amendment number
	CUSTOMER-VEHICLE DATA 1:	
	CUSTOMER: DOOSAN	
	VEHICLE DESIGNATION: MOBILBAGGER T18-W	
	ENGINE POWER: 118,0 KW	
	WEIGHT EMPTY: 19,500 TO	
	TIRES: 10.00-20	
	TIRE RADIUS: 0,506 M	
	HYDRAULIC PUMP: A 8 VO 120	
	MANUFACTURER: REXROTH	
	HYDR. PUMP POWER: 100,0 KW	
	OIL FLOW: 203,0 CDM	
	HYDROMOTOR: A 6 VM 160	
	MANUFACTURER: REXROTH	
	DIFFERENTIAL PRESSURE: 350 BAR	
	FRONT AXLE: MS-E 3060	
	REAR AXLE: MT-E 3060	
	AXLE RATIO: 16,00	
	PERFORMANCE CALC.: 4143 701 537	
	BRAKE CALCULATION: 4143 709 266	
	PRODUCT DESCRIPTION: ZF- POWERSHIFT TRANSMISSION HL	
	TRANSMISSION TYPE: 2 HL 290	
	DROP CENTER DISTANCE: 185 MM	
	TRANSMISSION INSTALLATION: AXLE MT-E 3060	
	INSTALLATION POSITION: VERTICAL	
	OUTPUT FLANGE: DIN 120	
	GEAR RATIO: 1ST GEAR=4,869; 2ND GEAR=1,196	
	AXLE RATIO: 16,000	
	HYDRO MOTOR SPLINE: N45 X 2 X 30 X 21 X 10H	
	CENTERING DIAMETER: 180 H7	
	VALVE BLOCK: SEPARATELY	
	VOLTAGE: 24 VOLT	
	DOWNSHIFT PROT.: HYDR. CONNECTION M18X1.5	
	SPEED SENSOR: WITHOUT	

Technical Cover

Page 2 from 2

Material number: 4143.020.139



Pos.	Information	Amendment number
	OIL FILLING: WITH	
	GEARBOX OIL - GRADE: TE ML 07	
	OIL FILL QUANTITY CA: 2,50 L	
	TYPE PLATE: ZF- STANDARD	
	PRIMER PAINT: BLACK RAL 9005	
	SEPARATE ORDER CUSTOMER: 0750.132.135 VALVE BLOCK: 24V	
	DOCUMENTATION:	
	SECTION DRAWING: 4143020031	
	INSTALLATION DRAWING: 4472 648 010	
	INSTALL. INSTRUCTIONS: 5872 014 002	

Assembly group overview

Page 1 from 1

Material number: 4143.020.139



Picture	Pos.	Material number	Name	Quantit y	Amend. no.	Techn. Info.
4143125044 00	490	4143.125.044	INPUT HOUSING	1		
4143101046 00	10	4143.101.046	HOUSING	1		
4143151018 50_	810	4143.151.018	MULTIDISK BRAKE	1		
4143152013 30	830	4143.152.013	COUPLING	1		
4143115017 30	290	4143.115.017	PLANETARY DRIVE	1		
4143115401 30	300	4143.115.401	PLANETARY DRIVE	1		
4143115405 30	295	4143.115.405	PLANETARY DRIVE	1		
4143103039 30	50	4143.103.039	OUTPUT	1		
4143103420 50	55	4143.103.420	OUTPUT	1		
4143103421 30	60	4143.103.421	OUTPUT	1		
4143142025 00	520	4143.142.025	GEAR SHIFT SENSOR	1		
4143142406 30	540	4143.142.406	GEAR SHIFT SENSOR	1		
4143142407 30	525	4143.142.407	GEAR SHIFT SENSOR	1		
4143121011 00	390	4143.121.011	OIL PIPE	1		
4143139001 00	900	4143.139.001	TYPE PLATE	1		

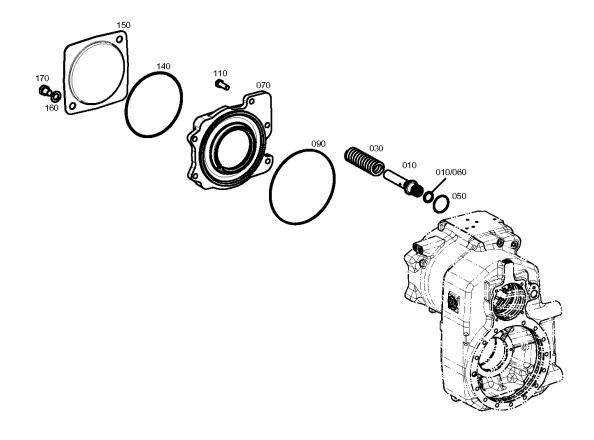
Page 1 from 1

Material number: 4143.020.139

Picture: 414312504400

Material-assembly-group-no: 4143.125.044





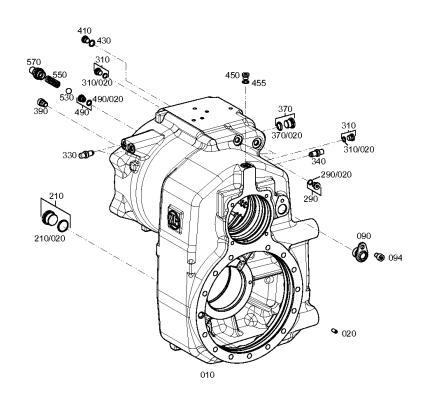
Page 1 from 1

Material number: 4143.020.139

Picture: 414310104600

Material-assembly-group-no: 4143.101.046





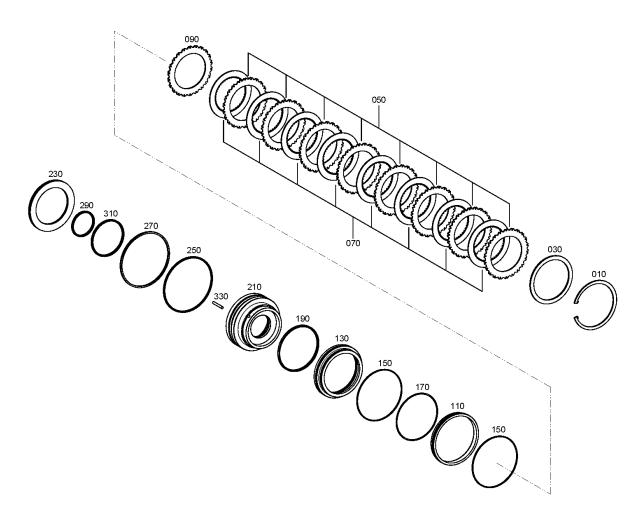
Page 1 from 1

Material number: 4143.020.139

Picture: 414315101850_

Material-assembly-group-no: 4143.151.018





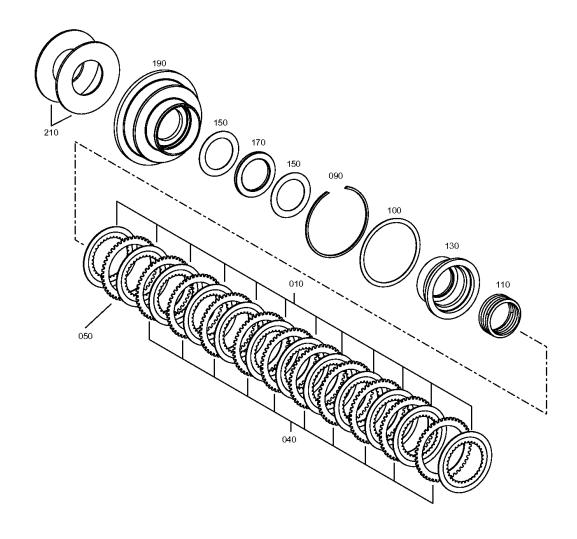
Page 1 from 1

Material number: 4143.020.139

Picture: 414315201330

Material-assembly-group-no: 4143.152.013





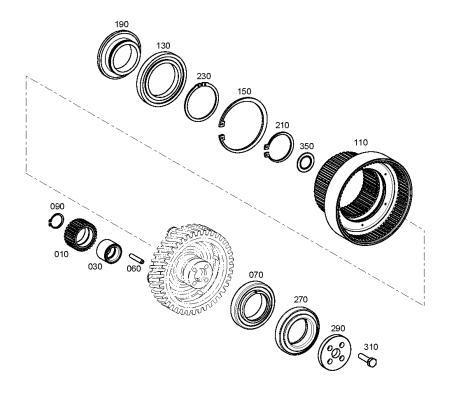
Page 1 from 1

Material number: 4143.020.139

Picture: 414311501730

Material-assembly-group-no: 4143.115.017





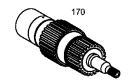
Page 1 from 1

Material number: 4143.020.139

Picture: 414311540130

Material-assembly-group-no: 4143.115.401





Page 1 from 1

Material number: 4143.020.139

Picture: 414311540530

Material-assembly-group-no: 4143.115.405





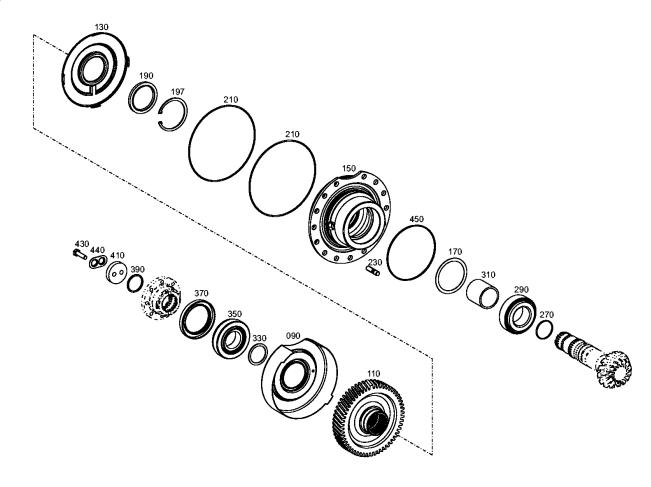
Page 1 from 1

Material number: 4143.020.139

Picture: 414310303930

Material-assembly-group-no: 4143.103.039





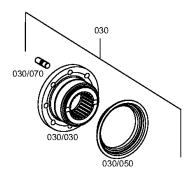
Page 1 from 1

Material number: 4143.020.139

Picture: 414310342050

Material-assembly-group-no: 4143.103.420





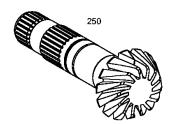
Page 1 from 1

Material number: 4143.020.139

Picture: 414310342130

Material-assembly-group-no: 4143.103.421





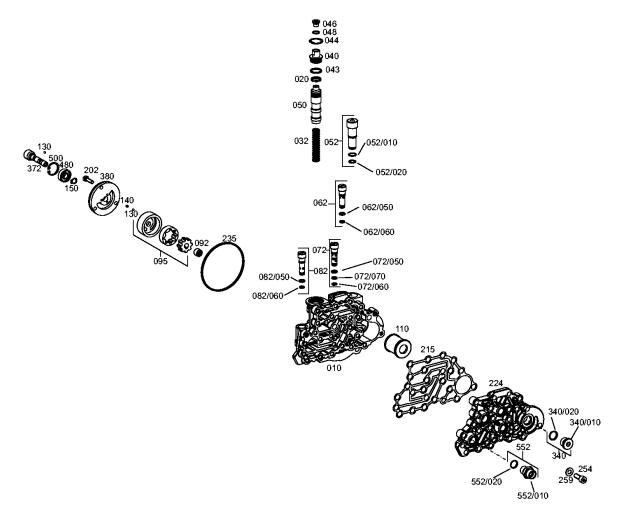
Page 1 from 1

Material number: 4143.020.139

Picture: 414314202500

Material-assembly-group-no: 4143.142.025






Page 1 from 1

Material number: 4143.020.139

Picture: 414314240630

Material-assembly-group-no: 4143.142.406





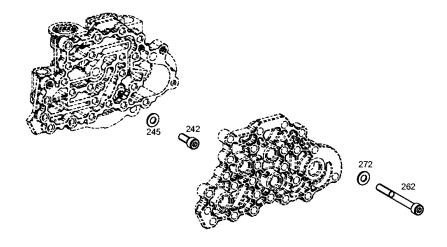
Page 1 from 1

Material number: 4143.020.139

Picture: 414314240730

Material-assembly-group-no: 4143.142.407





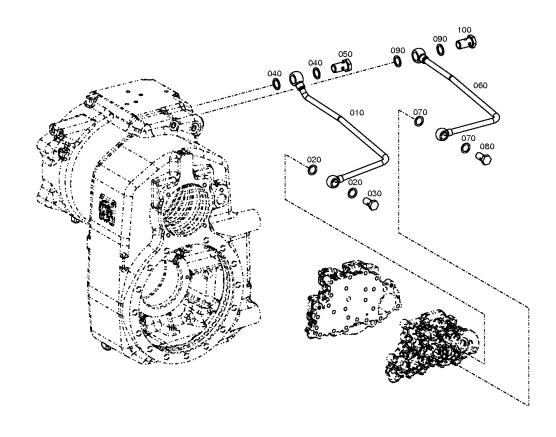
Page 1 from 1

Material number: 4143.020.139

Picture: 414312101100

Material-assembly-group-no: 4143.121.011





Page 1 from 1

Material number: 4143.020.139

Picture: 414313900100

Material-assembly-group-no: 4143.139.001



