

Spare Parts Catalog DR 350

Material number: 4145.002.013

Current date: 10.06.2011

ZF Friedrichshafen AG Hauptverwaltung 80038 Friedrichshafen Deutschland

Telefon: +49 7541 77-0

Telefax: +49 7541 77-908000 zuständiges Werk:

www.zf.com Passau

Notes relating to the spare parts catalog

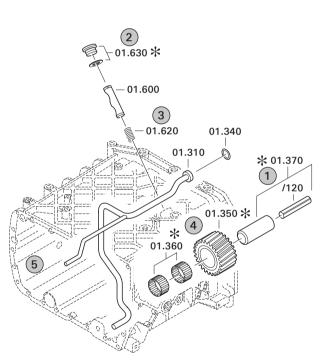


Setup of the spare parts catalog

- Cover sheet
- Tecnical Cover (only in SDM print)
- Overview of figures
- Figure
- Associated parts list
- Next figure
- Associated parts list

- ..

Figure and parts list



Overview of figures

Bildtafel Figure	Sachnummer Product number	Benennung (Description)	Technische Info Technical info	Description (Benennung)	Menge Quantity	Einheit Unit
068.08.17	1316.170.001 AUSLEGER		WL	SHIFT TURRET	1	Stk
068.08.06	1316.170.031	DECKEL	WL*H-H *VM	COVER	1	Stk
0680814	1316.170.808	DECKEL	WL*AUSL+GEH*H-H*HF160N	COVER	1	Stk
08	1316.170.441	ANSCHLUSSTEILE	WL*NG-VORB*RG-SCHL*168N *BAJONETT	CONNECTING PARTS	1	Stk

The "gap" indicates that there is no separate graphics panel (poster) for this assembly The parts of this assembly are shown with the same mid-section number on the figure

1 Positions and subpositions

Pos.	Sachnummer Product number	Benennung (Description)		Description (Benennung)	Menge Quantity	Einheit Unit
0370	1315.201.054	RUECKLAUFBOLZEN	KPL.16S151*SG*L= 79	REV.IDLER SHAFT	1	Stk
/0120	0631.329.293	SPANNSTIFT		SLOT. PIN	1	Stk

Positions marked with "/" are the individual items of a completion For example: Position 0370 contains a centering pin with the position /0120

2 Combinations with standardized parts

	Sachnummer Product number	Benennung (Description)		Description (Benennung)	Menge Quantity	Einheit Unit
0630		VERSCHL.SCHR.		SCREW PLUG	1	Stk
	0636.302.067	VERSCHL.SCHR.		SCREW PLUG	1	Stk
	0634.801.249	DICHTRING	A 26 X 31	SEALING RING	1	Stk

The parts list shows the components included in the combination of standardized parts

3 Depiction of position/item number on the figure and in the parts list

01.620 - on the figure 01 relates to the assembly in which the position is included. Due to program-related reasons, it is shown on the figure.

0620 - in the parts list

Pos.	Sachnummer Product number	Benennung (Description)	Description (Benennung)	Menge Quantity	Einheit Unit
0620	0732.040.736	DRUCKFEDER	COMPRESSION SPRING	1	Stk

4 *-Positions

Positions marked with an * are optional i.e. inclusion in the parts list is not mandatory. The following note is shown on the figure

je nach Stücklistenausführung depending on spec. number suivant la nomenclature secondo la distina base

5) Parts, dotted display

Parts with dotted display on the figure are only used for orientation of other parts

Technical Cover

Page 1 from 1

Material number: 4145.002.013



Pos.	Information	Amendment number
	CUSTOMER: SENNEBOGEN	
	IDENT-NO: 070696	
	VEHICLE DATA:	
	DATA SHEET: 4145 701 013	
	HYDR. MOTOR: A2FM80	
	SPLINE PROFILE: W40X2	
	INPUT SPEED: MAX.3000 1/MIN	
	NO OF TEETH: PINION=14	
	MODULE: 10,0	
	PRODUCT DESCRIPTION:	
	TYPE: DR 350	
	RATIO: 32,84	
	GREASE FILLING: 0,10 KG	
	GLISSANDO 283 EP2 LF	
	BRAKE:	
	MULTI-DISC BRAKE HYDR.RELEASED PORT EXT.	
	HOLDING TORQUE: CA.16500 NM	
	RELEASE PRESSURE: MIN.:18BAR MAX:35BAR	
	DRAWINGS:	
	SECTION DRAWING: 4145 002 010	
	INSTALLATION DRAWING: 4145 602 007	
	SPECIFICATION: 4145 700 011	
	TEST INSTRUCT. 4145 760 003	
	ASSEMBLY INSTRUCTION:	
	SETT. INSTRUCT.: 4145 700 012	
	OIL FILLING: NO	
	OIL SPECIFICATION: TE ML 07	
	WEIGHT TOTAL: 143,5KG	
	COLOUR: BLACK RAL 9005	

Assembly group overview

Page 1 from 1

Material number: 4145.002.013



Picture	Pos.	Material number	Name	Quantit y	Amend. no.	Techn. Info.
4145102001 00	30	4145.102.009	INPUT	1		
4145103017 00		4145.103.017	OUTPUT	1		
00	55	4145.103.422	OUTPUT	1		
4145109014 00	170	4145.109.014	BRAKE	1		
4145109404 00	175	4145.109.404	BRAKE	1		

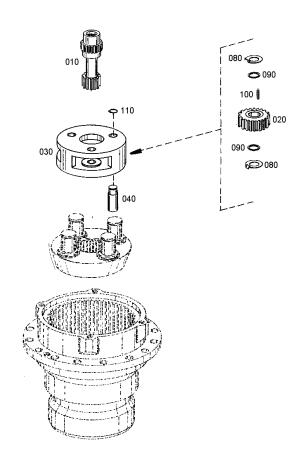
Page 1 from 1

Material number: 4145.002.013

Picture: 414510200100

Material-assembly-group-no: 4145.102.009





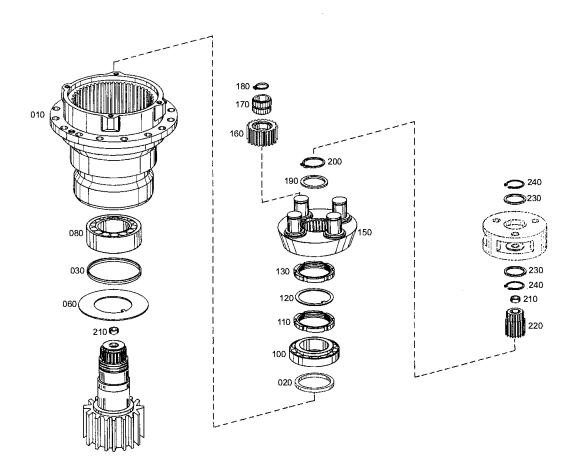
Page 1 from 1

Material number: 4145.002.013

Picture: 414510301700

Material-assembly-group-no: 4145.103.017





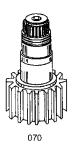
Page 1 from 1

Material number: 4145.002.013

Picture: 414510342200

Material-assembly-group-no: 4145.103.422





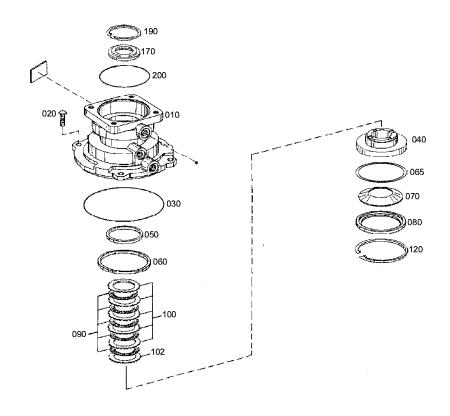
Page 1 from 1

Material number: 4145.002.013

Picture: 414510901400

Material-assembly-group-no: 4145.109.014





Page 1 from 1

Material number: 4145.002.013

Picture: 414510940400

Material-assembly-group-no: 4145.109.404



