

# Spare Parts Catalog 2 K 300 GA Material number: 4161.072.302 Current date: 11.04.2022

ZF Friedrichshafen AG Hauptverwaltung 80038 Friedrichshafen Deutschland Telefon: +49 7541 77-0 Telefax: +49 7541 77-908000 www.zf.com

zuständiges Werk: Friedrichshafen

## Notes relating to the spare parts catalog

#### Setup of the spare parts catalog

## - Cover sheet

- Tecnical Cover (only in SDM print)

Overview of figures

- Figure

- Associated parts list

- Next figure
- Associated parts list
- ...

## Overview of figures

Bildtafel Figure	Sachnummer Product number	Benennung (Description)	Technische Info Technical info	Description (Benennung)	Menge Quantity	Einheit Unit
068.08.17	1316.170.001	AUSLEGER	WL	SHIFT TURRET	1	Stk
068.08.06	1316.170.031	DECKEL	WL*H-H *VM	COVER	1	Stk
0680814	1316.170.808	DECKEL	WL*AUSL+GEH*H-H*HF160N	COVER	1	Stk
08	1316.170.441	ANSCHLUSSTEILE	WL*NG-VORB*RG-SCHL*168N *BAJONETT	CONNECTING PARTS	1	Stk

The "gap" indicates that there is no separate graphics panel (poster) for this assembly The parts of this assembly are shown with the same mid-section number on the figure

## Figure and parts list

# 2 01.630 \* 01.600 01.310 01.310 01.310 01.350 \* 01.350 \* 01.360 01.360

#### 1 Positions and subpositions

Pos.	Sachnummer Product number	Benennung (Description)		Description (Benennung)	Menge Quantity	Einheit Unit
0370	1315.201.054	RUECKLAUFBOLZEN	KPL.16S151*SG*L= 79	REV.IDLER SHAFT	1	Stk
/0120	0631.329.293	SPANNSTIFT		SLOT. PIN	1	Stk

Positions marked with "/" are the individual items of a completion

For example: Position 0370 contains a centering pin with the position /0120

#### (2) <u>Combinations with standardized parts</u>

	Sachnummer Product number	Benennung (Description)	Technische Info Technical info	Description (Benennung)	Menge Quantity	Einheit Unit
0630		VERSCHL.SCHR.		SCREW PLUG	1	Stk
	0636.302.067	VERSCHL.SCHR.		SCREW PLUG	1	Stk
	0634.801.249	DICHTRING	A 26 X 31	SEALING RING	1	Stk

The parts list shows the components included in the combination of standardized parts

### 3 Depiction of position/item number on the figure and in the parts list

01.620 - on the figure 01 relates to the assembly in which the position is included. Due to program-related reasons, it is shown on the figure.

#### 0620 - in the parts list

Pos	Sachnummer	Benennung	Technische Info	Description	Menge	Einheit
	Product number	(Description)	Technical info	(Benennung)	Quantity	Unit
062	0732.040.736	DRUCKFEDER		COMPRESSION SPRING	1	Stk

#### 4 <u>\*-Positions</u>

Positions marked with an \* are optional i.e. inclusion in the parts list is not mandatory. The following note is shown on the figure

*	suivant la nomenciature
	secondo la distina base

(5) Parts, dotted display

Parts with dotted display on the figure are only used for orientation of other parts



## Technical Cover Page 1 from 1

Material number: 4161.072.302



Pos.	Information	Amendment number
001	Use case	
002	Customer Siemens AG	
003	City Muenchen	
004	DUNS 31-606-7164	
005	Classification use case	
007	OUTPUT SPEED, BRAKE POWER 5000 1/min	
013	VIBRATION QUANTITY 1.4 mm/s	
016	Product description	
017	VIBRATION QUANTITY 1.4 mm/s	
018	SPEED AT MAX VIBRATION QUANTITY 5000 1/min	
027	Alias ID	
028	Siemens AG 2LG4320-3JC13	

# Assembly group overview Page 1 from 1

Material number: 4161.072.302

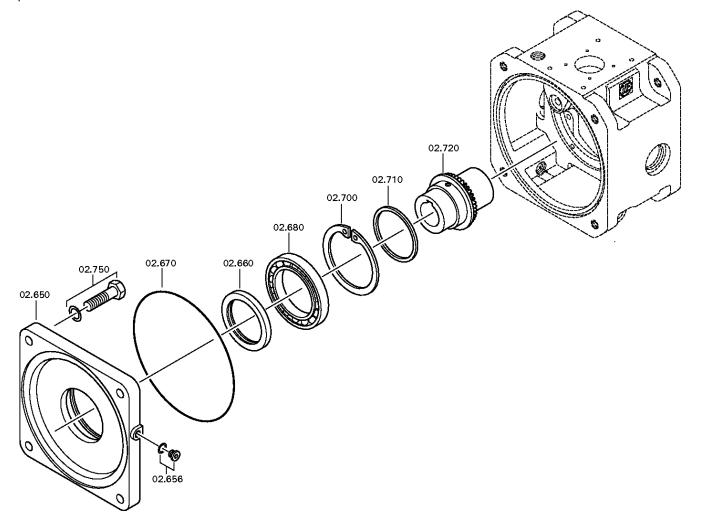


Picture	Pos.	Material number	Name	Quantit y	Amend. no.	Techn. Info.
	910	4161.027.306	2 K 300	1		
012.02.90-1	920	4161.102.504	CONNECTING PARTS	1		
012.06.02-1	52	4161.106.016	CONNECTING PARTS	1		

Page 1 from 1

Material number: 4161.072.302 Picture: 012.02.90-1 Material-assembly-group-no: 4161.102.504

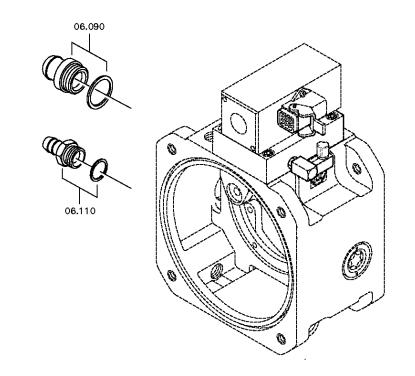




Page 1 from 1

Material number: 4161.072.302 Picture: 012.06.02-1 Material-assembly-group-no: 4161.106.016

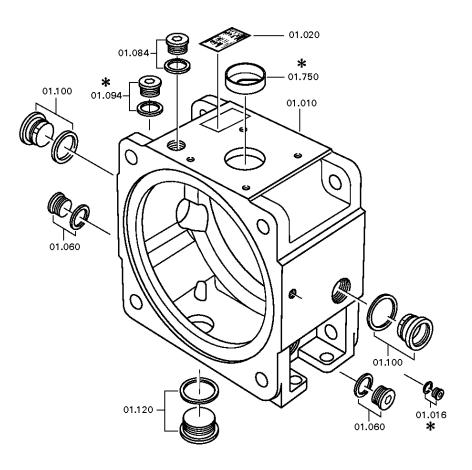




Page 1 from 1

Material number: 4161.027.306 Picture: 012.01.20-1 Material-assembly-group-no: 4161.101.416



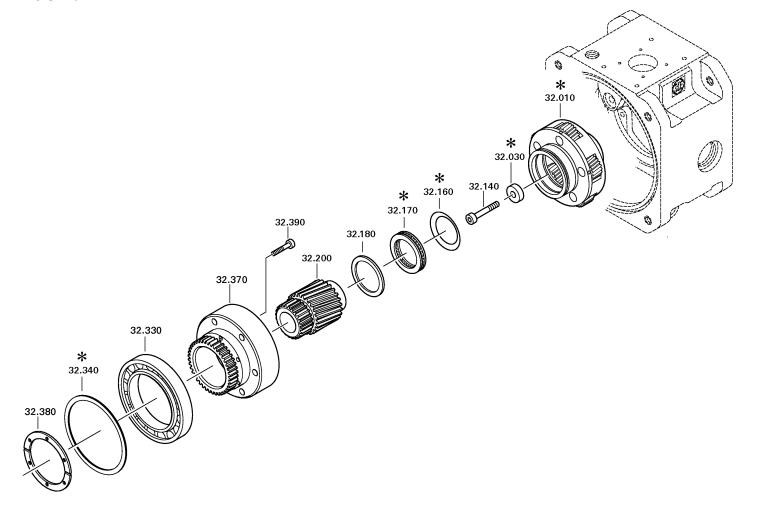


<sup>2</sup> K 250

Page 1 from 1

Material number: 4161.027.306 Picture: 012.02.22-1 Material-assembly-group-no: 4161.132.050

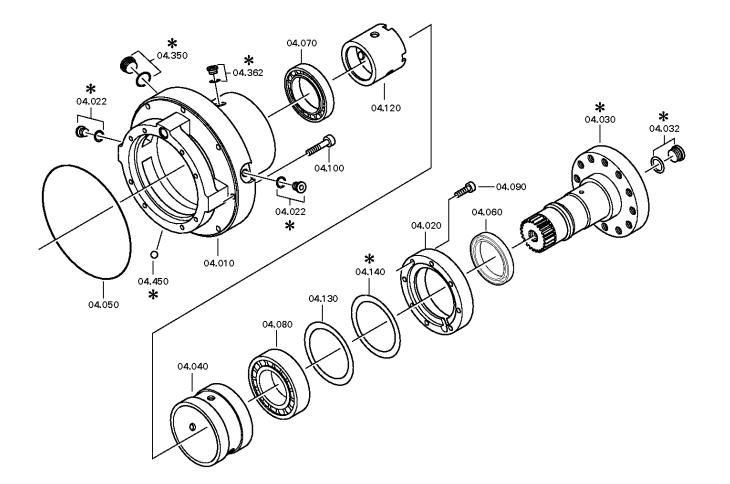




Page 1 from 1

Material number: 4161.027.306 Picture: 012.04.55-1 Material-assembly-group-no: 4161.104.512

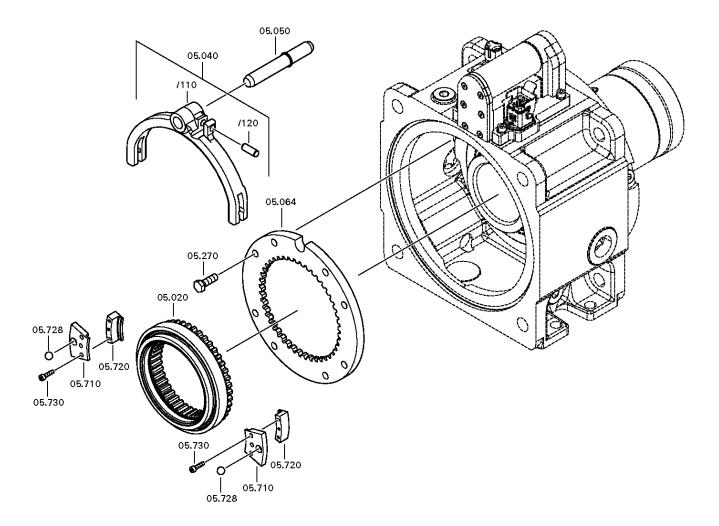




Page 1 from 1

Material number: 4161.027.306 Picture: 012.05.12-1 Material-assembly-group-no: 4161.105.275

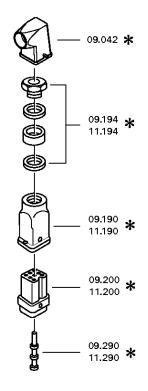




Page 1 from 2

Material number: 4161.027.306 Picture: 012.09.10-1 PLUG





Page 2 from 2

Material number: 4161.027.306 Picture: 012.09.07-1 PLUG



