

Spare Parts Catalog AV 132 II/80

Material number: 4472.037.043

Current date: 30.05.2023

ZF Friedrichshafen AG Hauptverwaltung 80038 Friedrichshafen Deutschland

Telefon: +49 7541 77-0

Telefax: +49 7541 77-908000 zuständiges Werk:

www.zf.com Passau

Notes relating to the spare parts catalog



Setup of the spare parts catalog

- Cover sheet
- Tecnical Cover (only in SDM print)
- Overview of figures
- Figure
- Associated parts list
- Next figure
- Associated parts list

- ..

Figure and parts list



Overview of figures

Bildtafel Figure			Technische Info Technical info	Description (Benennung)	Menge Quantity	Einheit Unit
068.08.17 1316.170.001 AUSLEGER		AUSLEGER	WL	SHIFT TURRET	1	Stk
068.08.06	1316.170.031	DECKEL	WL*H-H *VM	COVER	1	Stk
0680814	1316.170.808	DECKEL	WL*AUSL+GEH*H-H*HF160N	COVER	1	Stk
08	1316.170.441	ANSCHLUSSTEILE	WL*NG-VORB*RG-SCHL*168N *BAJONETT	CONNECTING PARTS	1	Stk

The "gap" indicates that there is no separate graphics panel (poster) for this assembly The parts of this assembly are shown with the same mid-section number on the figure

1 Positions and subpositions

Pos.	Sachnummer Product number	Benennung (Description)		Description (Benennung)	Menge Quantity	Einheit Unit
0370	1315.201.054	RUECKLAUFBOLZEN	KPL.16S151*SG*L= 79	REV.IDLER SHAFT	1	Stk
/0120	0631.329.293	SPANNSTIFT		SLOT. PIN	1	Stk

Positions marked with "/" are the individual items of a completion For example: Position 0370 contains a centering pin with the position /0120

2 Combinations with standardized parts

		Sachnummer Product number	Benennung (Description)		Description (Benennung)	Menge Quantity	Einheit Unit
(0630		VERSCHL.SCHR.		SCREW PLUG	1	Stk
		0636.302.067	VERSCHL.SCHR.		SCREW PLUG	1	Stk
		0634.801.249	DICHTRING	A 26 X 31	SEALING RING	1	Stk

The parts list shows the components included in the combination of standardized parts

3 Depiction of position/item number on the figure and in the parts list

01.620 - on the figure 01 relates to the assembly in which the position is included. Due to program-related reasons, it is shown on the figure.

0620 - in the parts list

Pos.	Sachnummer Product number	Benennung (Description)	Description (Benennung)	Menge Quantity	Einheit Unit
0620	0732.040.736	DRUCKFEDER	COMPRESSION SPRING	1	Stk

(4) *-Positions

Positions marked with an * are optional i.e. inclusion in the parts list is not mandatory. The following note is shown on the figure

je nach Stücklistenausführung depending on spec. number suivant la nomenclature secondo la distina base

(5) Parts, dotted display

Parts with dotted display on the figure are only used for orientation of other parts

Technical Cover

Page 1 from 1

Material number: 4472.037.043



Pos.	Information	Amendment number
	KUNDE:TROLZA	
	IDENT-NR: OHNE	
	TECHN.FRAGEBOGEN: 2008-095	
	AGGREGATBESCHREIBUNG:	
	ACHSANORDNUNG: H-ACHSE	
	UEBERSETZUNG GES:I= 9,84	
	PORTALTRIEB: I= 3,19 HV	
	KEGELTRIEB: I= 3,08 Z=37/12	
	BREMSE:	
	SCHEIBENBREMSE: PNEUMATISCH	
	BELAG: TEXTAR T 7400	
	KPL. MIT ABS	
	ZEICHNUNGEN:	
	SCHNITT: 4472 035 318(0)	
	EINBAU: 4472 635 625(0)	
	PRUEFANWEISUNG: 4472 760 004(3)	
	MONTAGEHINWEIS: 4472.760.030	
	ERMITTELTE OELMENGE:	
	ACHSBRUECKE: CA.17,00L	
	NABE/JE: 0,117-0,128 KG FETT	
	OELFUELLUNG: JA	
	OELSORTE:SPEZIFIK.:API GL-5 TE-ML 12	
	OELMENGE DER ACHSBRUECKE IN TYPENSCHILD PRAEGEN	
	FARBE: 5 TIEFSCHWARZ RAL 9005	

Assembly group overview

Page 1 from 1

Material number: 4472.037.043



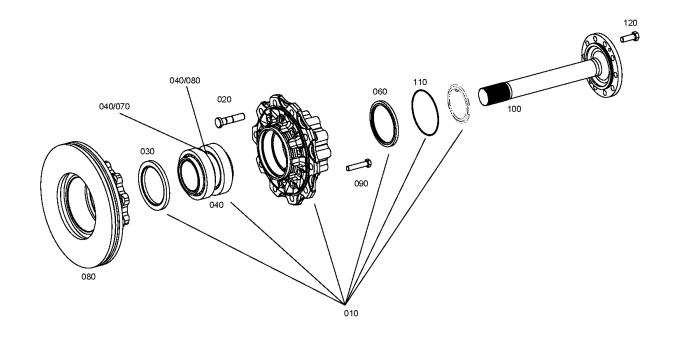
Picture	Pos.	Material number	Name	Quantit y	Amend. no.	Techn. Info.
	10	4472.031.639	BARE AXLE	1		
4472115042 00		4472.115.042	WHEEL HEAD	1		
4472115042 00	22	4472.115.042	WHEEL HEAD	1		
4472140110 00	50	4472.140.110	SUSPENSION	1		
4472114045 01	30	4472.114.045	BRAKE/LEFT	1		
4472114046 01	40	4472.114.046	BRAKE/RIGHT	1		

Page 1 from 2

Material number: 4472.037.043

Picture: 447211504200



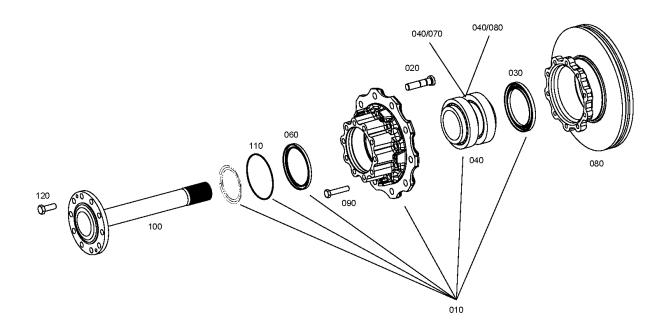


Page 2 from 2

Material number: 4472.037.043

Picture: 447211504250






Page 1 from 2

Material number: 4472.037.043

Picture: 447211504200



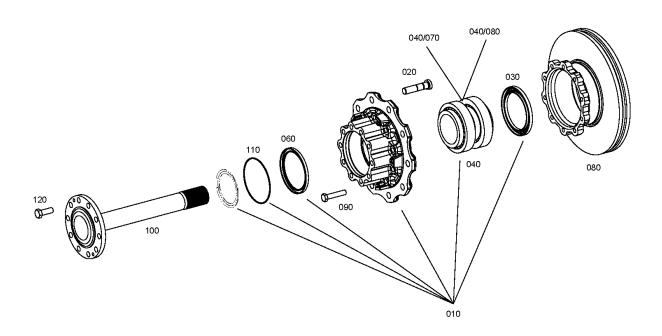


Page 2 from 2

Material number: 4472.037.043

Picture: 447211504250



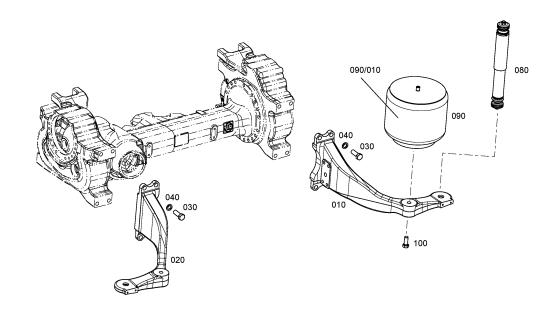


Page 1 from 1

Material number: 4472.037.043

Picture: 447214011000



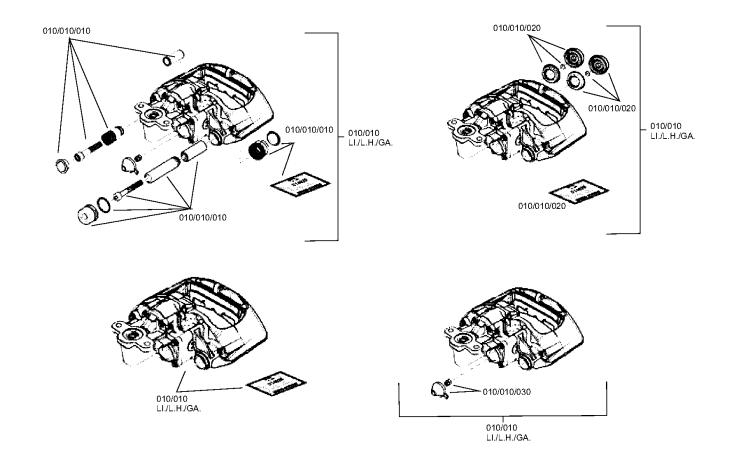


Page 1 from 3

Material number: 4472.037.043

Picture: 447211404501



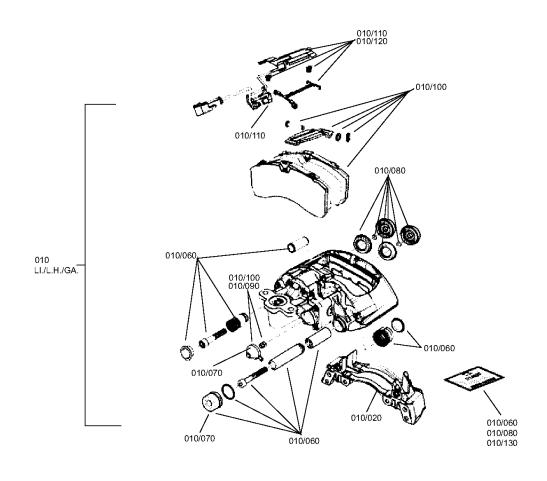


Page 2 from 3

Material number: 4472.037.043

Picture: 447211404502



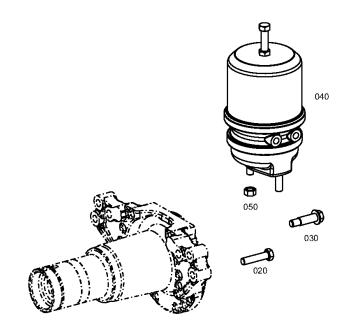


Page 3 from 3

Material number: 4472.037.043

Picture: 447211404503



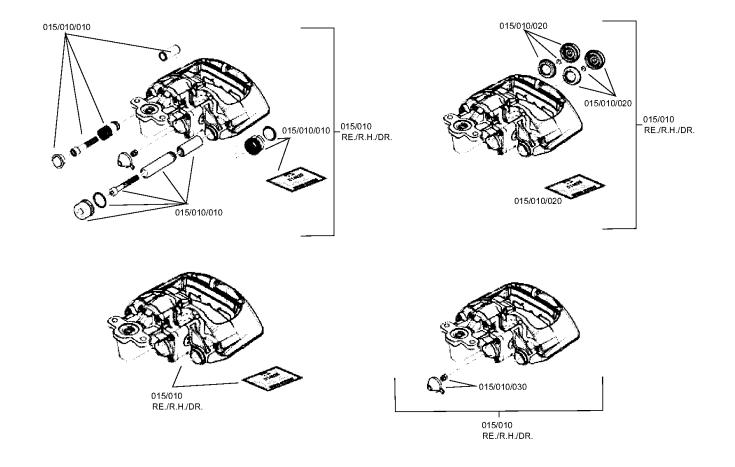


Page 1 from 3

Material number: 4472.037.043

Picture: 447211404601



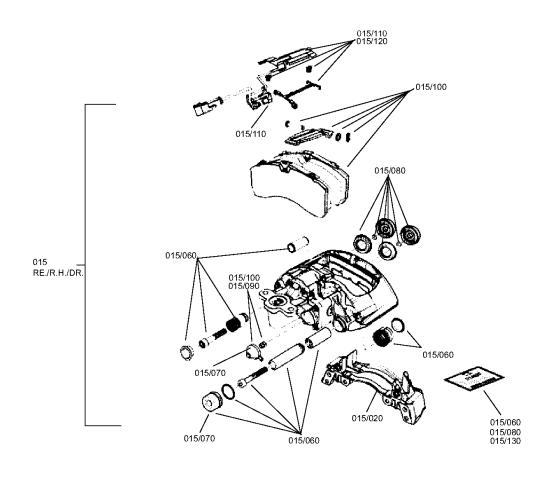


Page 2 from 3

Material number: 4472.037.043

Picture: 447211404602



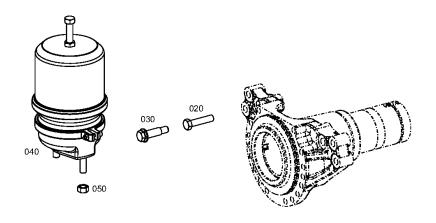


Page 3 from 3

Material number: 4472.037.043

Picture: 447211404603



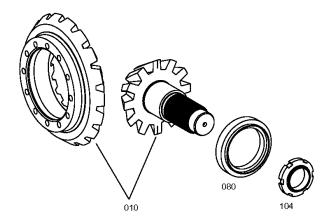


Page 1 from 1

Material number: 4472.031.639

Picture: 447211013600



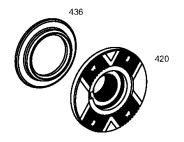


Page 1 from 1

Material number: 4472.031.639

Picture: 446010543100





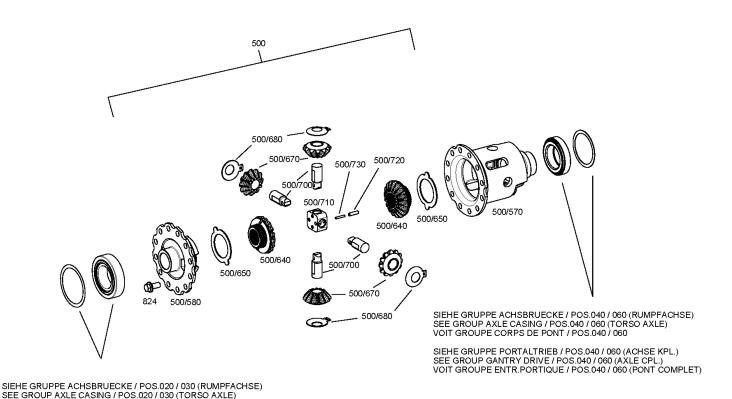
Page 1 from 1

Material number: 4472.031.639

Picture: 446110306800

Material-assembly-group-no: 4461.103.068





SIEHE GRUPPE PORTALTRIEB / POS.034 / 050 (ACHSE KPL.) SEE GROUP GANTRY DRIVE / POS.034 / 050 (AXLE CPL.) VOIT GROUPE ENTR.PORTIQUE / POS.034 / 050 (PONT COMPLET)

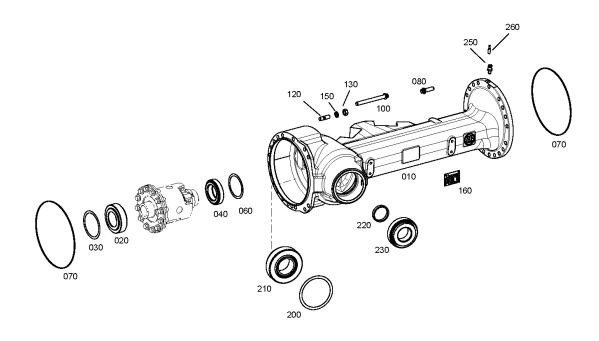
VOIT GROUPE CORPS DE PONT / POS.020 / 030

Page 1 from 1

Material number: 4472.031.639

Picture: 447211132000



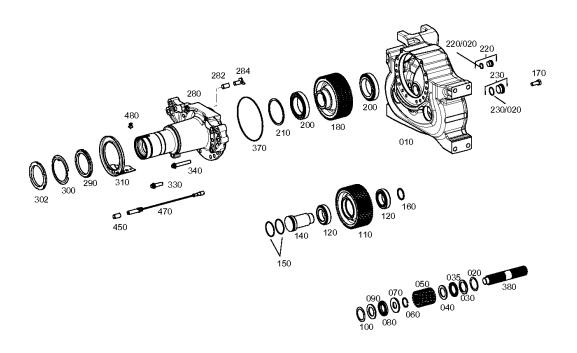


Page 1 from 1

Material number: 4472.031.639

Picture: 447211244000





Page 1 from 1

Material number: 4472.031.639

Picture: 447211244300



