

Spare Parts Catalog AV 133/80

Material number: 4472.037.417

Current date: 03.03.2020

ZF Friedrichshafen AG Hauptverwaltung 80038 Friedrichshafen Deutschland

Telefon: +49 7541 77-0

Telefax: +49 7541 77-908000 zuständiges Werk:

www.zf.com Passau

Notes relating to the spare parts catalog



Setup of the spare parts catalog

- Cover sheet
- Tecnical Cover (only in SDM print)
- Overview of figures
- Figure
- Associated parts list
- Next figure
- Associated parts list

- ..

Figure and parts list



Overview of figures

| Bildtafel Figure | | | Technische Info Technical info | Description (Benennung) | Menge Quantity | Einheit Unit |
|---------------------|--------------|----------------|-----------------------------------|----------------------------|-------------------|-----------------|
| 068.08.17 | 1316.170.001 | AUSLEGER | WL | SHIFT TURRET | 1 | Stk |
| 068.08.06 | 1316.170.031 | DECKEL | WL*H-H *VM | COVER | 1 | Stk |
| 0680814 | 1316.170.808 | DECKEL | WL*AUSL+GEH*H-H*HF160N | COVER | 1 | Stk |
| 08 | 1316.170.441 | ANSCHLUSSTEILE | WL*NG-VORB*RG-SCHL*168N *BAJONETT | CONNECTING PARTS | 1 | Stk |

The "gap" indicates that there is no separate graphics panel (poster) for this assembly The parts of this assembly are shown with the same mid-section number on the figure

1 Positions and subpositions

| Pos. | Sachnummer Product number | Benennung (Description) | | Description (Benennung) | Menge Quantity | Einheit Unit |
|-------|------------------------------|----------------------------|---------------------|----------------------------|-------------------|-----------------|
| 0370 | 1315.201.054 | RUECKLAUFBOLZEN | KPL.16S151*SG*L= 79 | REV.IDLER SHAFT | 1 | Stk |
| /0120 | 0631.329.293 | SPANNSTIFT | | SLOT. PIN | 1 | Stk |

Positions marked with "/" are the individual items of a completion For example: Position 0370 contains a centering pin with the position /0120

2 Combinations with standardized parts

| | | Sachnummer Product number | Benennung (Description) | | Description (Benennung) | Menge Quantity | Einheit Unit |
|---|------|------------------------------|----------------------------|-----------|----------------------------|-------------------|-----------------|
| C | 0630 | | VERSCHL.SCHR. | | SCREW PLUG | 1 | Stk |
| | | 0636.302.067 | VERSCHL.SCHR. | | SCREW PLUG | 1 | Stk |
| | | 0634.801.249 | DICHTRING | A 26 X 31 | SEALING RING | 1 | Stk |

The parts list shows the components included in the combination of standardized parts

3 Depiction of position/item number on the figure and in the parts list

01.620 - on the figure 01 relates to the assembly in which the position is included. Due to program-related reasons, it is shown on the figure.

0620 - in the parts list

| Pos. | Sachnummer Product number | Benennung (Description) | Description (Benennung) | Menge Quantity | Einheit Unit |
|------|------------------------------|----------------------------|----------------------------|-------------------|-----------------|
| 0620 | 0732.040.736 | DRUCKFEDER | COMPRESSION SPRING | 1 | Stk |

(4) *-Positions

Positions marked with an * are optional i.e. inclusion in the parts list is not mandatory. The following note is shown on the figure

je nach Stücklistenausführung depending on spec. number suivant la nomenclature secondo la distina base

(5) Parts, dotted display

Parts with dotted display on the figure are only used for orientation of other parts

Assembly group overview

Page 1 from 1

Material number: 4472.037.417



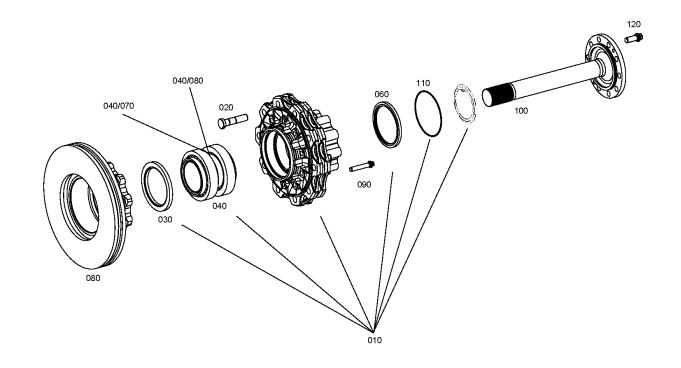
| Graphics | Pos. | Material number | Name | Quantit y | Amend. no. | Techn. Info. |
|------------------|------|-----------------|-------------|--------------|------------|--------------|
| | 10 | 4472.031.737 | BARE AXLE | 1 | | |
| 4472115090 00 | 20 | 4472.115.090 | WHEEL HEAD | 1 | | |
| 4472115090 00 | 25 | 4472.115.090 | WHEEL HEAD | 1 | | |
| 4472114339 01 | 30 | 4472.114.339 | BRAKE/LEFT | 1 | | |
| 4472114340 01 | 40 | 4472.114.340 | BRAKE/RIGHT | 1 | | |
| 4472140110 00 | 50 | 4472.140.110 | SUSPENSION | 1 | | |
| 4472124008 00 | 15 | 4472.124.008 | ACCESSORIES | 1 | | |
| | KIT | 4472.298.186 | HUB | 1 | | |
| | KIT | 4472.298.186 | HUB | 1 | | |

Page 1 from 2

Material number: 4472.037.417

Plant: 447211509000



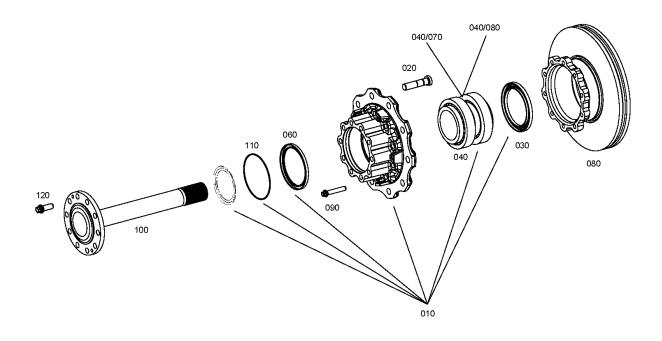


Page 2 from 2

Material number: 4472.037.417

Plant: 447211509050



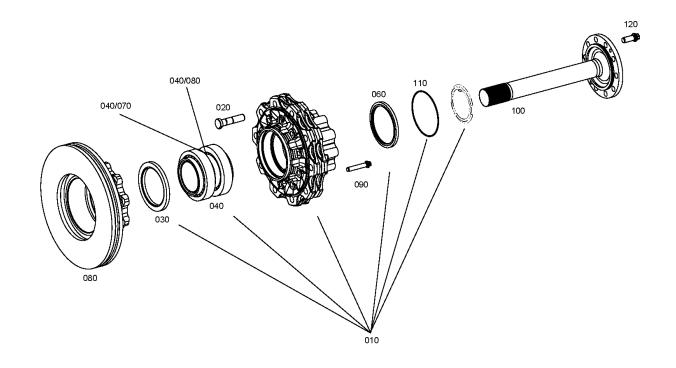


Page 1 from 2

Material number: 4472.037.417

Plant: 447211509000



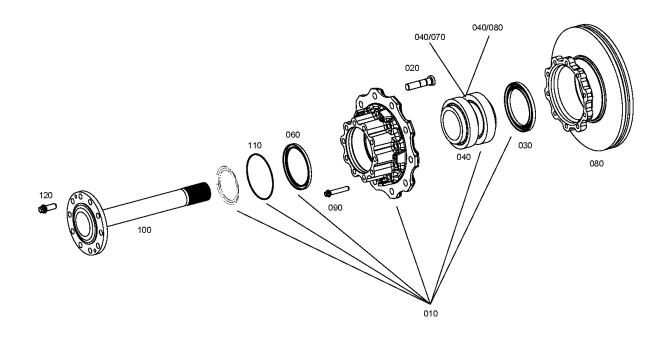


Page 2 from 2

Material number: 4472.037.417

Plant: 447211509050



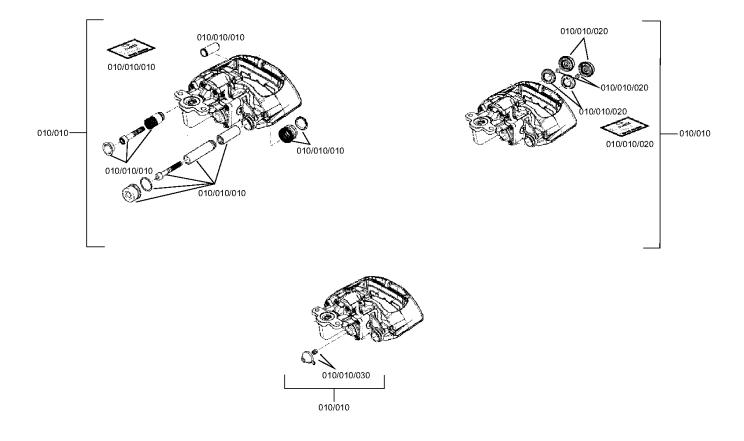


Page 1 from 3

Material number: 4472.037.417

Plant: 447211433901



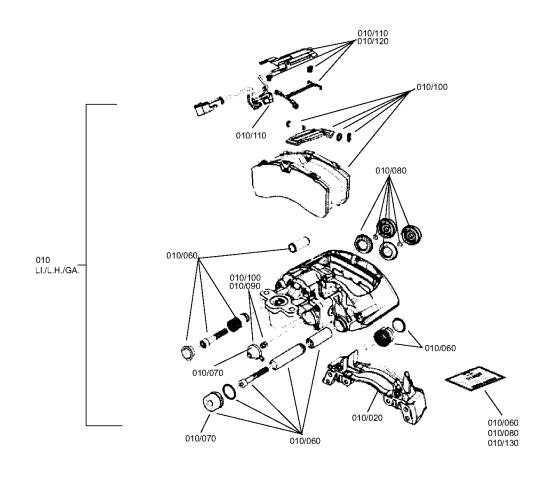


Page 2 from 3

Material number: 4472.037.417

Plant: 447211433902



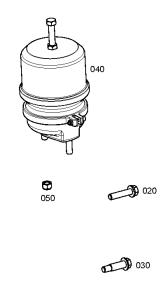


Page 3 from 3

Material number: 4472.037.417

Plant: 447211433903



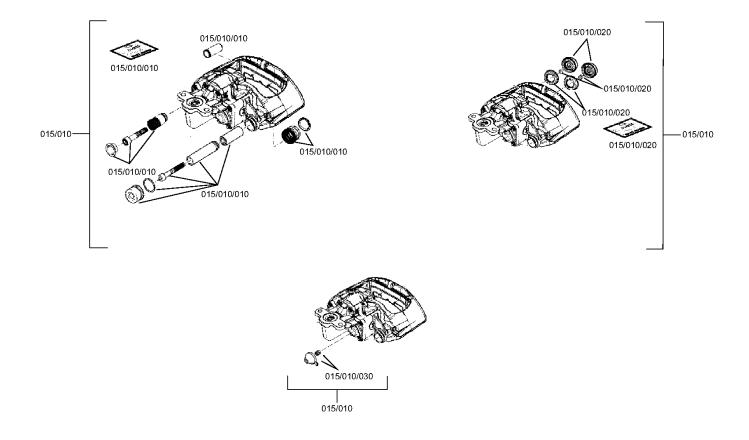


Page 1 from 3

Material number: 4472.037.417

Plant: 447211434001



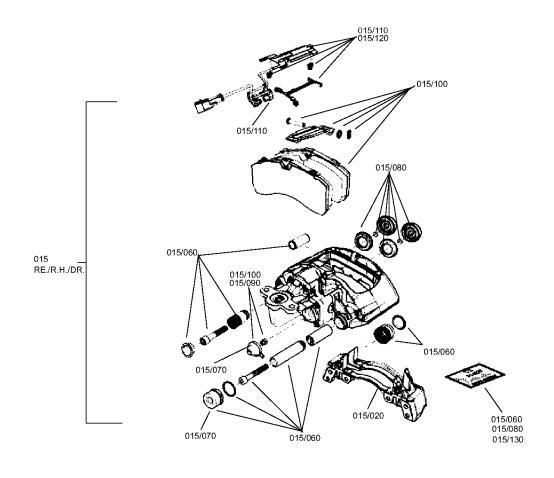


Page 2 from 3

Material number: 4472.037.417

Plant: 447211434002



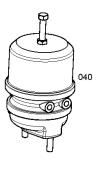


Page 3 from 3

Material number: 4472.037.417

Plant: 447211434003









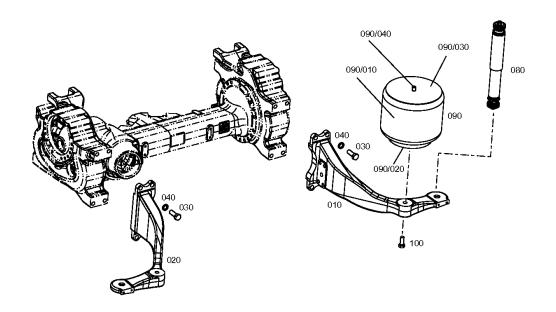


Page 1 from 1

Material number: 4472.037.417

Plant: 447214011000





Page 1 from 1

Material number: 4472.037.417

Plant: 447212400800



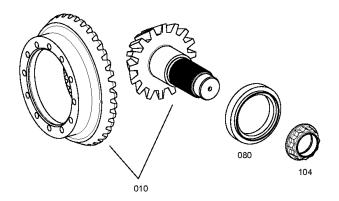


Page 1 from 1

Material number: 4472.031.737

Plant: 447211015800



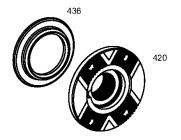


Page 1 from 1

Material number: 4472.031.737

Plant: 446010543100





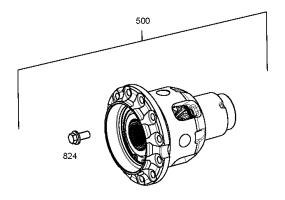
Page 1 from 1

Material number: 4472.031.737

Plant: 446110306900

Material-assembly-group-no: 4461.103.069



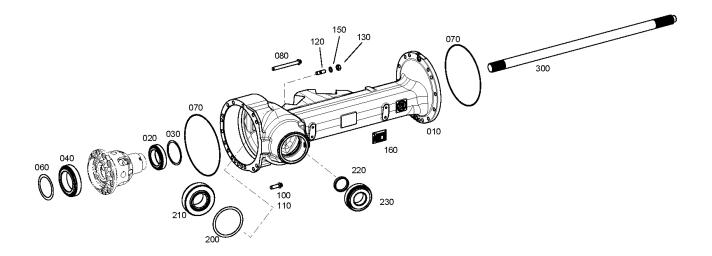


Page 1 from 1

Material number: 4472.031.737

Plant: 447211133500



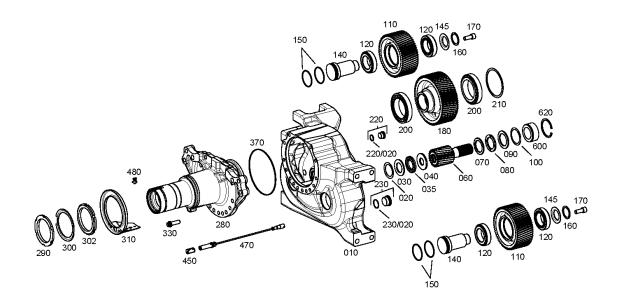


Page 1 from 1

Material number: 4472.031.737

Plant: 447211270700





Page 1 from 1

Material number: 4472.031.737

Plant: 447211270800



