

Spare Parts Catalog MT-E 3060

Material number: 4472.048.022

Current date: 27.05.2022

ZF Friedrichshafen AG Hauptverwaltung 80038 Friedrichshafen Deutschland

Telefon: +49 7541 77-0

Telefax: +49 7541 77-908000 zuständiges Werk:

www.zf.com Passau

Notes relating to the spare parts catalog

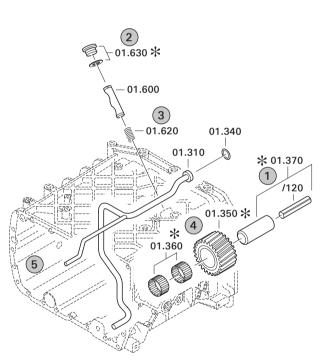


Setup of the spare parts catalog

- Cover sheet
- Tecnical Cover (only in SDM print)
- Overview of figures
- Figure
- Associated parts list
- Next figure
- Associated parts list

- ..

Figure and parts list



Overview of figures

Bildtafel Figure			Technische Info Technical info	Description (Benennung)	Menge Quantity	Einheit Unit
068.08.17	1316.170.001	AUSLEGER	WL	SHIFT TURRET	1	Stk
068.08.06	1316.170.031	DECKEL	WL*H-H *VM	COVER	1	Stk
0680814	1316.170.808	DECKEL	WL*AUSL+GEH*H-H*HF160N	COVER	1	Stk
08	1316.170.441	ANSCHLUSSTEILE	WL*NG-VORB*RG-SCHL*168N *BAJONETT	CONNECTING PARTS	1	Stk

The "gap" indicates that there is no separate graphics panel (poster) for this assembly The parts of this assembly are shown with the same mid-section number on the figure

1 Positions and subpositions

Pos.	Sachnummer Product number	Benennung (Description)		Description (Benennung)	Menge Quantity	Einheit Unit
0370	1315.201.054	RUECKLAUFBOLZEN	KPL.16S151*SG*L= 79	REV.IDLER SHAFT	1	Stk
/0120	0631.329.293	SPANNSTIFT		SLOT. PIN	1	Stk

Positions marked with "/" are the individual items of a completion For example: Position 0370 contains a centering pin with the position /0120

2 Combinations with standardized parts

		Sachnummer Product number	Benennung (Description)		Description (Benennung)	Menge Quantity	Einheit Unit
C	0630		VERSCHL.SCHR.		SCREW PLUG	1	Stk
		0636.302.067	VERSCHL.SCHR.		SCREW PLUG	1	Stk
		0634.801.249	DICHTRING	A 26 X 31	SEALING RING	1	Stk

The parts list shows the components included in the combination of standardized parts

3 Depiction of position/item number on the figure and in the parts list

01.620 - on the figure 01 relates to the assembly in which the position is included. Due to program-related reasons, it is shown on the figure.

0620 - in the parts list

Pos.	Sachnummer Product number	Benennung (Description)	Description (Benennung)	Menge Quantity	Einheit Unit
0620	0732.040.736	DRUCKFEDER	COMPRESSION SPRING	1	Stk

(4) *-Positions

Positions marked with an * are optional i.e. inclusion in the parts list is not mandatory. The following note is shown on the figure

je nach Stücklistenausführung depending on spec. number suivant la nomenclature secondo la distina base

(5) Parts, dotted display

Parts with dotted display on the figure are only used for orientation of other parts

Technical Cover

Page 1 from 2

Material number: 4472.048.022



Pos.	Information	Amendment number
	KUNDE:DOOSAN	
	IDENT-NR.:	
	QUESTIONNAIRE:	
	PROJEKT-NR.:	
	VEHICLE DATA:	
	MOBILBAGGER T18-W EXPORT	
	MOTOR: HYDROMATIK A6VM 160	
	GETRIEBE: 2 HL-290	
	DUAL TIRES: DOUBLE	
	REIFEN: 10.00X20	
	R.DYN. 0,506 M	
	RIM PITCH CIRCLE DIA: 335 MM	
	ENDGESCHWINDIGK.:9,0 / 32,0 KM/H	
	PRODUCT DESCRIPTION:	
	AXLE ARRANGEMENT: REAR AXLE	
	RATIO TOTAL: I=16,00	
	PLANETENTRIEB: I= 6,40 P3-245-45	
	BEVELGEAR SET: I= 2,50 T=35/14	
	MOUNTING: L=1100	
	FLANGE DISTANCE: L=1920	
	BRAKE:	
	LAM.BR.: HYDR: 155X235	
	LINIG DISC: 6 LUMP	
	DIFF.CARRIER:	
	SENS OF ROTATION:COUNTER CLOCKWISE	
	RING GEAR: SPIRAL DIRECTION LEFT	
	POSITION OF RING GEAR: LEFT	
	FLANGE CONN: AD=120 *LZ=8 * D=10,1	
	DIFFERENTIAL:	
	TYPE: D=500	
	BEVEL SIDE GEAR SPLINE: N 35X1,25	
	DRAWINGS:	
	SCHNITT: 4472 048 002(0)	

Technical Cover

Page 2 from 2

Material number: 4472.048.022



Pos.	Information	Amendment number
	EINBAU: 4472 648 003(0)	
	PRUEFANWEISUNG: 4472 760 021	
	ASSEMBLY INSTRUCTION:	
	RADBOLZEN MIT SCHUTZHUELSE VOR FARBE SCHUETZEN	
	KOLBENHUB 0,7 - 1,3 MM	
	AUXILIARY UNIT	
	OIL CAPACITY:	
	ACHSBRUECKE: CA.12,40L	
	PLANETENTRIEB/JE:CA 2,5 L	
	GESAMT: CA. 17,40L	
	OIL FILLING: YES	
	OIL GRADE:SPECIFICATION TE ML 05 / AXLE	
	BRAKE CONTROL: ATF-OIL/MOTOROIL 10 W	
	WEIGHT-TOTAL:KG	
	COLOUR: 5 BLACK RAL 9005	
	MISCELLANEOUS/REMARKS:	
	TYPE/ SERIAL NUMBER/ PART LIST NUMBER AND	
	OIL SPECIFICATION IN NAME PLATE	

Assembly group overview

Page 1 from 1

Material number: 4472.048.022



Picture	Pos.	Material number	Name	Quantit y	Amend. no.	Techn. Info.
4472125006 50	10	4472.125.006	INPUT	1		
4472125400 50	20	4472.125.400	INPUT	1		
4461173047 00	30	4461.173.047	DIFFERENTIAL	1		
4472126002 50	70	4472.126.002	AXLE CASING	1		
4472126404 00	80	4472.126.404	AXLE CASING	1		
4472129004 00	120	4472.129.004	HUB CARRIER	1		
4472133040 00	130	4472.133.040	OUTPUT	1		
4472133401 00	140	4472.133.401	OUTPUT	1		
4143139001 00	900	4143.139.001	TYPE PLATE	1		

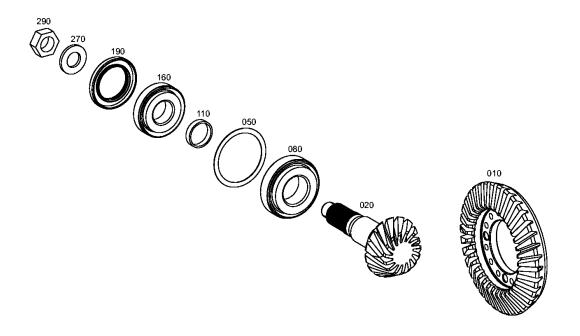
Page 1 from 1

Material number: 4472.048.022

Picture: 447212500650

Material-assembly-group-no: 4472.125.006





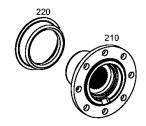
Page 1 from 1

Material number: 4472.048.022

Picture: 447212540050

Material-assembly-group-no: 4472.125.400





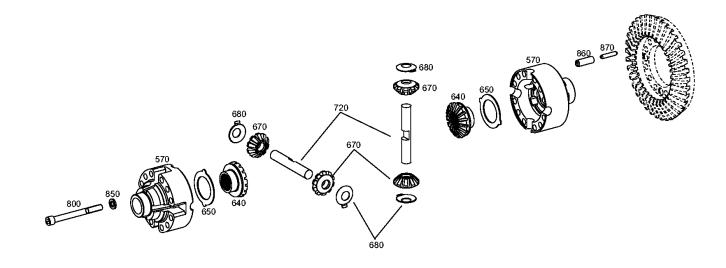
Page 1 from 1

Material number: 4472.048.022

Picture: 446117304700

Material-assembly-group-no: 4461.173.047





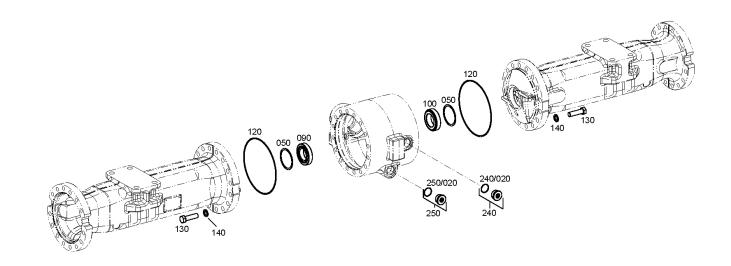
Page 1 from 1

Material number: 4472.048.022

Picture: 447212600250

Material-assembly-group-no: 4472.126.002





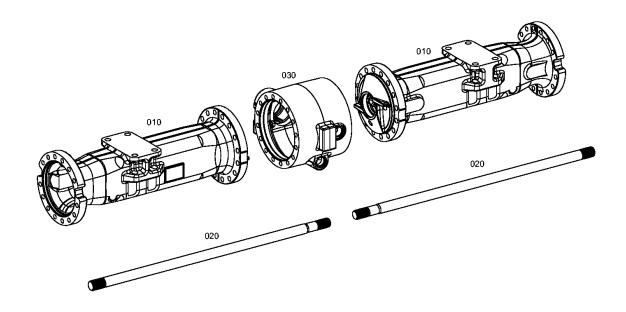
Page 1 from 1

Material number: 4472.048.022

Picture: 447212640400

Material-assembly-group-no: 4472.126.404





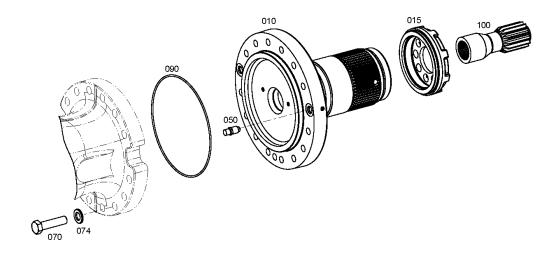
Page 1 from 1

Material number: 4472.048.022

Picture: 447212900400

Material-assembly-group-no: 4472.129.004





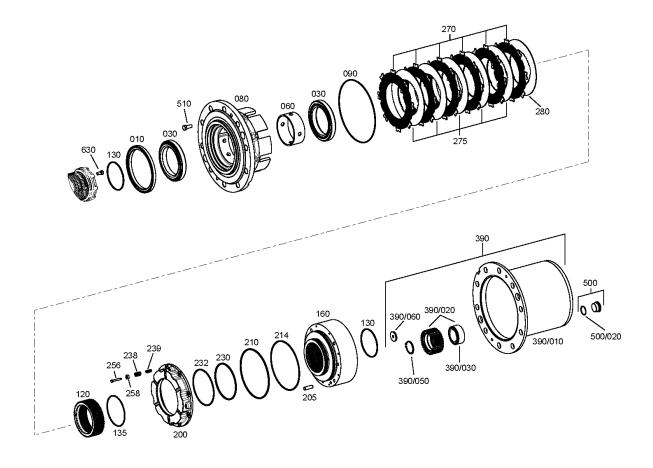
Page 1 from 1

Material number: 4472.048.022

Picture: 447213304000

Material-assembly-group-no: 4472.133.040





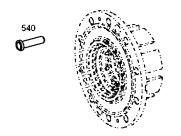
Page 1 from 1

Material number: 4472.048.022

Picture: 447213340100

Material-assembly-group-no: 4472.133.401





Page 1 from 1

Material number: 4472.048.022

Picture: 414313900100

Material-assembly-group-no: 4143.139.001



