

Spare Parts Catalog MT-E 3070 II

Material number: 4472.049.212

Current date: 14.09.2023

ZF Friedrichshafen AG Hauptverwaltung 80038 Friedrichshafen Deutschland

Telefon: +49 7541 77-0

Telefax: +49 7541 77-908000 zuständiges Werk:

www.zf.com Passau

Notes relating to the spare parts catalog

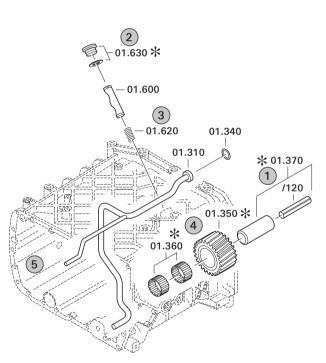


Setup of the spare parts catalog

- Cover sheet
- Tecnical Cover (only in SDM print)
- Overview of figures
- Figure
- Associated parts list
- Next figure
- Associated parts list

- ..

Figure and parts list



Overview of figures

Bildtafel Figure	Sachnummer Product number	Benennung (Description)	Technische Info Technical info	Description (Benennung)	Menge Quantity	Einheit Unit
068.08.17	1316.170.001	AUSLEGER	WL	SHIFT TURRET	1	Stk
068.08.06	1316.170.031	DECKEL	WL*H-H *VM	COVER	1	Stk
0680814	1316.170.808	DECKEL	WL*AUSL+GEH*H-H*HF160N	COVER	1	Stk
08	1316.170.441	ANSCHLUSSTEILE	WL*NG-VORB*RG-SCHL*168N *BAJONETT	CONNECTING PARTS	1	Stk

The "gap" indicates that there is no separate graphics panel (poster) for this assembly The parts of this assembly are shown with the same mid-section number on the figure

1 Positions and subpositions

Pos.	Sachnummer Product number	Benennung (Description)		Description (Benennung)	Menge Quantity	Einheit Unit
0370	1315.201.054	RUECKLAUFBOLZEN	KPL.16S151*SG*L= 79	REV.IDLER SHAFT	1	Stk
/0120	0631.329.293	SPANNSTIFT		SLOT. PIN	1	Stk

Positions marked with "/" are the individual items of a completion For example: Position 0370 contains a centering pin with the position /0120

2 Combinations with standardized parts

		Sachnummer Product number	Benennung (Description)		Description (Benennung)	Menge Quantity	Einheit Unit
C	0630		VERSCHL.SCHR.		SCREW PLUG	1	Stk
		0636.302.067	VERSCHL.SCHR.		SCREW PLUG	1	Stk
		0634.801.249	DICHTRING	A 26 X 31	SEALING RING	1	Stk

The parts list shows the components included in the combination of standardized parts

3 Depiction of position/item number on the figure and in the parts list

01.620 - on the figure 01 relates to the assembly in which the position is included. Due to program-related reasons, it is shown on the figure.

0620 - in the parts list

Pos.	Sachnummer Product number	Benennung (Description)	Description (Benennung)	Menge Quantity	Einheit Unit
0620	0732.040.736	DRUCKFEDER	COMPRESSION SPRING	1	Stk

(4) *-Positions

Positions marked with an * are optional i.e. inclusion in the parts list is not mandatory. The following note is shown on the figure

je nach Stücklistenausführung depending on spec. number suivant la nomenclature secondo la distina base

(5) Parts, dotted display

Parts with dotted display on the figure are only used for orientation of other parts

Technical Cover

Page 1 from 2

Material number: 4472.049.212



Pos.	Information	Amendment number
	CUSTOMER: HYUNDAI	
	CUSTOMER-IDENT-NO.: 81Q6-40020	
	VEHICLE DESIGNATION: R200W-7A	
	TYRE SIZE: 10.00-20	
	TYRE RADIUS DYN.: 0,515 M	
	MAX. SPEED: 33 KM/H	
	TRACK WIDTH: 1.914 MM	
	PRODUCT DESCRIPTION: ZF- MULTITRAC-AXLE	
	VEHICLE TYPE: MOBILE EXCAVATOR	
	AXLE TYPE: MT-E 3070 II	
	VERSION: RIGID	
	AXLE ARRANGEMENT: REAR AXLE	
	DIRECTION OF ROTATION: CCW	
	CROWN WHEEL POSITION: LEFT	
	SPIRAL DIRECTION: LEFT	
	T/M MOUNTING: WITHOUT	
	INPUT FLANGE: DIN 120	
	FLANGE TO FLANGE DIM.: 1.890 MM	
	AXLE INSTALLATION: SPRING PAD	
	MAIN DIFFERENTIAL: OPEN	
	AXLE RATIO: 16,000	
	PLANETARY DRIVE: P3, I=6,4	
	SERVICE BRAKE : MULTI-DISC BRAKE 235 X 155 X 6,5	
	BRAKE PORT SIZE: M14 X 1,5	
	RIM PITCH CIRCLE DIAM.: 335,00 MM	
	WHEEL CONNECTION: BOLT 10 X M22 X 1,5 X 87	
	WHEEL NUTS: WITH	
	OIL FILLING AXLE DRIVE: WITH	
	OIL - GRADE AXLE DRIVE: TE ML 05 (TITAN POWERFLUID)	
	OIL - GRADE ALLOWED: TE ML 05 C/D/E/F/G	
	PRIMER PAINT: BLACK RAL 9005	
	TYPE PLATE: ZF- STANDARD	
	PLANETARY DRIVE OIL CAP 2,50 L	

Technical Cover

Page 2 from 2

Material number: 4472.049.212



Pos.	Information	Amendment number
	AXLE HOUSING OIL CAPACI 13,00 L	
	OIL FILL QUANTITY CA: 18,00 L	
	DOCUMENTATION:	
	SECTION DRAWING: 4472.049.218	
	INSTALLATION DRAWING: 4472.649.014	
	INSTALLATION INSTRUCTIO 4472.700.067	
	TESTING INSTRUCTION: 4472 760 021	
	PAINT-FREE AREA: 4472.700.068	

Assembly group overview

Page 1 from 1

Material number: 4472.049.212



Picture	Pos.	Material number	Name	Quantit y	Amend. no.	Techn. Info.
4472125025 50	10	4472.125.025	INPUT	1		
4472125405 50	20	4472.125.405	INPUT	1		
4482040002 50	30	4482.040.002	DIFFERENTIAL 750	1		
4472126012 50	70	4472.126.012	AXLE CASING	1		
4472126443 00	80	4472.126.443	AXLE CASING	1		
4472129010 00	120	4472.129.010	HUB CARRIER	1		
4472133038 00	130	4472.133.038	OUTPUT	1		
4472133407 00	140	4472.133.407	OUTPUT	1		
4143139001 00	900	4143.139.001	TYPE PLATE	1		

Page 1 from 1

Material number: 4472.049.212

Picture: 447212502550

Material-assembly-group-no: 4472.125.025





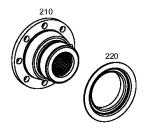
Page 1 from 1

Material number: 4472.049.212

Picture: 447212540550

Material-assembly-group-no: 4472.125.405





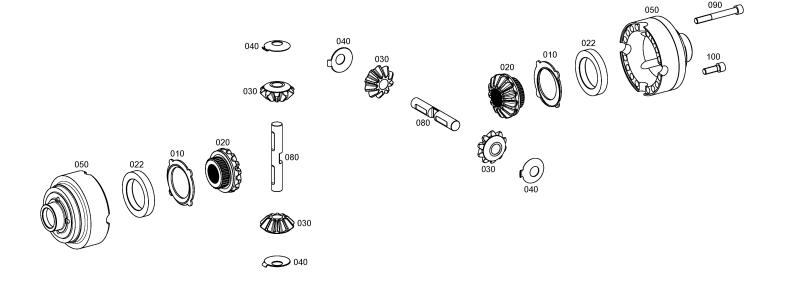
Page 1 from 1

Material number: 4472.049.212

Picture: 448204000250

Material-assembly-group-no: 4482.040.002





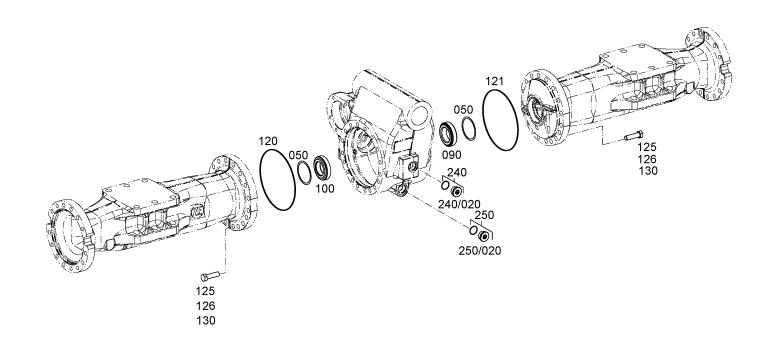
Page 1 from 1

Material number: 4472.049.212

Picture: 447212601250

Material-assembly-group-no: 4472.126.012





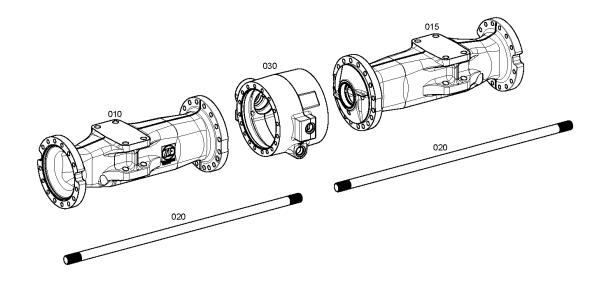
Page 1 from 1

Material number: 4472.049.212

Picture: 447212644300

Material-assembly-group-no: 4472.126.443





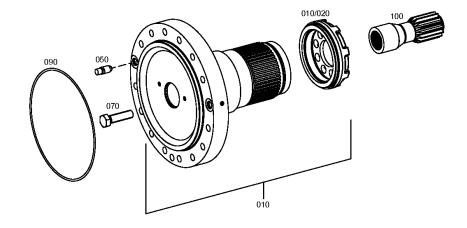
Page 1 from 1

Material number: 4472.049.212

Picture: 447212901000

Material-assembly-group-no: 4472.129.010





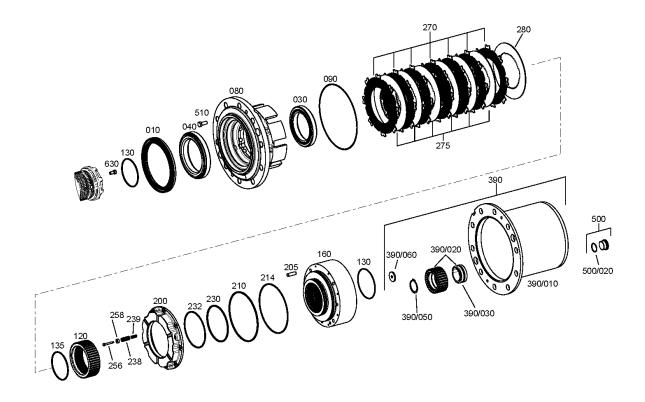
Page 1 from 1

Material number: 4472.049.212

Picture: 447213303800

Material-assembly-group-no: 4472.133.038





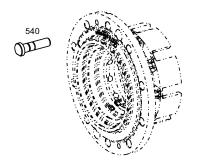
Page 1 from 1

Material number: 4472.049.212

Picture: 447213340700

Material-assembly-group-no: 4472.133.407





Page 1 from 1

Material number: 4472.049.212

Picture: 414313900100

Material-assembly-group-no: 4143.139.001



