

Spare Parts Catalog MS-E 3060

Material number: 4472.098.011

Current date: 16.08.2022

ZF Friedrichshafen AG Hauptverwaltung 80038 Friedrichshafen Deutschland

Telefon: +49 7541 77-0

Telefax: +49 7541 77-908000 zuständiges Werk:

www.zf.com Passau

Notes relating to the spare parts catalog

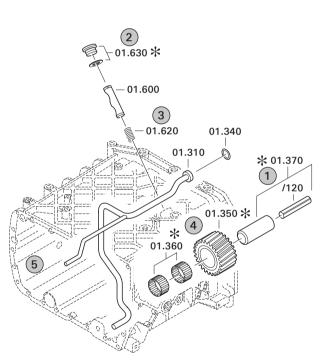


Setup of the spare parts catalog

- Cover sheet
- Tecnical Cover (only in SDM print)
- Overview of figures
- Figure
- Associated parts list
- Next figure
- Associated parts list

- ..

Figure and parts list



Overview of figures

Bildtafel Figure	Sachnummer Product number	Benennung (Description)	Technische Info Technical info	Description (Benennung)	Menge Quantity	Einheit Unit
068.08.17	1316.170.001	AUSLEGER	WL	SHIFT TURRET	1	Stk
068.08.06	68.08.06 1316.170.031 DECKEL		WL*H-H *VM	COVER	1	Stk
0680814	1316.170.808	DECKEL	WL*AUSL+GEH*H-H*HF160N	COVER	1	Stk
08	1316.170.441	ANSCHLUSSTEILE	WL*NG-VORB*RG-SCHL*168N *BAJONETT	CONNECTING PARTS	1	Stk

The "gap" indicates that there is no separate graphics panel (poster) for this assembly The parts of this assembly are shown with the same mid-section number on the figure

1 Positions and subpositions

Pos.	Sachnummer Product number	Benennung (Description)		Description (Benennung)	Menge Quantity	Einheit Unit
0370	1315.201.054	RUECKLAUFBOLZEN	KPL.16S151*SG*L= 79	REV.IDLER SHAFT	1	Stk
/0120	0631.329.293	SPANNSTIFT		SLOT. PIN	1	Stk

Positions marked with "/" are the individual items of a completion For example: Position 0370 contains a centering pin with the position /0120

2 Combinations with standardized parts

		Sachnummer Product number	Benennung (Description)		Description (Benennung)	Menge Quantity	Einheit Unit
(0630		VERSCHL.SCHR.		SCREW PLUG	1	Stk
		0636.302.067	VERSCHL.SCHR.		SCREW PLUG	1	Stk
		0634.801.249	DICHTRING	A 26 X 31	SEALING RING	1	Stk

The parts list shows the components included in the combination of standardized parts

3 Depiction of position/item number on the figure and in the parts list

01.620 - on the figure 01 relates to the assembly in which the position is included. Due to program-related reasons, it is shown on the figure.

0620 - in the parts list

Pos.	Sachnummer Product number	Benennung (Description)	Technische Info Technical info	Description (Benennung)	Menge Quantity	Einheit Unit
0620	0732.040.736	DRUCKFEDER		COMPRESSION SPRING	1	Stk

(4) *-Positions

Positions marked with an * are optional i.e. inclusion in the parts list is not mandatory. The following note is shown on the figure

je nach Stücklistenausführung depending on spec. number suivant la nomenclature secondo la distina base

(5) Parts, dotted display

Parts with dotted display on the figure are only used for orientation of other parts

Technical Cover

Page 1 from 2

Material number: 4472.098.011



KUNDE:VOLVO-KONZ	
IDENT ND. 1420 COC	
IDENT-NR: 1438 5095	
APPROVAL:	
QUESTIONNAIRE:	
PROJECT-NO.:	
, ,	
TYP/GROESSE: D 500	
	QUESTIONNAIRE:

Technical Cover

Page 2 from 2

Material number: 4472.098.011



Pos.	Information	Amendment number
	BEVEL SIDE GEAR SPLINE: N 35X1,25	
	DRAWINGS:	
	SCHNITT: 4472 098 002()	
	EINBAU: 4472 698 007	
	PRUEFANWEISUNG: 4472 760 021	
	ASSEMBLY INSTRUCTION:	
	LENKEINSCHLAG: 31 GRAD - 1 GRAD	
	VORSPUR: +/- 1MM BEI 330MM MESSSCHENKELLAENGE	
	RADBOLZEN MIT SCHUTZHUELSE VOR FARBE SCHUETZEN	
	KOLBENHUB 0,7 - 1,3 MM	
	AUXILIARY UNIT	
	OIL CAPACITY:	
	AXLE: CA. 9,50L	
	PLANETENTRIEB/JE:CA. 2,50L	
	GESAMT: CA. 14,50L	
	OIL FILLING: YES	
	OIL GRADE:SPECIFICATION TE ML 05 / AXLE	
	BRAKE CONTROL: ATF-OIL/MOTOROIL 10 W	
	WEIGHT-TOTAL:KG	
	COLOR: VOLVO VCE GREY	
	MISCELLANEOUS/REMARKS:	
	SWINGING AXLE SUSPENSION	

Assembly group overview

Page 1 from 1

Material number: 4472.098.011



Picture	Pos.	Material number	Name	Quantit y	Amend. no.	Techn. Info.
	390	4472.231.014	PLANET CARRIER	2		
4472125006 00	10	4472.125.006	INPUT	1		
4472125400 00	20	4472.125.400	INPUT	1		
4461173047 50	30	4461.173.047	DIFFERENTIAL	1		
4472126002 00	70	4472.126.002	AXLE CASING	1		
4472126409 00	80	4472.126.409	AXLE CASING	1		
4472128006 00	90	4472.128.006	JOINT HOUSING	1		
4472128401 00	100	4472.128.401	JOINT HOUSING	1		
4472134002 00	150	4472.134.002	STEERING	1		
4472133040 00	130	4472.133.040	OUTPUT	1		
4472133401 00	140	4472.133.401	OUTPUT	1		
4143139001 00	900	4143.139.001	TYPE PLATE	1		
4472298160 00	KIT	4472.298.160	JOINT HOUSING	1		
4472298161 00	KIT	4472.298.161	JOINT HOUSING	1		
	KIT	4472.298.208	JOINT HOUSING	1		
	KIT	4472.298.209	JOINT HOUSING	1		
	KIT	4472.298.228	JOINT HOUSING	1		
	KIT	4472.298.229	JOINT HOUSING	1		

Parts list

Page 1 from 1

Material number: 4472.098.011

Material-assembly-group-no: 4472.231.014



		Pos.	Material number	Customer material	Name	Quantity	ME	Amend. no.	Techn. Info.	Rep kit	Alternative material
÷	<i>[</i>]	10	4472.348.089		PLANET CARRIER	1					
	7	20	4472.348.054		PLANETARY GEAR				D93_B45_Z31_mn3_A1		4475.298.060
Ė	<i>?</i>	30	0750.118.494		CYLINDER ROLLER BEARING	3			50,000X72,100X31,000		
	<i>[</i>		0630.501.035		RETAINING RING	3			50X2		
÷	₹	60	4475.319.254		THRUST WASHER	1					
F	<i>[</i> 2	20	4475.298.060		PLANETARY GEAR	3					

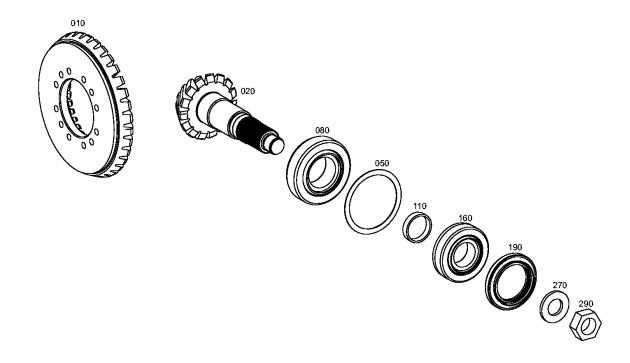
Page 1 from 1

Material number: 4472.098.011

Picture: 447212500600

Material-assembly-group-no: 4472.125.006





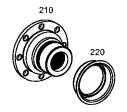
Page 1 from 1

Material number: 4472.098.011

Picture: 447212540000

Material-assembly-group-no: 4472.125.400





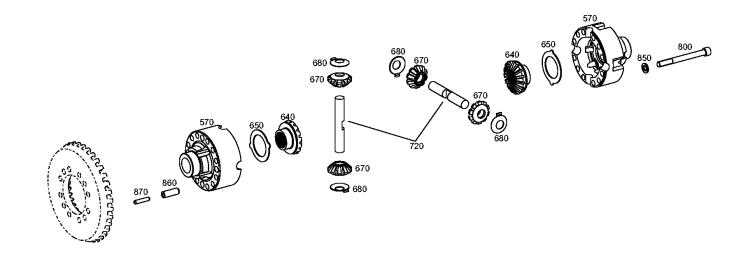
Page 1 from 1

Material number: 4472.098.011

Picture: 446117304750

Material-assembly-group-no: 4461.173.047





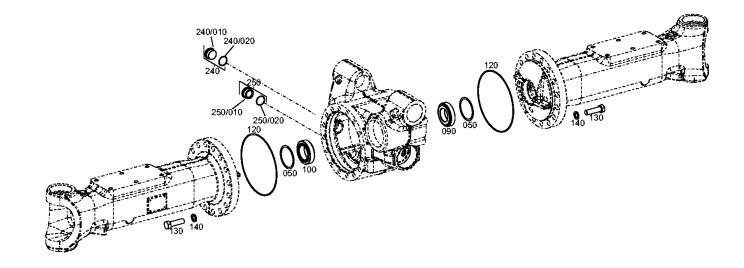
Page 1 from 1

Material number: 4472.098.011

Picture: 447212600200

Material-assembly-group-no: 4472.126.002





Page 1 from 1

Material number: 4472.098.011

Picture: 447212640900

Material-assembly-group-no: 4472.126.409



4472 126 409 00 450 450/010 **5**70 550/030

550/010

[©] All rights reserved by ZF Friedrichshafen AG, even in the event of applications for copyright. We hold all rights of disposal, such as the right to copy and disseminate. All rights reserved. 16.08.2022 For information only, not subject to the amendment service.

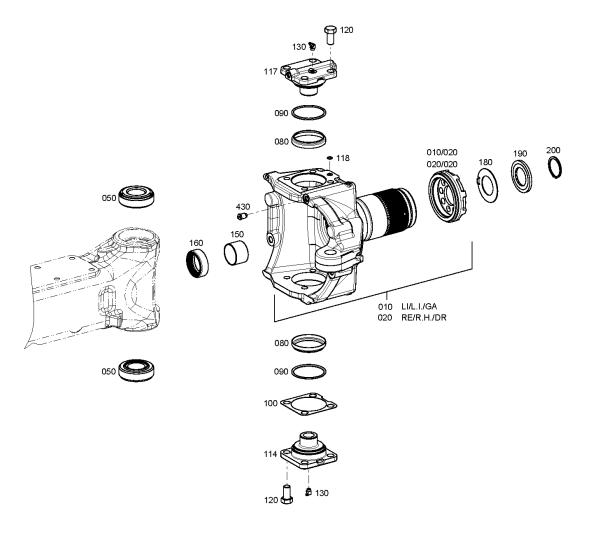
Page 1 from 1

Material number: 4472.098.011

Picture: 447212800600

Material-assembly-group-no: 4472.128.006





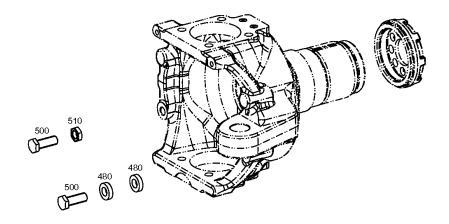
Page 1 from 1

Material number: 4472.098.011

Picture: 447212840100

Material-assembly-group-no: 4472.128.401





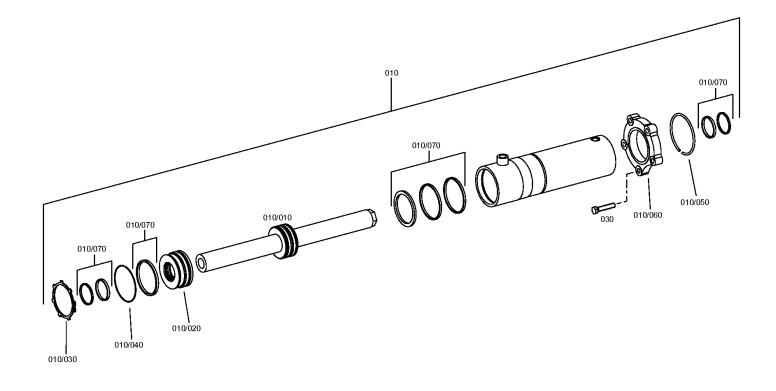
Page 1 from 1

Material number: 4472.098.011

Picture: 447213400200

Material-assembly-group-no: 4472.134.002





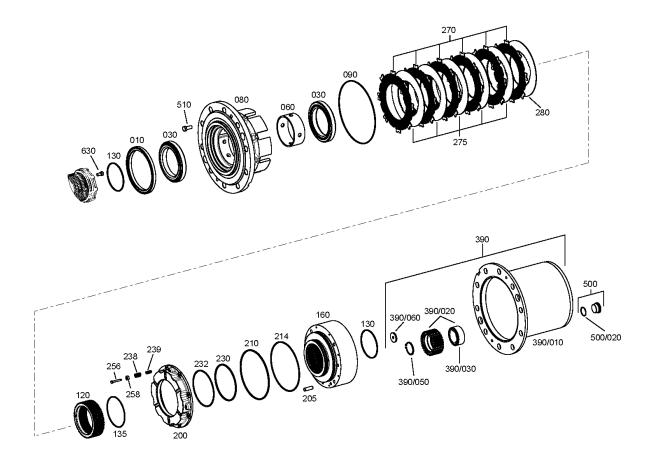
Page 1 from 1

Material number: 4472.098.011

Picture: 447213304000

Material-assembly-group-no: 4472.133.040





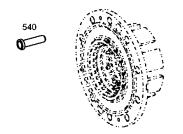
Page 1 from 1

Material number: 4472.098.011

Picture: 447213340100

Material-assembly-group-no: 4472.133.401





Page 1 from 1

Material number: 4472.098.011

Picture: 414313900100

Material-assembly-group-no: 4143.139.001





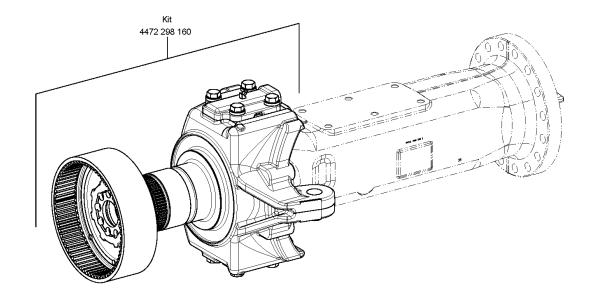
Page 1 from 1

Material number: 4472.098.011

Picture: 447229816000

Material-assembly-group-no: 4472.298.160





Page 1 from 1

Material number: 4472.098.011

Picture: 447229816100

Material-assembly-group-no: 4472.298.161



