

Spare Parts Catalog MS-E 3070 II

Material number: 4472.099.269

Current date: 26.04.2023

ZF Friedrichshafen AG Hauptverwaltung 80038 Friedrichshafen Deutschland

Telefon: +49 7541 77-0

Telefax: +49 7541 77-908000 zuständiges Werk:

www.zf.com Passau

Notes relating to the spare parts catalog

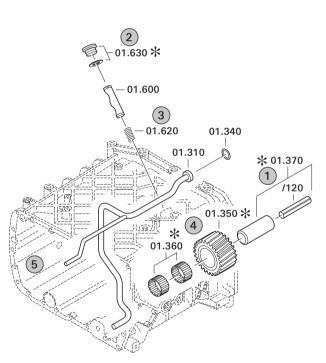


Setup of the spare parts catalog

- Cover sheet
- Tecnical Cover (only in SDM print)
- Overview of figures
- Figure
- Associated parts list
- Next figure
- Associated parts list

- ..

Figure and parts list



Overview of figures

Bildtafel Figure			Technische Info Technical info	Description (Benennung)	Menge Quantity	Einheit Unit
068.08.17	1316.170.001	AUSLEGER	WL	SHIFT TURRET	1	Stk
068.08.06	1316.170.031	DECKEL	WL*H-H *VM	COVER	1	Stk
0680814	1316.170.808	DECKEL	WL*AUSL+GEH*H-H*HF160N	COVER	1	Stk
08	1316.170.441	ANSCHLUSSTEILE	WL*NG-VORB*RG-SCHL*168N *BAJONETT	CONNECTING PARTS	1	Stk

The "gap" indicates that there is no separate graphics panel (poster) for this assembly The parts of this assembly are shown with the same mid-section number on the figure

1 Positions and subpositions

Pos.	Sachnummer Product number	Benennung (Description)		Description (Benennung)	Menge Quantity	Einheit Unit
0370	1315.201.054	RUECKLAUFBOLZEN	KPL.16S151*SG*L= 79	REV.IDLER SHAFT	1	Stk
/0120	0631.329.293	SPANNSTIFT		SLOT. PIN	1	Stk

Positions marked with "/" are the individual items of a completion For example: Position 0370 contains a centering pin with the position /0120

2 Combinations with standardized parts

		Sachnummer Product number	Benennung (Description)		Description (Benennung)	Menge Quantity	Einheit Unit
(0630		VERSCHL.SCHR.		SCREW PLUG	1	Stk
		0636.302.067	VERSCHL.SCHR.		SCREW PLUG	1	Stk
		0634.801.249	DICHTRING	A 26 X 31	SEALING RING	1	Stk

The parts list shows the components included in the combination of standardized parts

3 Depiction of position/item number on the figure and in the parts list

01.620 - on the figure 01 relates to the assembly in which the position is included. Due to program-related reasons, it is shown on the figure.

0620 - in the parts list

Pos.	Sachnummer Product number	Benennung (Description)	Description (Benennung)	Menge Quantity	Einheit Unit
0620	0732.040.736	DRUCKFEDER	COMPRESSION SPRING	1	Stk

(4) *-Positions

Positions marked with an * are optional i.e. inclusion in the parts list is not mandatory. The following note is shown on the figure

je nach Stücklistenausführung depending on spec. number suivant la nomenclature secondo la distina base

(5) Parts, dotted display

Parts with dotted display on the figure are only used for orientation of other parts

Technical Cover

Page 1 from 2

Material number: 4472.099.269



Pos.	Information	Amendment number
	VEHICLE DATA:	
	CUSTOMER: VOLVO-KOREA	
	VEHICLE DESIGNATION: EW205	
	TYRE SIZE: 10.00-20	
	TYRE RADIUS DYN.: 0,513 M	
	MAX. SPEED: 36,00 KM/H	
	TRACK WIDTH: 1.914 MM	
	PRODUCT DESCRIPTION: ZF- MULTISTEER- AXLE	
	VEHICLE TYPE: MOBILE EXCAVATOR	
	AXLE TYPE: MS-E 3070 II	
	PRODUCTION LOCATION: PASSAU	
	VERSION: STEERABLE	
	AXLE ARRANGEMENT: FRONT AXLE	
	DIRECTION OF ROTATION: CW	
	CROWN WHEEL POSITION: LEFT	
	SPIRAL DIRECTION: LEFT	
	T/M MOUNTING: WITHOUT	
	INPUT FLANGE: DIN 120	
	FLANGE TO FLANGE DIM.: 1.890 MM	
	AXLE INSTALLATION: ABOVE CENTER PIVOT W. BUSHING	
	MAIN DIFFERENTIAL: OPEN	
	AXLE RATIO: 16,000	
	STEERING CYLINDER SIZE: 100 X 50	
	MAX STEERING ANGLE: 35 GRAD	
	PORT POSITION: CCW 87°	
	PORT SIZE: M 18 X 1,5	
	STEERING PRESSURE: 180 BAR	
	STEERING VERSION: PIVOT HOUSING STANDARD	
	PLANETARY DRIVE: P3, I=6,4	
	SERVICE BRAKE : MULTI-DISC BRAKE 235X155X6,5	
	BRAKE PORT SIZE: M14 X 1,5	
	BRAKEBREATHER: TRACK ROD SIDE	
	HUB SEAL: CASSETTE RING	

Technical Cover

Page 2 from 2

Material number: 4472.099.269



Pos.	Information	Amendment number
	RIM PITCH CIRCLE DIAM.: 335,00 MM	
	WHEEL CONNECTION: BOLT 10 X M22 X 1,5 X 87	
	WHEEL NUTS: WITHOUT	
	OIL FILLING AXLE DRIVE: WITH	
	OIL - GRADE AXLE DRIVE: TE ML 05	
	PAINTING: 1-COAT FINISH	
	COLOR: VOLVO VCE GREY ONE COAT	
	TYPE PLATE: VOLVO	
	AXLE BREATHER: NOT REQUIRED	
	TRAVERSE: REUSABLE FRAME WITHOUT HL	
	PLANETARY DRIVE OIL CAPACITY: 2,50 L	
	AXLE HOUSING OIL CAPACITY: 9,60 L	
	OIL FILL QUANTITY CA: 14,60 L	
	DOCUMENTATION:	
	SECTION DRAWING: 4472.099.240	
	INSTALLATION DRAWING: 4472.699.020	
	INSTALLATION INSTRUCTION: 4472.700.067	
	TESTING INSTRUCTION: 4472 760 021	
	PAINT-FREE AREA: 4472.700.068	
	PERFORMANCE CALCULATION: 4143.701.672	
	BRAKE CALCULATION: 4472.716.468	

Assembly group overview

Page 1 from 1

Material number: 4472.099.269



Picture	Pos.	Material number	Name	Quantit y	Amend. no.	Techn. Info.
4472125025 00	10	4472.125.025	INPUT	1		
4472125405 00	20	4472.125.405	INPUT	1		
4482040002 00	30	4482.040.002	DIFFERENTIAL 750	1		
4472126012 00	70	4472.126.012	AXLE CASING	1		
4472126462 00	80	4472.126.462	AXLE CASING	1		
4472128024 00	90	4472.128.024	JOINT HOUSING	1		
4472128400 00	100	4472.128.400	JOINT HOUSING	1		
4472134006 00	150	4472.134.006	STEERING	1		
4472133047 00	130	4472.133.047	OUTPUT	1		
4472133407 00	140	4472.133.407	OUTPUT	1		
4143139005 00	800	4143.139.005	TYPE PLATE	1		

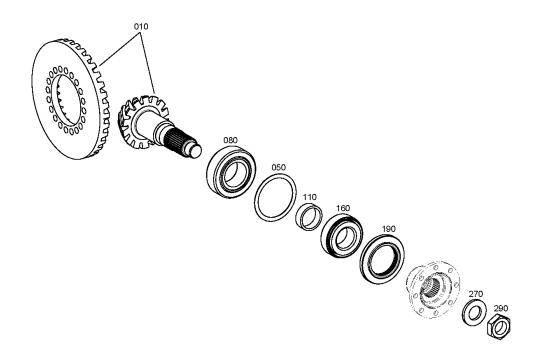
Page 1 from 1

Material number: 4472.099.269

Picture: 447212502500

Material-assembly-group-no: 4472.125.025





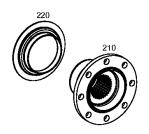
Page 1 from 1

Material number: 4472.099.269

Picture: 447212540500

Material-assembly-group-no: 4472.125.405





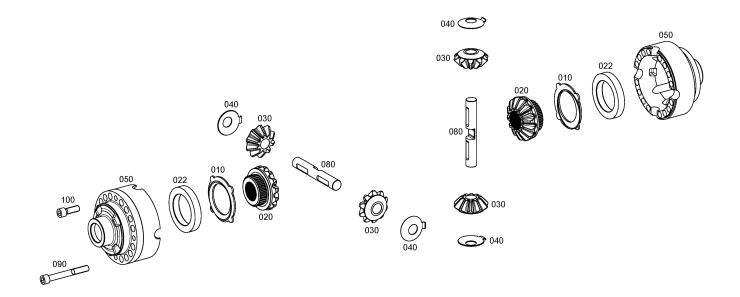
Page 1 from 1

Material number: 4472.099.269

Picture: 448204000200

Material-assembly-group-no: 4482.040.002





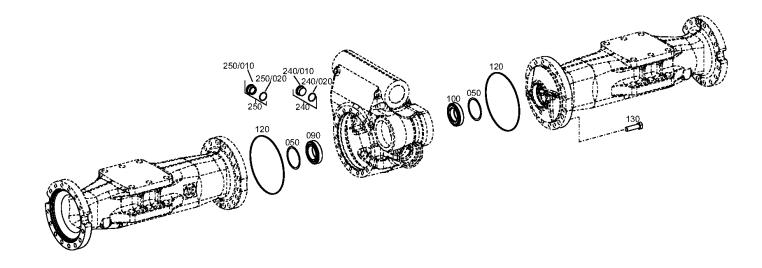
Page 1 from 1

Material number: 4472.099.269

Picture: 447212601200

Material-assembly-group-no: 4472.126.012





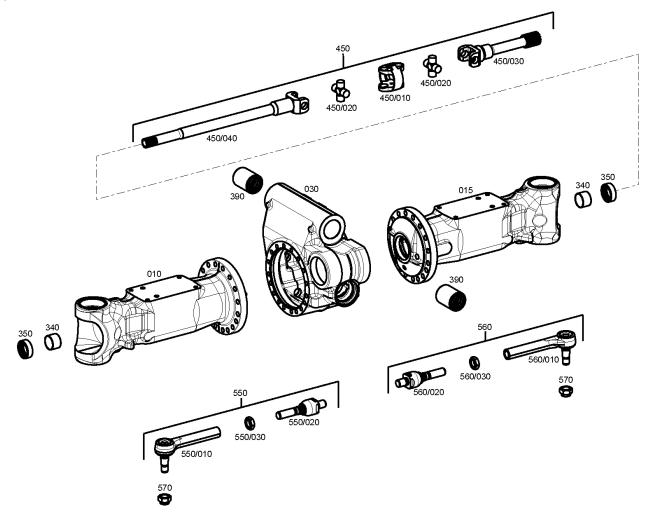
Page 1 from 1

Material number: 4472.099.269

Picture: 447212646200

Material-assembly-group-no: 4472.126.462





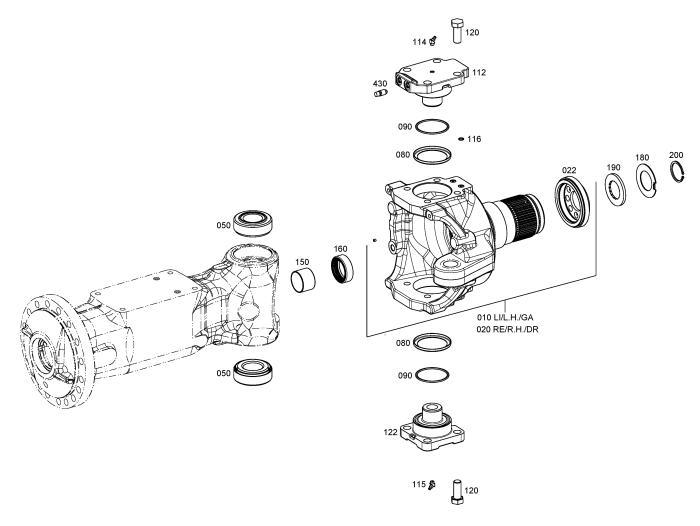
Page 1 from 1

Material number: 4472.099.269

Picture: 447212802400

Material-assembly-group-no: 4472.128.024





[©] All rights reserved by ZF Friedrichshafen AG, even in the event of applications for copyright. We hold all rights of disposal, such as the right to copy and disseminate. All rights reserved. 26.04.2023 For information only, not subject to the amendment service.

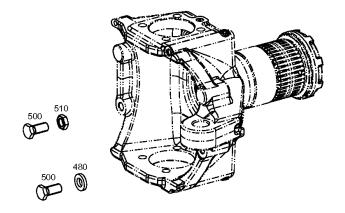
Page 1 from 1

Material number: 4472.099.269

Picture: 447212840000

Material-assembly-group-no: 4472.128.400





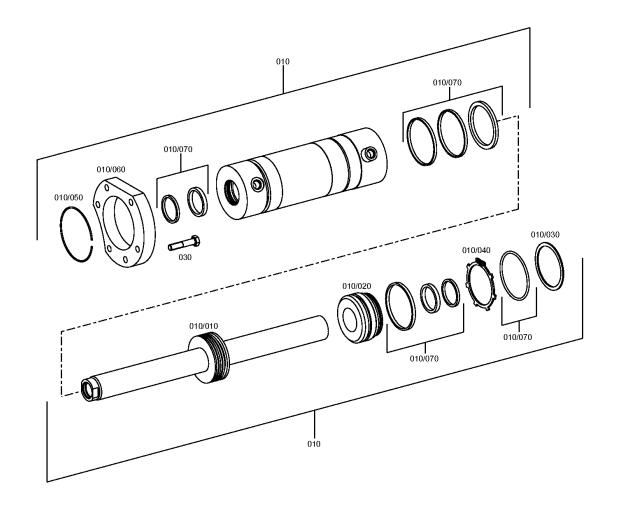
Page 1 from 1

Material number: 4472.099.269

Picture: 447213400600

Material-assembly-group-no: 4472.134.006





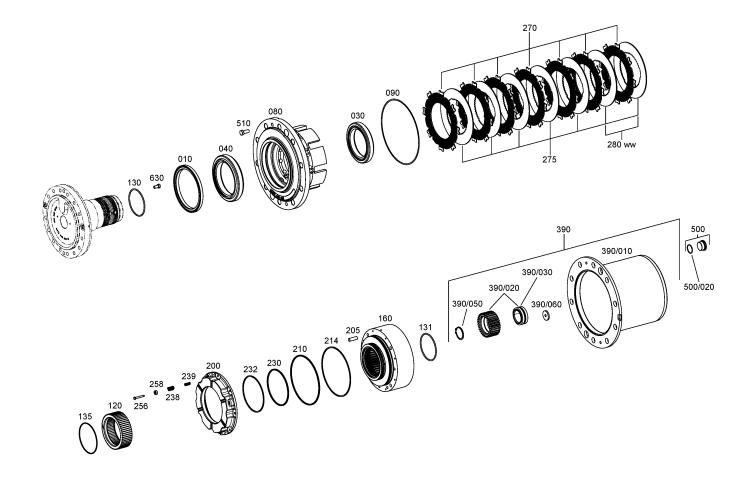
Page 1 from 1

Material number: 4472.099.269

Picture: 447213304700

Material-assembly-group-no: 4472.133.047





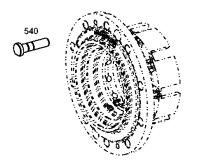
Page 1 from 1

Material number: 4472.099.269

Picture: 447213340700

Material-assembly-group-no: 4472.133.407





Page 1 from 1

Material number: 4472.099.269

Picture: 414313900500

Material-assembly-group-no: 4143.139.005



