

Spare Parts Catalog STARRACHSE

Material number: 4474.004.172

Current date: 07.11.2000

ZF Friedrichshafen AG Hauptverwaltung 80038 Friedrichshafen Deutschland

Telefon: +49 7541 77-0

Telefax: +49 7541 77-908000 zuständiges Werk:

www.zf.com Passau

Notes relating to the spare parts catalog

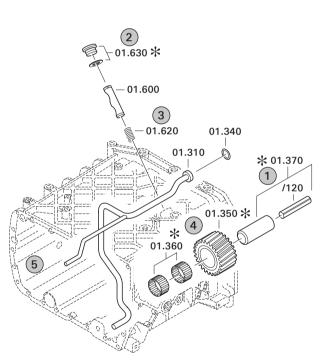


Setup of the spare parts catalog

- Cover sheet
- Tecnical Cover (only in SDM print)
- Overview of figures
- Figure
- Associated parts list
- Next figure
- Associated parts list

- ..

Figure and parts list



Overview of figures

Bildtafel Figure			Technische Info Technical info	Description (Benennung)	Menge Quantity	Einheit Unit
068.08.17	1316.170.001	AUSLEGER	WL	SHIFT TURRET	1	Stk
068.08.06	1316.170.031	DECKEL	WL*H-H *VM	COVER	1	Stk
0680814	1316.170.808	DECKEL	WL*AUSL+GEH*H-H*HF160N	COVER	1	Stk
08	1316.170.441	ANSCHLUSSTEILE	WL*NG-VORB*RG-SCHL*168N *BAJONETT	CONNECTING PARTS	1	Stk

The "gap" indicates that there is no separate graphics panel (poster) for this assembly The parts of this assembly are shown with the same mid-section number on the figure

1 Positions and subpositions

Pos.	Sachnummer Product number	Benennung (Description)		Description (Benennung)	Menge Quantity	Einheit Unit
0370	1315.201.054	RUECKLAUFBOLZEN	KPL.16S151*SG*L= 79	REV.IDLER SHAFT	1	Stk
/0120	0631.329.293	SPANNSTIFT		SLOT. PIN	1	Stk

Positions marked with "/" are the individual items of a completion For example: Position 0370 contains a centering pin with the position /0120

2 Combinations with standardized parts

		Sachnummer Product number	Benennung (Description)		Description (Benennung)	Menge Quantity	Einheit Unit
C	0630		VERSCHL.SCHR.		SCREW PLUG	1	Stk
		0636.302.067	VERSCHL.SCHR.		SCREW PLUG	1	Stk
		0634.801.249	DICHTRING	A 26 X 31	SEALING RING	1	Stk

The parts list shows the components included in the combination of standardized parts

3 Depiction of position/item number on the figure and in the parts list

01.620 - on the figure 01 relates to the assembly in which the position is included. Due to program-related reasons, it is shown on the figure.

0620 - in the parts list

Pos.	Sachnummer Product number	Benennung (Description)	Description (Benennung)	Menge Quantity	Einheit Unit
0620	0732.040.736	DRUCKFEDER	COMPRESSION SPRING	1	Stk

(4) *-Positions

Positions marked with an * are optional i.e. inclusion in the parts list is not mandatory. The following note is shown on the figure

je nach Stücklistenausführung depending on spec. number suivant la nomenclature secondo la distina base

(5) Parts, dotted display

Parts with dotted display on the figure are only used for orientation of other parts

Technical Cover

Page 1 from 2

Material number: 4474.004.172



Pos.	Information	Amendment number
	KUNDE:HANOMAG	
	IDENT-NR:42Y-23-H0100	
	QUESTIONNAIRE:	
	WITHOUT	
	PROJEKT-NR.:29973	
	VEHICLE DATA:	
	RADLADER WA270-3H (40F)	
	MOTOR: CUMMINS 6BT 5,9 C	
	MOTORLEISTUNG: P=110 KW BEI N=2200 UPM	
	DREHMOMENT: T= 590 NM BEI N=1400 UPM	
	GEAR: ZF 4WG-150	
	TYRES: SINGLE	
	REIFEN: 555/70-R 24 EM	
	RIM PITCH CIRCLE DIA: 425 MM	
	V-MAX: 38,00KM	
	PRODUCT DESCRIPTION:	
	AXLE ARRANGEMENT: REAR AXLE	
	RATIO TOTAL: I=20,21	
	PLANETARY DRIVE:1=6,35 P3-320-50	
	BEVELGEAR SET: I= 3,18 T=35/11	
	MOUNTING: CENTRAL	
	FLANGE DISTANCE: L=1940	
	WHEEL TRACK: L=1900	
	BRAKE:	
	MULTDISC BRAKE HYDR.: 277X186	
	PARKING BRAKE: WITHOUT	
	LINING DISC: 3 PIECES	
	BREMSBERECHNUNG: 4474 716 070	
	DIFF.CARRIER:	
	TYPE: CK	
	SENS OF ROTATION:COUNTER CLOCKWISE	
	RING GEAR: SPIRAL DIRECTION LEFT	
	POSITION OF RING GEAR: LEFT	

Technical Cover

Page 2 from 2

Material number: 4474.004.172



Pos.	Information	Amendment number
	FLANGE POS.BEVEL DRIVE: MIDDLE	
	FLANGE MECH.6C	
	LIMITED-SLIP DIFFERENTIAL	
	TYPE: DL 1200	
	BEVEL SIDE GEAR SPLINE: N 42X1,25	
	BLOCKAGE EFFECT: 45%	
	DRAWINGS:	
	SCHNITT: 4474 004 173(0)	
	EINBAU: 4474 604 037(0)	
	TEST SPECIFICATION: 4474 760 003(3)	
	EINBAUUEBERPRUEFUNG: 603 4642 030	
	TEST SPECIFICATION: 4474 760 003(2)	
	ASSEMBLY INSTRUCTION:	
	SPRING SEAT,RIM FACE TO GREASE BEFORE SPRAYING	
	PISTON STROKE 2,4-2,8 MM	
	SETTING INSTRUCTION PISTON STROKE 4474 700 002	
	TYPBEZEICHNUNG AP-408/CK IN TYPENSCHILD EINSCHLAGEN	
	ABDECKSCH.4464 306 131,EINSEITIG M.FETT BESTREICHEN,	
	AN FELGENANLAGEFLAECHE ANBRINGEN	
	RENOLIT MP 735 NR.0671 190 008	
	RADBOLZEN MIT SCHUTZHUELSE 0501 311 817 ABDECKEN	
	OIL CAPACITY:	
	AXLE: CA.16,OOL	
	PLANETARY DRIVE: APPR. 5,50L	
	TOTAL: 27,00L	
	OIL FILLING: YES	
	OIL SPECIFICATION:SAE 90 LS SPEZ.MIL-L 2105 D	
	BRAKE CONTROL: ATF-OIL/MOTOROIL 10 W	
	WEIGHT: 680KG	
	COLOR: 2 YELLOW RAL 1006	
	PACKING:	
	MISCELLANEOUS/REMARKS:	

Assembly group overview

Page 1 from 1

Material number: 4474.004.172



Picture	Pos.	Material number	Name	Quantit y	Amend. no.	Techn. Info.
	10	4460.005.264	AXLE INSERT	1		
4474101039 01		4474.101.064	AXLE CASING	1		
4474101039 02	30	4474.101.543	AXLE CASING	1		
4474102169 00	40	4474.102.169	OUTPUT	1		
4474102021 02	50	4474.102.447	OUTPUT	1		

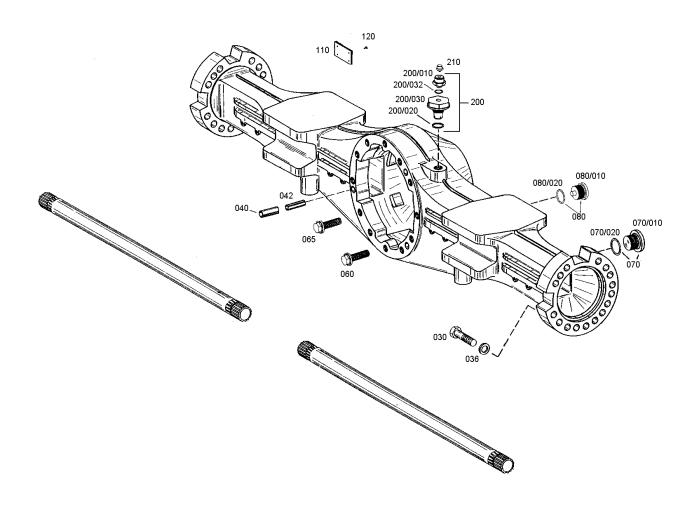
Page 1 from 1

Material number: 4474.004.172

Picture: 447410103901

Material-assembly-group-no: 4474.101.064





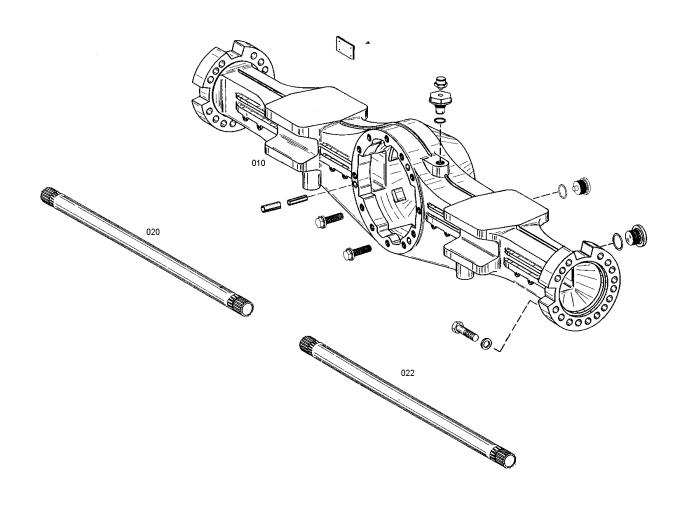
Page 1 from 1

Material number: 4474.004.172

Picture: 447410103902

Material-assembly-group-no: 4474.101.543





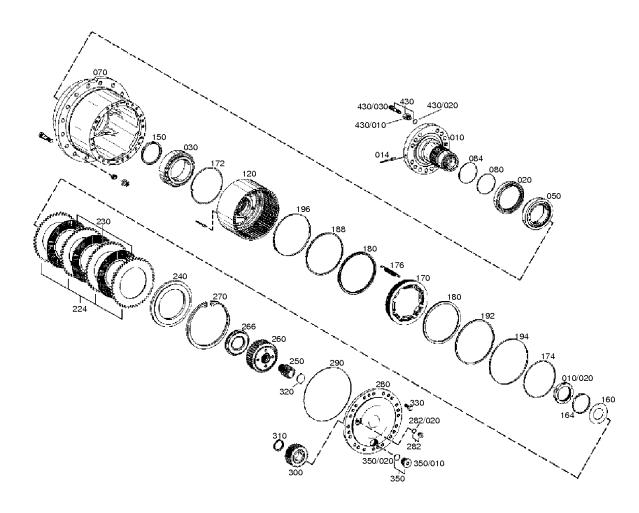
Page 1 from 1

Material number: 4474.004.172

Picture: 447410216900

Material-assembly-group-no: 4474.102.169





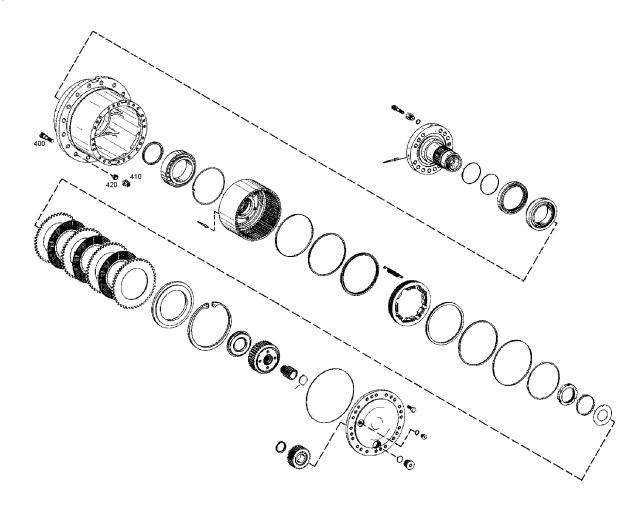
Page 1 from 1

Material number: 4474.004.172

Picture: 447410202102

Material-assembly-group-no: 4474.102.447





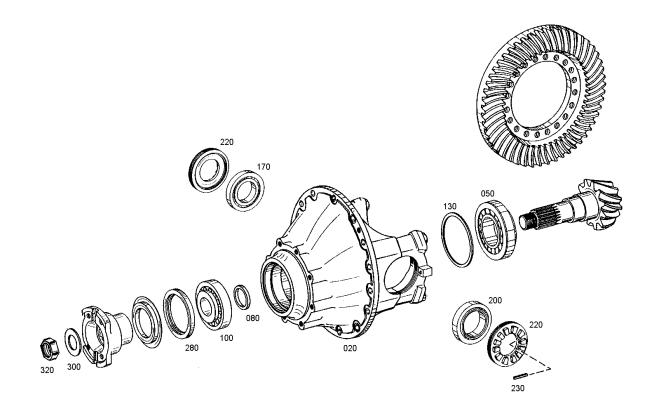
Page 1 from 1

Material number: 4460.005.264

Picture: 446010500201

Material-assembly-group-no: 4460.105.070





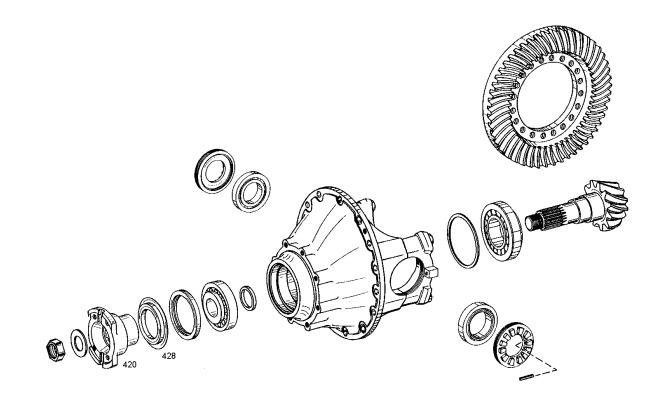
Page 1 from 1

Material number: 4460.005.264

Picture: 446010500202

Material-assembly-group-no: 4460.165.632





Page 1 from 1

Material number: 4460.005.264

Picture: 406100906000

Material-assembly-group-no: 4061.009.060



