

Spare Parts Catalog VORDERACHSE Material number: 4474.051.039 Current date: 26.03.2003

ZF Friedrichshafen AG Hauptverwaltung 80038 Friedrichshafen Deutschland Telefon: +49 7541 77-0 Telefax: +49 7541 77-908000 www.zf.com Passau

zuständiges Werk:

Notes relating to the spare parts catalog

Setup of the spare parts catalog

- Cover sheet

- Tecnical Cover (only in SDM print)

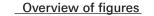
Overview of figures

- Figure

- Associated parts list

- Next figure
- Associated parts list
- ...

Figure and parts list



Bildtafel Figure	Sachnummer Product number	Benennung (Description)	Technische Info Technical info	Description (Benennung)	Menge Quantity	Einheit Unit
068.08.17	1316.170.001	AUSLEGER	WL	SHIFT TURRET	1	Stk
068.08.06	1316.170.031	DECKEL	WL*H-H *VM	COVER	1	Stk
0680814	1316.170.808	DECKEL	WL*AUSL+GEH*H-H*HF160N	COVER	1	Stk
08	1316.170.441	ANSCHLUSSTEILE	WL*NG-VORB*RG-SCHL*168N *BAJONETT	CONNECTING PARTS	1	Stk

The "gap" indicates that there is no separate graphics panel (poster) for this assembly The parts of this assembly are shown with the same mid-section number on the figure

(1) <u>Positions and subpositions</u>

	Sachnummer Product number	Benennung (Description)		Description (Benennung)	Menge Quantity	Einheit Unit
0370	1315.201.054	RUECKLAUFBOLZEN	KPL.16S151*SG*L= 79	REV.IDLER SHAFT	1	Stk
/0120	0631.329.293	SPANNSTIFT		SLOT. PIN	1	Stk

Positions marked with "/" are the individual items of a completion

For example: Position 0370 contains a centering pin with the position /0120

(2) <u>Combinations with standardized parts</u>

Pos.	Sachnummer Product number	Benennung (Description)	Technische Info Technical info	Description (Benennung)	Menge Quantity	Einheit Unit
0630		VERSCHL.SCHR.		SCREW PLUG	1	Stk
	0636.302.067	VERSCHL.SCHR.		SCREW PLUG	1	Stk
	0634.801.249	DICHTRING	A 26 X 31	SEALING RING	1	Stk

The parts list shows the components included in the combination of standardized parts

3 Depiction of position/item number on the figure and in the parts list

01.620 - on the figure 01 relates to the assembly in which the position is included. Due to program-related reasons, it is shown on the figure.

0620 - in the parts list

P	os.	Sachnummer Product number	Benennung (Description)	Technische Info Technical info	Description (Benennung)	Menge Quantity	Einheit Unit
0	620	0732.040.736	DRUCKFEDER		COMPRESSION SPRING	1	Stk

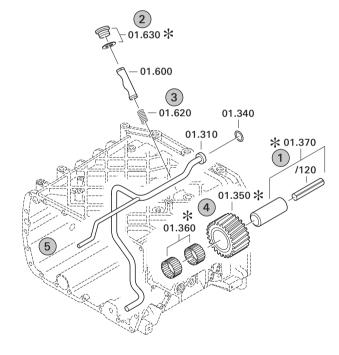
4 <u>*-Positions</u>

Positions marked with an * are optional i.e. inclusion in the parts list is not mandatory. The following note is shown on the figure

	je nach Stücklistenausführung
*	depending on spec. number
T	suivant la nomenclature
	secondo la distina base

(5) Parts, dotted display

Parts with dotted display on the figure are only used for orientation of other parts





Material number: 4474.051.039



Pos.	Information	Amendment number
	KUNDE:CASE	
	IDENT-NR:86 02 380	
	QUESTIONNAIRE:	
	PROJEKT-NR.: 47082	
	VEHICLE DATA:	
	RADLADER 721 C	
	MOTOR: NEF 6NSTAA 4V	
	MOTORLEISTUNG: P=128 KW BEI N=2000 UPM	
	DREHMOMENT: T= 800 NM BEI P=1400 UPM	
	GETRIEBE: 4WG-190	
	TYRES: SINGLE	
	TYRES: 20.5-25	
	RIM PITCH CIRCLE DIA: 425 MM	
	AXLE ARRANGEMENT: REAR AXLE	
	UEBERSETZUNG GES:I= 20,36	
	PLANETENTRIEB: I= 6,40 P4-285-50	
	KEGELTRIEB: I= 3,18 Z=35/11	
	MOUNTING: SUSPENSION MID POSITION	
	FLANGE DISTANCE: L=2083	
	SPURWEITE: L=2064	
	BRAKE:	
	MULTI-DISC BRAKE:HYDRAULIC 345X264	
	LINED DISC: 4 PIECES	
	INPUT:	
	TYPE: CK	
	SENS OF ROTATION:COUNTER CLOCKWISE	
	RING GEAR: SPIRAL DIRECTION LEFT	
	FLANGE POS.BEVEL DRIVE: MIDDLE	
	FLANGE DANA 1550	
	LIMITED-SLIP DIFFERENTIAL	
	TYPE: DL 1200	
	BEVEL SIDE GEAR SPLINE: N 42X1,25	
	BLOCKAGE EFFECT: 45%	

Material number: 4474.051.039



Pos.	Information	Amendment number
	DRAWINGS:	
	SECT.DRAWING:4474 051 002 (0)	
	EINBAU: 4474 651 069(O)	
	TEST INSTRUCT.: 4474 760 004 (3)	
	TEST INSTRUCT. 4474 760 005(2)	
	ASSEMBLY INSTRUCTION:	
	AUTOMATIC BRAKE ADJUSTING DEVICE	
	AXIAL PLAY SUN 0,5 - 2,0 MM	
	OIL CAPACITY:	
	TOTAL: CA.24,00L	
	OIL FILLING: NO	
	OIL SPECIFICATION:SAE 90 LS SPEZ.MIL-L 2105 D	
	BRAKE CONTROL: ATF-OIL/MOTOROIL 10 W	
	WEIGHT: 662KG	
	COLOR: 2 YELLOW RAL 1006	
	PACKING:	
	MISCELLANEOUS/REMARKS:	
	PUNCH-MARK THE QUANTITY OF LINED DISC AT TYPE PLATE	
	*	

Assembly group overview Page 1 from 1

Material number: 4474.051.039

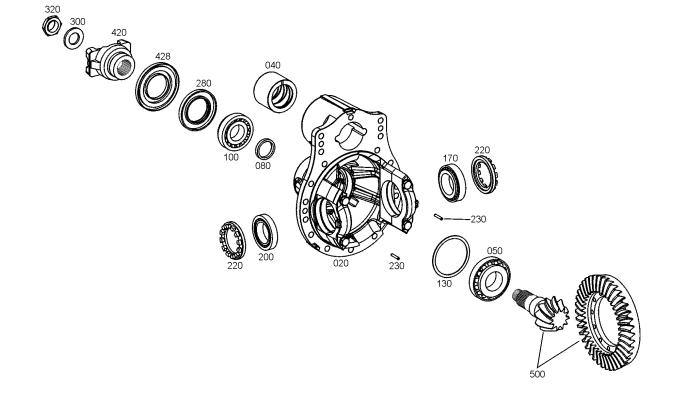


Graphics	Pos.	Material number	Name	Quantit y	Amend. no.	Techn. Info.
4460006016 01	10	4460.006.038	СК	1		
4474145047 00	20	4474.145.047	AXLE CASING	1		
4474145450 00	30	4474.145.450	AXLE CASING	1		

Plant Page 1 from 2

Material number: 4474.051.039 Plant: 446000601601 Material-assembly-group-no: 4460.006.038

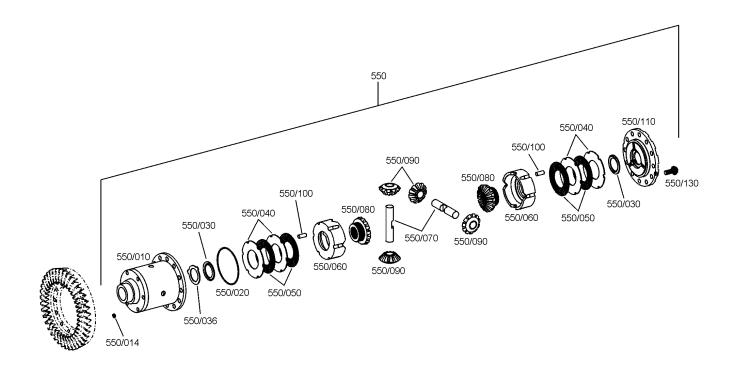




Plant Page 2 from 2

Material number: 4474.051.039 Plant: 446000601602 Material-assembly-group-no: 4460.006.038



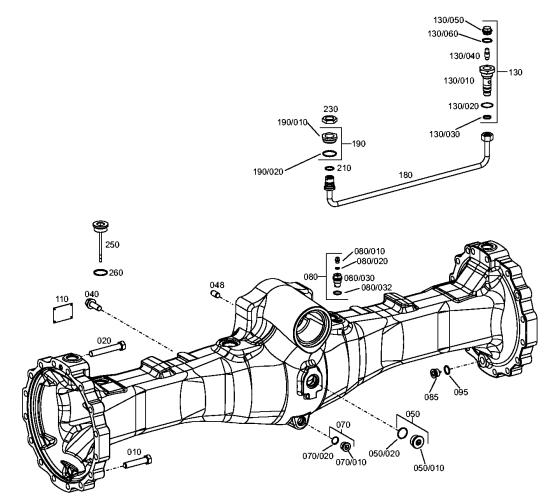


Plant

Page 1 from 1

Material number: 4474.051.039 Plant: 447414504700 Material-assembly-group-no: 4474.145.047





Plant

Page 1 from 1

Material number: 4474.051.039 Plant: 447414545000 Material-assembly-group-no: 4474.145.450



