

01.11.2019

# Spare Parts Catalog VORDERACHSE

Material number: 4474.051.064

Current date: 01.11.2019

ZF Friedrichshafen AG Hauptverwaltung 80038 Friedrichshafen Deutschland

Telefon: +49 7541 77-0

Telefax: +49 7541 77-908000 zuständiges Werk:

www.zf.com Passau

## Notes relating to the spare parts catalog

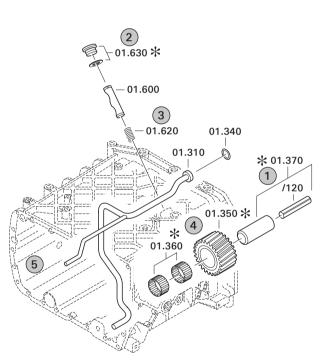


#### Setup of the spare parts catalog

- Cover sheet
- Tecnical Cover (only in SDM print)
- Overview of figures
- Figure
- Associated parts list
- Next figure
- Associated parts list

- ..

#### Figure and parts list



#### Overview of figures

| Bildtafel<br>Figure | Sachnummer Benennung (Description) |                | Technische Info Technical info    | Description<br>(Benennung) | Menge<br>Quantity | Einheit<br>Unit |
|---------------------|------------------------------------|----------------|-----------------------------------|----------------------------|-------------------|-----------------|
| 068.08.17           | 1316.170.001                       | AUSLEGER       | WL                                | SHIFT TURRET               | 1                 | Stk             |
| 068.08.06           | 1316.170.031                       | DECKEL         | WL*H-H *VM                        | COVER                      | 1                 | Stk             |
| 0680814             | 1316.170.808                       | DECKEL         | WL*AUSL+GEH*H-H*HF160N            | COVER                      | 1                 | Stk             |
| 08                  | 1316.170.441                       | ANSCHLUSSTEILE | WL*NG-VORB*RG-SCHL*168N *BAJONETT | CONNECTING PARTS           | 1                 | Stk             |

The "gap" indicates that there is no separate graphics panel (poster) for this assembly The parts of this assembly are shown with the same mid-section number on the figure

#### 1 Positions and subpositions

| Pos.  | Sachnummer<br>Product number | Benennung<br>(Description) |                     | Description<br>(Benennung) | Menge<br>Quantity | Einheit<br>Unit |
|-------|------------------------------|----------------------------|---------------------|----------------------------|-------------------|-----------------|
| 0370  | 1315.201.054                 | RUECKLAUFBOLZEN            | KPL.16S151*SG*L= 79 | REV.IDLER SHAFT            | 1                 | Stk             |
| /0120 | 0631.329.293                 | SPANNSTIFT                 |                     | SLOT. PIN                  | 1                 | Stk             |

Positions marked with "/" are the individual items of a completion For example: Position 0370 contains a centering pin with the position /0120

#### 2 Combinations with standardized parts

|   |      | Sachnummer<br>Product number | Benennung<br>(Description) |           | Description<br>(Benennung) | Menge<br>Quantity | Einheit<br>Unit |
|---|------|------------------------------|----------------------------|-----------|----------------------------|-------------------|-----------------|
| C | 0630 |                              | VERSCHL.SCHR.              |           | SCREW PLUG                 | 1                 | Stk             |
|   |      | 0636.302.067                 | VERSCHL.SCHR.              |           | SCREW PLUG                 | 1                 | Stk             |
|   |      | 0634.801.249                 | DICHTRING                  | A 26 X 31 | SEALING RING               | 1                 | Stk             |

The parts list shows the components included in the combination of standardized parts

#### 3 Depiction of position/item number on the figure and in the parts list

01.620 - on the figure 01 relates to the assembly in which the position is included. Due to program-related reasons, it is shown on the figure.

#### 0620 - in the parts list

| Pos. | Sachnummer<br>Product number | Benennung<br>(Description) | Description<br>(Benennung) | Menge<br>Quantity | Einheit<br>Unit |
|------|------------------------------|----------------------------|----------------------------|-------------------|-----------------|
| 0620 | 0732.040.736                 | DRUCKFEDER                 | COMPRESSION SPRING         | 1                 | Stk             |

#### (4) \*-Positions

Positions marked with an \* are optional i.e. inclusion in the parts list is not mandatory. The following note is shown on the figure

je nach Stücklistenausführung depending on spec. number suivant la nomenclature secondo la distina base

#### (5) Parts, dotted display

Parts with dotted display on the figure are only used for orientation of other parts

## **Technical Cover**

Page 1 from 2

Material number: 4474.051.064



| Pos. | Information                            | Amendment number |
|------|--|------------------|
|      | KUNDE:CASE                             |                  |
|      | IDENT-NR:873 612 14                    |                  |
|      | QUESTIONNAIRE:                         |                  |
|      | PROJEKT-NR.: 47082                     |                  |
|      | VEHICLE DATA:                          |                  |
|      | RADLADER 721 C                         |                  |
|      | MOTOR: NEF 6NSTAA 4V                   |                  |
|      | MOTORLEISTUNG: P=128 KW BEI N=2000 UPM |                  |
|      | DREHMOMENT: T= 800 NM BEI P=1400 UPM   |                  |
|      | GETRIEBE: 4WG-190                      |                  |
|      | TYRES: SINGLE                          |                  |
|      | TYRES: 20.5-25                         |                  |
|      | RIM PITCH CIRCLE DIA: 425 MM           |                  |
|      | AXLE ARRANGEMENT: REAR AXLE            |                  |
|      | UEBERSETZUNG GES:I= 20,36              |                  |
|      | PLANETENTRIEB: I= 6,40 P4-285-50       |                  |
|      | KEGELTRIEB: I= 3,18 Z=35/11            |                  |
|      | MOUNTING: SUSPENSION MID POSITION      |                  |
|      | FLANGE DISTANCE: L=2083                |                  |
|      | SPURWEITE: L=2064                      |                  |
|      | BRAKE:                                 |                  |
|      | MULTI-DISC BRAKE:HYDRAULIC 345X264     |                  |
|      | LINED DISC: 4 PIECES                   |                  |
|      | INPUT:                                 |                  |
|      | TYPE: CK                               |                  |
|      | SENS OF ROTATION:COUNTER CLOCKWISE     |                  |
|      | RING GEAR: SPIRAL DIRECTION LEFT       |                  |
|      | FLANGE POS.BEVEL DRIVE: MIDDLE         |                  |
|      | FLANGE DANA 1550                       |                  |
|      | LIMITED-SLIP DIFFERENTIAL              |                  |
|      | TYPE: DL 1200                          |                  |
|      | BEVEL SIDE GEAR SPLINE: N 42X1,25      |                  |
|      | BLOCKAGE EFFECT: 45%                   |                  |

<sup>©</sup> All rights reserved by ZF Friedrichshafen AG, even in the event of applications for copyright. We hold all rights of disposal, such as the right to copy and disseminate. All rights reserved. 01.11.2019 For information only, not subject to the amendment service.

## **Technical Cover**

Page 2 from 2

Material number: 4474.051.064



| Pos. | Information   | Amendment number |
|------|---|------------------|
|      | DRAWINGS:   |                  |
|      | SECT.DRAWING:4474 051 002 (0)                       |                  |
|      | EINBAU: 4474 651 069(O)                             |                  |
|      | TEST INSTRUCT.: 4474 760 004 (3)                    |                  |
|      | TEST INSTRUCT. 4474 760 005(2)                      |                  |
|      | ASSEMBLY INSTRUCTION:                               |                  |
|      | AUTOMATIC BRAKE ADJUSTING DEVICE                    |                  |
|      | AXIAL PLAY SUN 0,5 - 2,0 MM                         |                  |
|      | OIL CAPACITY:                                       |                  |
|      | TOTAL: 27,00L                                       |                  |
|      | OIL FILLING: YES                                    |                  |
|      | OEL SPECIFICATION:TE ML 05                          |                  |
|      | BRAKE CONTROL: ATF-OIL/MOTOROIL 10 W                |                  |
|      | WEIGHT: 662KG                                       |                  |
|      | COLOR: 2 YELLOW RAL 1006                            |                  |
|      | PACKING:  |                  |
|      | MISCELLANEOUS/REMARKS:                              |                  |
|      | PUNCH-MARK THE QUANTITY OF LINED DISC AT TYPE PLATE |                  |
|      | JINMYUNG ZYLINDERROLLEN                             |                  |
|      | *   |                  |

## Assembly group overview

Page 1 from 1

Material number: 4474.051.064



| Graphics         | Pos. | Material number | Name        | Quantit<br>y | Amend. no. | Techn. Info. |
|------------------|------|-----------------|-------------|--------------|------------|--------------|
| 4460006016<br>01 | 10   | 4460.006.038    | СК          | 1            |            |              |
| 4474145047<br>00 | 20   | 4474.145.047    | AXLE CASING | 1            |            |              |
| 4474145450<br>00 | 30   | 4474.145.450    | AXLE CASING | 1            |            |              |
| 4474146065<br>00 | 40   | 4474.146.065    | OUTPUT      | 2            |            |              |
| 4474147008<br>00 | 60   | 4474.147.008    | BRAKE       | 2            |            |              |

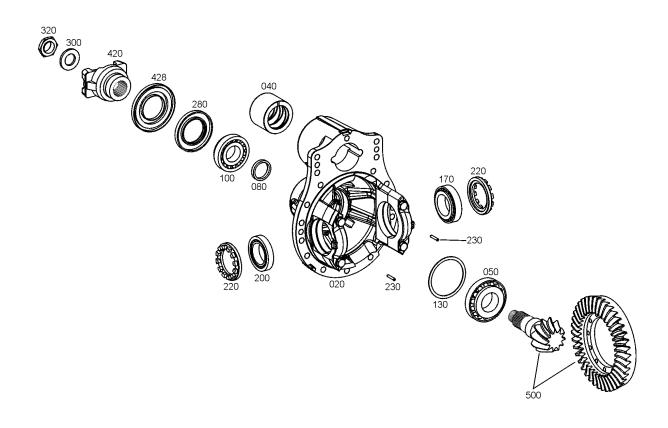
Page 1 from 2

Material number: 4474.051.064

Plant: 446000601601

Material-assembly-group-no: 4460.006.038





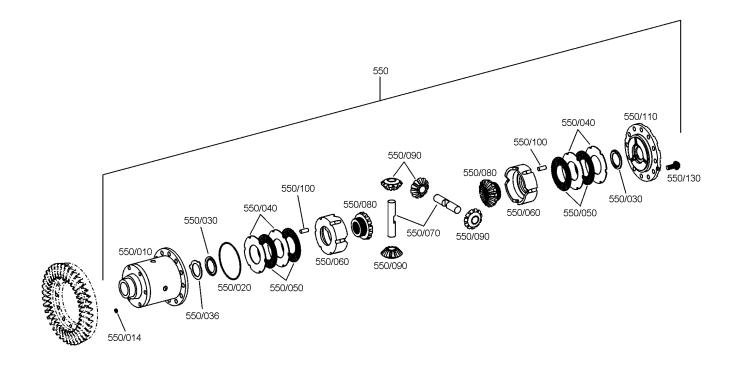
Page 2 from 2

Material number: 4474.051.064

Plant: 446000601602

Material-assembly-group-no: 4460.006.038





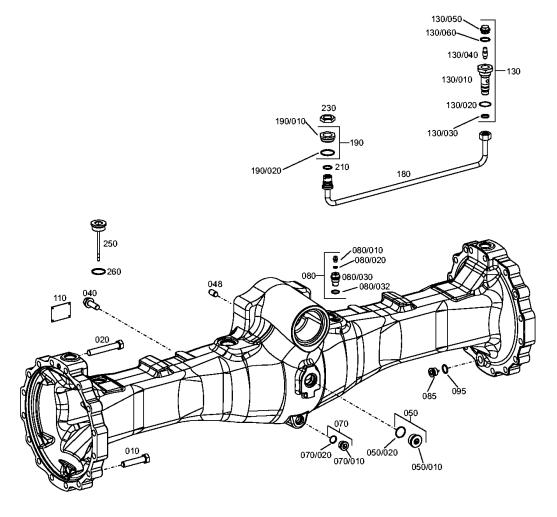
Page 1 from 1

Material number: 4474.051.064

Plant: 447414504700

Material-assembly-group-no: 4474.145.047





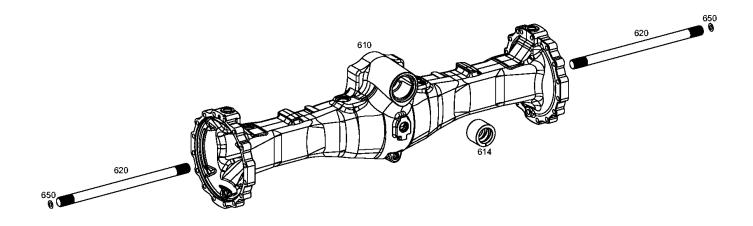
Page 1 from 1

Material number: 4474.051.064

Plant: 447414545000

Material-assembly-group-no: 4474.145.450





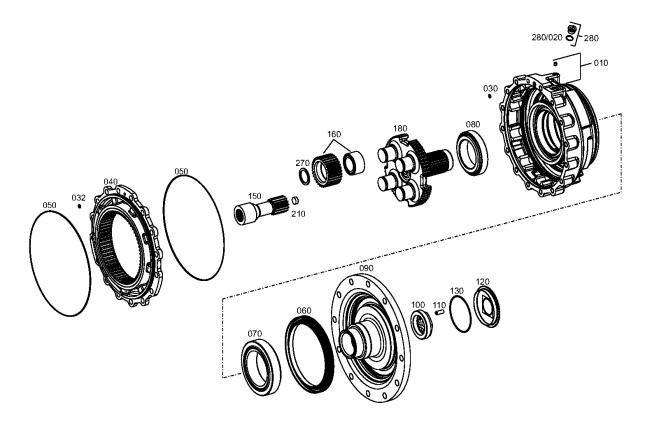
Page 1 from 1

Material number: 4474.051.064

Plant: 447414606500

Material-assembly-group-no: 4474.146.065





rechts/links right/left destra/sinistra droite/gauche derecho/izquierdo

Page 1 from 1

Material number: 4474.051.064

Plant: 447414700800

Material-assembly-group-no: 4474.147.008



