

Spare Parts Catalog MT-L 3075 II

Material number: 4474.051.407

Current date: 18.03.2021

ZF Friedrichshafen AG Hauptverwaltung 80038 Friedrichshafen Deutschland

Telefon: +49 7541 77-0

Telefax: +49 7541 77-908000 zuständiges Werk:

www.zf.com Passau

Notes relating to the spare parts catalog



Setup of the spare parts catalog

- Cover sheet
- Tecnical Cover (only in SDM print)
- Overview of figures
- Figure
- Associated parts list
- Next figure
- Associated parts list

- ..

Figure and parts list



Overview of figures

Bildtafel Figure			Technische Info Technical info	Description (Benennung)	Menge Quantity	Einheit Unit
068.08.17	068.08.17 1316.170.001 AUSLEGER V		WL	SHIFT TURRET	1	Stk
068.08.06 1316.170.031 DECKEL		DECKEL	WL*H-H *VM	COVER	1	Stk
0680814	1316.170.808	DECKEL	WL*AUSL+GEH*H-H*HF160N	COVER	1	Stk
08	1316.170.441	ANSCHLUSSTEILE	WL*NG-VORB*RG-SCHL*168N *BAJONETT	CONNECTING PARTS	1	Stk

The "gap" indicates that there is no separate graphics panel (poster) for this assembly The parts of this assembly are shown with the same mid-section number on the figure

1 Positions and subpositions

Pos.	Sachnummer Product number	Benennung (Description)		Description (Benennung)	Menge Quantity	Einheit Unit
0370	1315.201.054	RUECKLAUFBOLZEN	KPL.16S151*SG*L= 79	REV.IDLER SHAFT	1	Stk
/0120	0631.329.293	SPANNSTIFT		SLOT. PIN	1	Stk

Positions marked with "/" are the individual items of a completion For example: Position 0370 contains a centering pin with the position /0120

2 Combinations with standardized parts

		Sachnummer Product number	Benennung (Description)		Description (Benennung)	Menge Quantity	Einheit Unit
(0630		VERSCHL.SCHR.		SCREW PLUG	1	Stk
		0636.302.067	VERSCHL.SCHR.		SCREW PLUG	1	Stk
		0634.801.249	DICHTRING	A 26 X 31	SEALING RING	1	Stk

The parts list shows the components included in the combination of standardized parts

3 Depiction of position/item number on the figure and in the parts list

01.620 - on the figure 01 relates to the assembly in which the position is included. Due to program-related reasons, it is shown on the figure.

0620 - in the parts list

Pos.	Sachnummer Product number	Benennung (Description)	Description (Benennung)	Menge Quantity	Einheit Unit
0620	0732.040.736	DRUCKFEDER	COMPRESSION SPRING	1	Stk

(4) *-Positions

Positions marked with an * are optional i.e. inclusion in the parts list is not mandatory. The following note is shown on the figure

je nach Stücklistenausführung depending on spec. number suivant la nomenclature secondo la distina base

(5) Parts, dotted display

Parts with dotted display on the figure are only used for orientation of other parts

Technical Cover

Page 1 from 2

Material number: 4474.051.407



Pos.	Information	Amendment number
	CUSTOMER: JCB	
	VEHICLE DESIGNATION: 426HT	
	TYRE SIZE: 20.5R25 X-MINE 2	
	TYRE RADIUS DYN.: 0,734 M	
	MAX. SPEED: 43,00 KM/H	
	PRODUCT DESCRIPTION: ZF- MULTITRAC-AXLE	
	VEHICLE TYPE: WHEEL LOADER	
	AXLE TYPE: MT-L 3075 II	
	VERSION: RIGID	
	PRODUCTION LOCATION: PASSAU	
	AXLE ARRANGEMENT: FRONT AXLE	
	DIRECTION OF ROTATION: CW	
	CROWN WHEEL POSITION: LEFT	
	SPIRAL DIRECTION: RIGHT	
	INPUT FLANGE: DS 1550 4X3/8-24 UNF	
	FLANGE TO FLANGE DIM.: 1.984 MM	
	AXLE INSTALLATION: SPRING PAD	
	MOUNTING DIMENSIONS: 870X1000X1130 12XD=27	
	BRAKE TUBE: EXTERNAL	
	MAIN DIFFERENTIAL: LIMITED-SLIP DIFFERENTIAL	
	DIFFERENTIAL TYPE/SIZE: DZ 1200	
	LOCKING RATIO: 30%	
	AXLE RATIO: 21,530	
	PLANETARY DRIVE: P4, I=6,4	
	HUB SEAL: SHAFT SEAL	
	BRAKE : SERVICE BRAKE	
	SERVICE BRAKE: 2X MULTI-DISC BRAKE 345X264X5	
	MULTI-DISC BRAKE: SINTER-LINED CLUTCH DISC	
	PISTON SEAL: FKM	
	BRAKE PORT SIZE: M18 X 1,5 VERTIKAL	
	RIM PITCH CIRCLE DIAM.: 425,00 MM	
	WHEEL CONNECTION: BOLT 12 X M22 X 1,5 X 75	
	WHEEL NUTS: WITHOUT	

Technical Cover

Page 2 from 2

Material number: 4474.051.407



Pos.	Information	Amendment number
	OIL FILLING AXLE DRIVE: WITH	
	AXLE OIL COOLING: WITHOUT	
	OIL - GRADE AXLE DRIVE: TE ML 05G (TITAN POWERFLUID)	
	OIL - GRADE ALLOWED: TE ML 05	
	PAINTING: FINISH	
	COLOR: GRAPHITBLACK RAL 9011	
	PAINT: GREYBEIGE GROMALIT-2K	
	PAINT-FREE AREA: INPUT FLANGE	
	PAD MOUNTING	
	RIM MOUNTING	
	TYPE PLATE	
	TYPE PLATE: ZF- STANDARD	
	AXLE BREATHER: SEPARATE ORDER	
	TRAVERSE: REUSABLE FRAME	
	OIL FILL QUANTITY CA: 23,00 L	
	DOCUMENTATION:	
	SECTION DRAWING: 4474.050.216	
	INSTALLATION DRAWING: 4474.651.227	
	INSTALLATION INSTRUCTION: 4474.700.088	
	INSTRUCTION DIFFERENTIAL: 4481.700.010	
	TESTING INSTRUCTION: 4474 760 009	
	ASSEMBLY INSTR. DIFF SET RIGHT 4474.700.084	

Assembly group overview

Page 1 from 1

Material number: 4474.051.407



Picture	Pos.	Material number	Name	Quantit	Amend. no.	Techn. Info.
4474153027 00	60	4474.153.027	AXLE DRIVE HOUSING	1		
4474154003 00	10	4474.154.003	INPUT	1		
4460165643 00	20	4460.165.643	INPUT FLANGE	1		
4482061008 50	30	4482.061.008	DIFFERENTIAL 1200	1		
4474155060 00	70	4474.155.060	AXLE CASING	1		
4474156081 00	130	4474.156.081	OUTPUT	1		
4474157033 00	40	4474.157.033	BRAKE	1		
4474155060 00	80	4474.155.060	AXLE CASING	1		
4474156081 00	140	4474.156.081	OUTPUT	1		
4474157033 00	50	4474.157.033	BRAKE	1		
4474158061 00	160	4474.158.061	AXLE PARTS	1		
4143139001 00	900	4143.139.001	TYPE PLATE	1		
4474298344 00	KIT	4474.298.344	REPAIR KIT	1		

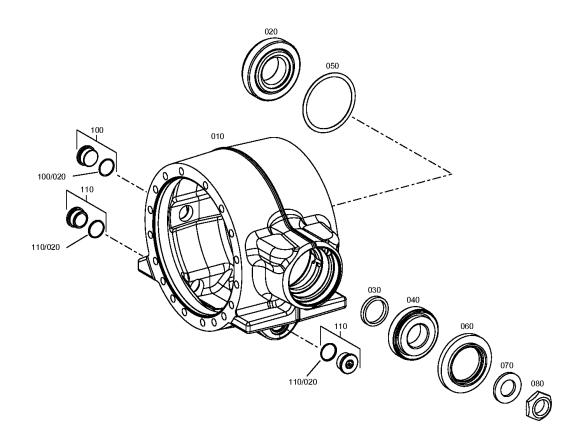
Page 1 from 1

Material number: 4474.051.407

Picture: 447415302700

Material-assembly-group-no: 4474.153.027





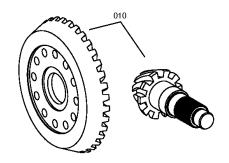
Page 1 from 1

Material number: 4474.051.407

Picture: 447415400300

Material-assembly-group-no: 4474.154.003





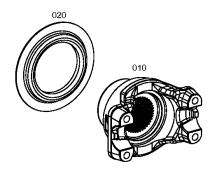
Page 1 from 1

Material number: 4474.051.407

Picture: 446016564300

Material-assembly-group-no: 4460.165.643





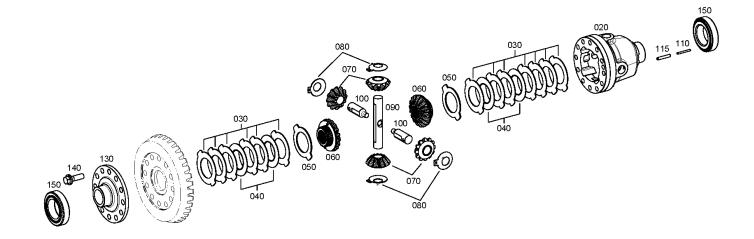
Page 1 from 1

Material number: 4474.051.407

Picture: 448206100850

Material-assembly-group-no: 4482.061.008





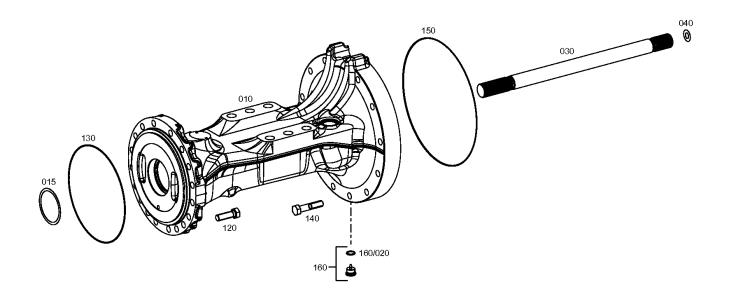
Page 1 from 1

Material number: 4474.051.407

Picture: 447415506000

Material-assembly-group-no: 4474.155.060





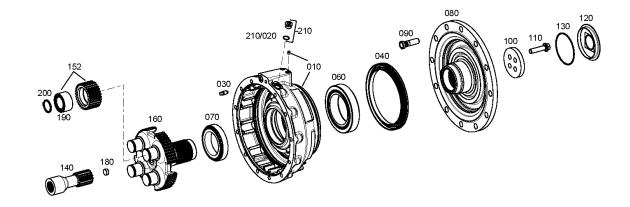
Page 1 from 1

Material number: 4474.051.407

Picture: 447415608100

Material-assembly-group-no: 4474.156.081





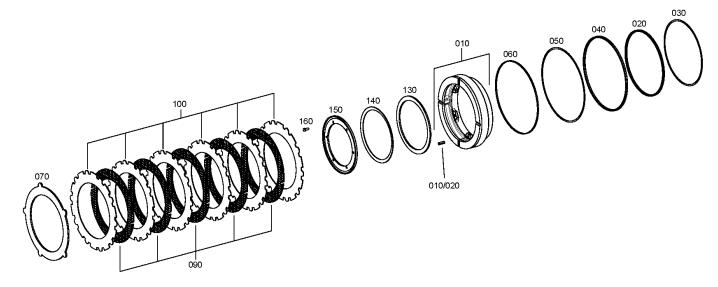
Page 1 from 1

Material number: 4474.051.407

Picture: 447415703300

Material-assembly-group-no: 4474.157.033





rechts/links right/left destra/sinistra droite/gauche derecho/izquierdo

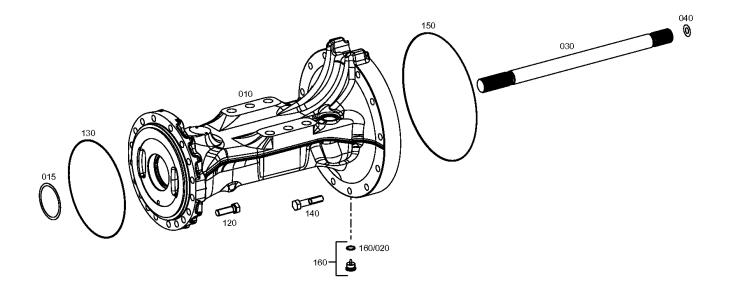
Page 1 from 1

Material number: 4474.051.407

Picture: 447415506000

Material-assembly-group-no: 4474.155.060





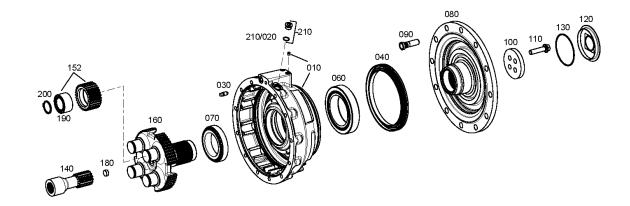
Page 1 from 1

Material number: 4474.051.407

Picture: 447415608100

Material-assembly-group-no: 4474.156.081





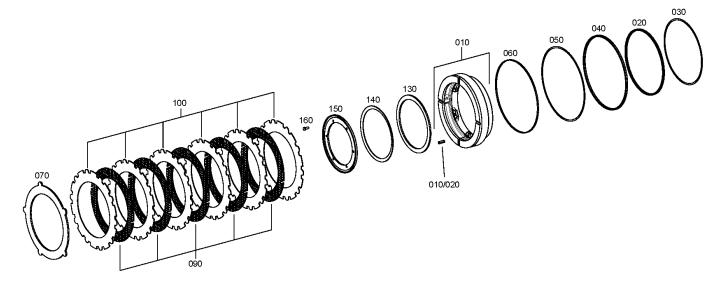
Page 1 from 1

Material number: 4474.051.407

Picture: 447415703300

Material-assembly-group-no: 4474.157.033





rechts/links right/left destra/sinistra droite/gauche derecho/izquierdo

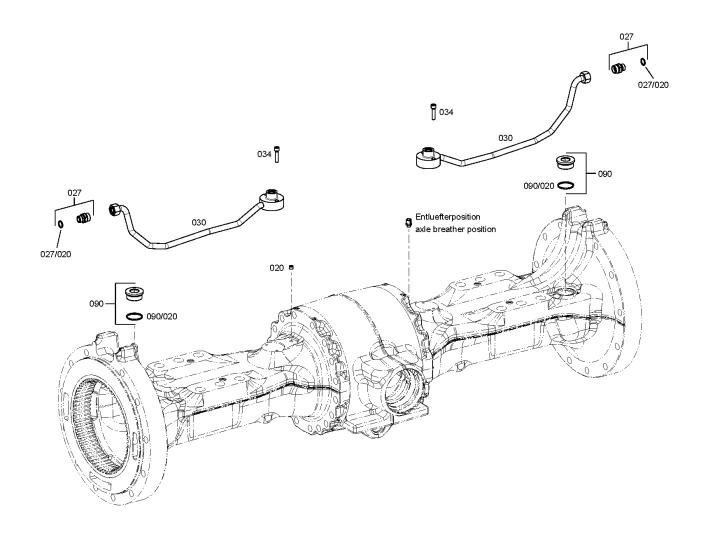
Page 1 from 1

Material number: 4474.051.407

Picture: 447415806100

Material-assembly-group-no: 4474.158.061





Page 1 from 1

Material number: 4474.051.407

Picture: 414313900100

Material-assembly-group-no: 4143.139.001





Page 1 from 1

Material number: 4474.051.407

Picture: 447429834400

Material-assembly-group-no: 4474.298.344



