

16.05.2023

Spare Parts Catalog MT-L 3095

Material number: 4474.053.055

Current date: 16.05.2023

ZF Friedrichshafen AG Hauptverwaltung 80038 Friedrichshafen Deutschland

Telefon: +49 7541 77-0

Telefax: +49 7541 77-908000 zuständiges Werk:

www.zf.com Passau

Notes relating to the spare parts catalog

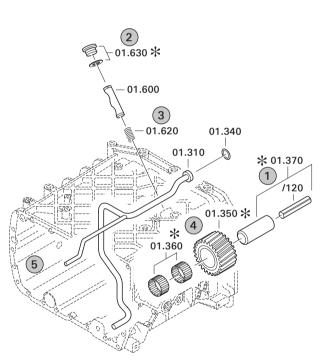


Setup of the spare parts catalog

- Cover sheet
- Tecnical Cover (only in SDM print)
- Overview of figures
- Figure
- Associated parts list
- Next figure
- Associated parts list

- ..

Figure and parts list



Overview of figures

Bildtafel Figure	1 1 1 1 1 1 1 1 1 1 1 1 1 1 1 1 1 1 1 1		Technische Info Technical info	Description (Benennung)	Menge Quantity	Einheit Unit
068.08.17	1316.170.001	AUSLEGER	WL	SHIFT TURRET	1	Stk
068.08.06	1316.170.031	DECKEL	WL*H-H *VM	COVER	1	Stk
0680814	1316.170.808	DECKEL	WL*AUSL+GEH*H-H*HF160N	COVER	1	Stk
08	1316.170.441	ANSCHLUSSTEILE	WL*NG-VORB*RG-SCHL*168N *BAJONETT	CONNECTING PARTS	1	Stk

The "gap" indicates that there is no separate graphics panel (poster) for this assembly The parts of this assembly are shown with the same mid-section number on the figure

1 Positions and subpositions

Pos.	Sachnummer Product number	Benennung (Description)		Description (Benennung)	Menge Quantity	Einheit Unit
0370	1315.201.054	RUECKLAUFBOLZEN	KPL.16S151*SG*L= 79	REV.IDLER SHAFT	1	Stk
/0120	0631.329.293	SPANNSTIFT		SLOT. PIN	1	Stk

Positions marked with "/" are the individual items of a completion For example: Position 0370 contains a centering pin with the position /0120

2 Combinations with standardized parts

		Sachnummer Product number	Benennung (Description)		Description (Benennung)	Menge Quantity	Einheit Unit
C	0630		VERSCHL.SCHR.		SCREW PLUG	1	Stk
		0636.302.067	VERSCHL.SCHR.		SCREW PLUG	1	Stk
		0634.801.249	DICHTRING	A 26 X 31	SEALING RING	1	Stk

The parts list shows the components included in the combination of standardized parts

3 Depiction of position/item number on the figure and in the parts list

01.620 - on the figure 01 relates to the assembly in which the position is included. Due to program-related reasons, it is shown on the figure.

0620 - in the parts list

Pos.	Sachnummer Product number	Benennung (Description)	Description (Benennung)	Menge Quantity	Einheit Unit
0620	0732.040.736	DRUCKFEDER	COMPRESSION SPRING	1	Stk

(4) *-Positions

Positions marked with an * are optional i.e. inclusion in the parts list is not mandatory. The following note is shown on the figure

je nach Stücklistenausführung depending on spec. number suivant la nomenclature secondo la distina base

(5) Parts, dotted display

Parts with dotted display on the figure are only used for orientation of other parts

Technical Cover

Page 1 from 2

Material number: 4474.053.055



Pos.	Information	Amendment number
	KUNDE:DOOSAN	
	IDENT-NO.: WITHOUT	
	QUESTIONNAIRE:	
	SAP WORK FLOW: 02 0000 201	
	PROJECT-NO.:	
	VEHICLE DATA:	
	VEHICLE TYPE: WHEEL LOADER MEGA 300	
	ENGINE: DAEWOO DE 08TIS	
	ENGINE POWER: P=154 KW TO N=2100 UPM	
	INPUT TORQUE: T =883 NM TO N=1300 UPM	
	TRANSMISSION: 4WG-210	
	TRANSFER CASE:	
	HYDRAULIC PUMP: CONVERTER SIDE/REAR SIDE	
	TYRES: SINGLE	
	TIRES: 23.5-R25	
	RIM PITCH CIRCLE DIA: 425 MM	
	MAX.SPEED: 35,0 KM/H	
	PRODUCT DESCRIPTION:	
	FITTING POSITION: FRONT AXLE	
	RATIO TOTAL: I= 24,66	
	PLANETARY DRIVE: I= 6,00 P4-315-50	
	BEVELGEAR SET: I= 4,11 T=37/9	
	MOUNTING: SPRING TRACE L= 800,2/1003,4/1206,6/200/	
	12XDIAMETER 27	
	FLANGE DISTANCE: L=2083	
	WHEEL TRACK: L=2150	
	SPUR GEAR DRIVE: WITHOUT	
	BRAKE:	
	MULTI-DISC BRAKE:HYDRAULIC 345X264	
	PARKING BRAKE: NO	
	LINING DISC: 5	
	LEVERAGE: WITHOUT	
	BRAKE CALCULATION: 4474 716 157	

Technical Cover

Page 2 from 2

Material number: 4474.053.055



Pos.	Information	Amendment number
	DIFF.CARRIER:	
	TYPE/SIZE: HKV	
	SENS OF ROTATION:CLOCKWISE	
	RING GEAR: SPIRAL DIRECTION RIGHT	
	SPUR GEAR DRIVE: WITHOUT	
	POSITION OF RING GEAR: LEFT	
	FLANGE POS.BEVEL DRIVE: MIDDLE	
	FLANGE MECH.7C 1/2"-20 UNF2B	
	DIFFERENTIAL:	
	LIMITED-SLIP DIFFERENTIAL	
	TYPE: DL 2400	
	BEVEL SIDE GEAR SPLINE: N 50X1,25	
	INTERLOCK VALUE: 45 PER CENT (%)	
	DRAWINGS:	
	SECT.DRAWING: 4474 053 003(0)	
	EINBAU: 4474 653 013(0)	
	TEST SPECIFICATION: 4474 760 005(2)	
	TEST SPECIFICATION: 4474 760 005(2)	
	ASSEMBLY INSTRUCTION:	
	OIL CAPACITY:	
	TOTAL APPROXL	
	OIL FILLING: YES	
	OIL SPECIFICATION ML 05	
	BRAKE CONTROL: ATF-OIL/MOTOROIL 10 W	
	WEIGHT-TOTAL:KG	
	COLOUR: 5 BLACK RAL 9005	
	PACKING:	
	MISCELLANEOUS/REMARKS:	
	QUANTITY OF LINED DISCS IN TYPE PLATE PUNCH MARK	

Assembly group overview

Page 1 from 1

Material number: 4474.053.055



Picture	Pos.	Material number	Name	Quantit y	Amend. no.	Techn. Info.
4460016018 01	10	4460.016.049	HKV	1		
4474145036 00	20	4474.145.036	AXLE CASING	1		
4474145419 00	30	4474.145.419	AXLE CASING	1		
00	40	4474.146.035	OUTPUT	2		
4474146415 00	50	4474.146.415	OUTPUT	2		
4474147019 00	70	4474.147.019	BRAKE	2		

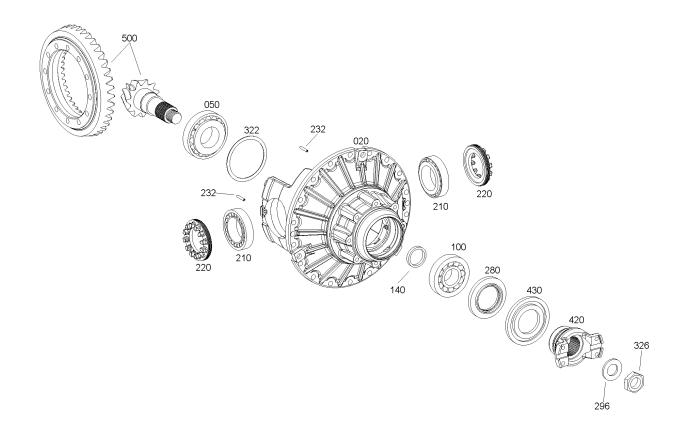
Page 1 from 2

Material number: 4474.053.055

Picture: 446001601801

Material-assembly-group-no: 4460.016.049





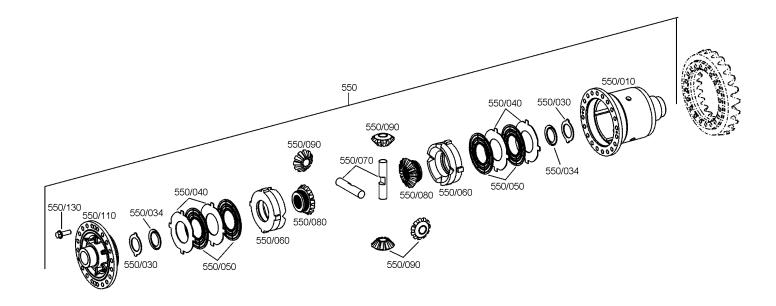
Page 2 from 2

Material number: 4474.053.055

Picture: 446001601802

Material-assembly-group-no: 4460.016.049





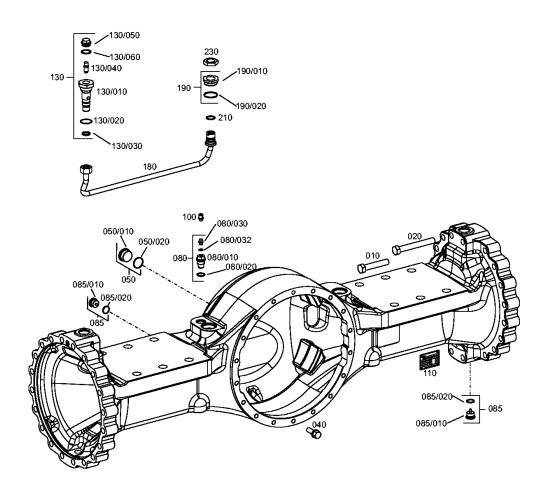
Page 1 from 1

Material number: 4474.053.055

Picture: 447414503600

Material-assembly-group-no: 4474.145.036





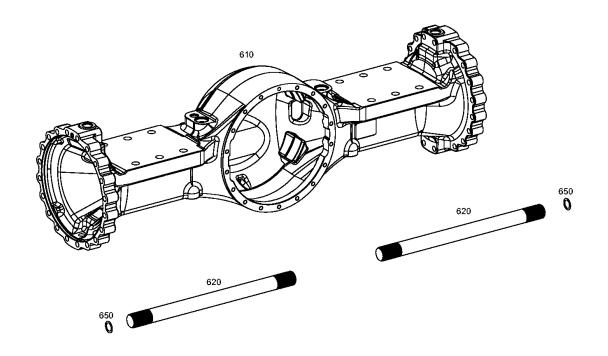
Page 1 from 1

Material number: 4474.053.055

Picture: 447414541900

Material-assembly-group-no: 4474.145.419





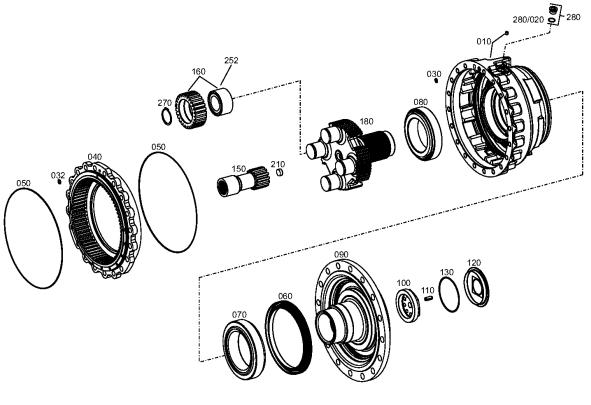
Page 1 from 1

Material number: 4474.053.055

Picture: 447414603500

Material-assembly-group-no: 4474.146.035





rechts/links right/left destra/sinistra droite/gauche derecho/izquierdo

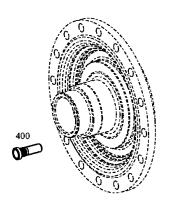
Page 1 from 1

Material number: 4474.053.055

Picture: 447414641500

Material-assembly-group-no: 4474.146.415





Page 1 from 1

Material number: 4474.053.055

Picture: 447414701900

Material-assembly-group-no: 4474.147.019



