

# Spare Parts Catalog

MT-L 3095

Material number: 4474.053.073

Current date: 13.07.2021

ZF Friedrichshafen AG Hauptverwaltung 80038 Friedrichshafen Deutschland

Telefon: +49 7541 77-0

Telefax: +49 7541 77-908000 zuständiges Werk:

www.zf.com Passau

# Notes relating to the spare parts catalog

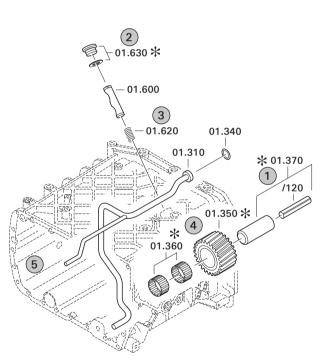


#### Setup of the spare parts catalog

- Cover sheet
- Tecnical Cover (only in SDM print)
- Overview of figures
- Figure
- Associated parts list
- Next figure
- Associated parts list

- ..

### Figure and parts list



## Overview of figures

Bildtafel Figure			Technische Info Technical info	Description (Benennung)	Menge Quantity	Einheit Unit
068.08.17	1316.170.001	AUSLEGER	WL	SHIFT TURRET	1	Stk
068.08.06	1316.170.031	DECKEL	WL*H-H *VM	COVER	1	Stk
0680814	1316.170.808	DECKEL	WL*AUSL+GEH*H-H*HF160N	COVER	1	Stk
08	1316.170.441	ANSCHLUSSTEILE	WL*NG-VORB*RG-SCHL*168N *BAJONETT	CONNECTING PARTS	1	Stk

The "gap" indicates that there is no separate graphics panel (poster) for this assembly The parts of this assembly are shown with the same mid-section number on the figure

## 1 Positions and subpositions

Pos.	Sachnummer Product number	Benennung (Description)		Description (Benennung)	Menge Quantity	Einheit Unit
0370	1315.201.054	RUECKLAUFBOLZEN	KPL.16S151*SG*L= 79	REV.IDLER SHAFT	1	Stk
/0120	0631.329.293	SPANNSTIFT		SLOT. PIN	1	Stk

Positions marked with "/" are the individual items of a completion For example: Position 0370 contains a centering pin with the position /0120

## 2 Combinations with standardized parts

		Sachnummer Product number	Benennung (Description)		Description (Benennung)	Menge Quantity	Einheit Unit
C	0630		VERSCHL.SCHR.		SCREW PLUG	1	Stk
		0636.302.067	VERSCHL.SCHR.		SCREW PLUG	1	Stk
		0634.801.249	DICHTRING	A 26 X 31	SEALING RING	1	Stk

The parts list shows the components included in the combination of standardized parts

## 3 Depiction of position/item number on the figure and in the parts list

01.620 - on the figure 01 relates to the assembly in which the position is included. Due to program-related reasons, it is shown on the figure.

#### 0620 - in the parts list

Pos.	Sachnummer Product number	Benennung (Description)	Description (Benennung)	Menge Quantity	Einheit Unit
0620	0732.040.736	DRUCKFEDER	COMPRESSION SPRING	1	Stk

## (4) \*-Positions

Positions marked with an \* are optional i.e. inclusion in the parts list is not mandatory. The following note is shown on the figure

je nach Stücklistenausführung depending on spec. number suivant la nomenclature secondo la distina base

#### (5) Parts, dotted display

Parts with dotted display on the figure are only used for orientation of other parts

# **Technical Cover**

Page 1 from 2

Material number: 4474.053.073



Pos.	Information	Amendment number
	KUNDE:LIEBHERR-BISCHOFSHOFEN	
	IDENT-NR:	
	APPROVAL:	
	QUESTIONNAIRE:	
	PROJEKT-NR.:02685	
	VEHICLE DATA:	
	RADLADER L 564	
	MOTOR: LIEBHERR D 926 TI	
	MOTORLEISTUNG: P=183 KW BEI N=2000 UPM	
	GETRIEBE: DANA 2+2	
	TYRES: SINGLE	
	REIFEN: 26.5-25 RL-2	
	RIM PITCH CIRCLE DIA: 425 MM	
	MAX.SPEED: 40,0 KM/H	
	PRODUCT DESCRIPTION:	
	AXLE ARRANGEMENT: REAR AXLE	
	RATIO TOTAL: I= 24,67	
	PLANETARY DRIVE: I=6,00 P4-360-50	
	BEVELGEAR SET: I= 4,11 T=37/9	
	MOUNTING: L=980/1220	
	FLANGE DISTANCE: L=2314	
	WHEEL TRUCK: L=2230	
	BRAKE:	
	MULTI-DISC BRAKE:HYDRAULIC 345X264	
	LINING DISC: 5	
	BREMSBERECHNUNG: 4474 716 118	
	DIFF.CARRIER:	
	TYPE/SIZE: HKV	
	SENS OF ROTATION:CLOCKWISE	
	RING GEAR: SPIRAL DIRECTION RIGHT	
	POSITION OF RING GEAR:RIGHT	
	FLANGE POS.BEVEL DRIVE: MIDDLE	
	FLANGE CONN:AD=150 8X12,1	

# **Technical Cover**

Page 2 from 2

Material number: 4474.053.073



Pos.	Information	Amendment number
	LIMITED-SLIP DIFFERENTIAL	
	TYPE: DL 2400	
	BEVEL SIDE GEAR SPLINE: N 50X1,25	
	INTERLOCK VALUE: 45 PER CENT (%)	
	DRAWINGS:	
	SECT.DRAWING:4474 053 003(0)	
	EINBAU: 4474 653 024(0)	
	TEST INSTRUCT.: 4474 760 004 (3)	
	TEST SPECIFICATION: 4474 760 005(3)	
	ASSEMBLY INSTRUCTION:	
	COVER MOUNTING FACE OF RIM WITHOUT PAINT AND PROTECTED	
	AGAINST CORROSIN	
	AUTOMATIC BRAKE ADJUSTING DEVICE	
	AXIAL PLAY SUN 0,5 - 2,0 MM	
	OIL CAPACITY:	
	TOTAL: CA.42,5 L	
	OIL FILLING: YES	
	OIL SPECIFICATION:SAE 90 LS SPEZ.MIL-L 2105 D	
	BRAKE CONTROL: ATF-OIL/MOTOROIL 10 W	
	WEIGHT-TOTAL:KG	
	FARBE: LIEBHERRGELB	
	PACKING:	
	MISCELLANEOUS/REMARKS:	
	QUANTITY OF LINED DISCS IN TYPE PLATE PUNCH MARK	
	*	

# Assembly group overview

Page 1 from 1

Material number: 4474.053.073



Graphics	Pos.	Material number	Name	Quantit y	Amend. no.	Techn. Info.
4460016010 01	10	4460.016.037	HKV	1		
4474145044 00	20	4474.145.044	AXLE CASING	1		
4474145448 00	30	4474.145.448	AXLE CASING	1		
4474146079 00	40	4474.146.079	OUTPUT	2		
4474147009 00	60	4474.147.009	BRAKE	2		
4143139003 00	80	4143.139.003	TYPE PLATE	1		

Page 1 from 2

Material number: 4474.053.073

Plant: 446001601001

Material-assembly-group-no: 4460.016.037





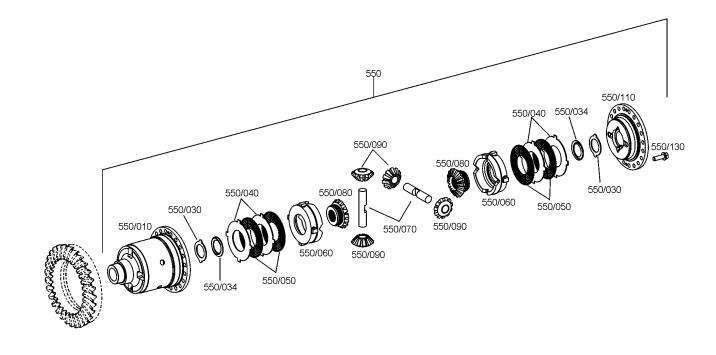
Page 2 from 2

Material number: 4474.053.073

Plant: 446001601002

Material-assembly-group-no: 4460.016.037





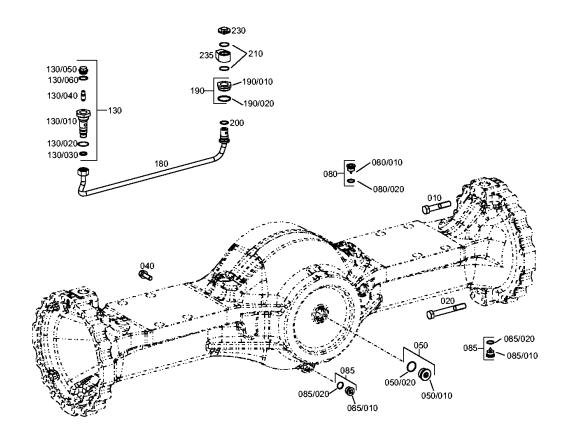
Page 1 from 1

Material number: 4474.053.073

Plant: 447414504400

Material-assembly-group-no: 4474.145.044





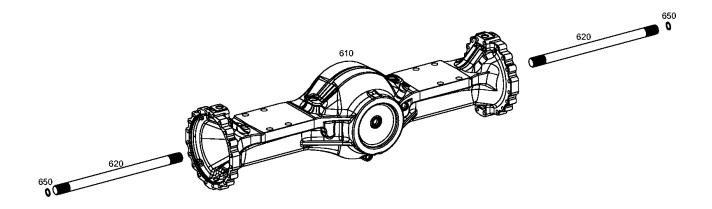
Page 1 from 1

Material number: 4474.053.073

Plant: 447414544800

Material-assembly-group-no: 4474.145.448





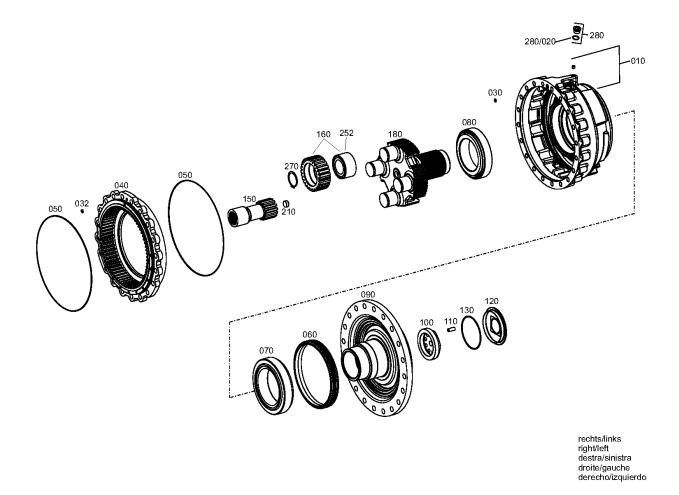
Page 1 from 1

Material number: 4474.053.073

Plant: 447414607900

Material-assembly-group-no: 4474.146.079





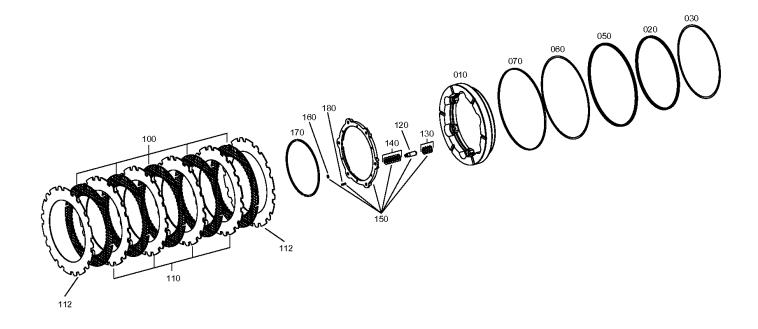
Page 1 from 1

Material number: 4474.053.073

Plant: 447414700900

Material-assembly-group-no: 4474.147.009





Page 1 from 1

Material number: 4474.053.073

Plant: 414313900300

Material-assembly-group-no: 4143.139.003



