

# Spare Parts Catalog MT-L 3105 II Material number: 4474.054.417 Current date: 25.06.2021

ZF Friedrichshafen AG Hauptverwaltung 80038 Friedrichshafen Deutschland Telefon: +49 7541 77-0 Telefax: +49 7541 77-908000 www.zf.com Passau

zuständiges Werk:

#### Notes relating to the spare parts catalog

#### Setup of the spare parts catalog

#### - Cover sheet

- Tecnical Cover (only in SDM print)

Overview of figures

- Figure

- Associated parts list

- Next figure
- Associated parts list
- ...

#### Overview of figures

Bildtafel Figure	Sachnummer Product number	Benennung (Description)	Technische Info Technical info	Description (Benennung)	Menge Quantity	Einheit Unit
068.08.17	1316.170.001	AUSLEGER	WL	SHIFT TURRET	1	Stk
068.08.06	1316.170.031	DECKEL	WL*H-H *VM	COVER	1	Stk
0680814	1316.170.808	DECKEL	WL*AUSL+GEH*H-H*HF160N	COVER	1	Stk
08	1316.170.441	ANSCHLUSSTEILE	WL*NG-VORB*RG-SCHL*168N *BAJONETT	CONNECTING PARTS	1	Stk

The "gap" indicates that there is no separate graphics panel (poster) for this assembly The parts of this assembly are shown with the same mid-section number on the figure

#### Figure and parts list

# 2 01.630 \* 01.600 01.310 01.310 01.310 01.350 \* 01.350 \* 01.360 01.360

#### 1 Positions and subpositions

Pos.	Sachnummer Product number	Benennung (Description)		Description (Benennung)	Menge Quantity	Einheit Unit
0370	1315.201.054	RUECKLAUFBOLZEN	KPL.16S151*SG*L= 79	REV.IDLER SHAFT	1	Stk
/0120	0631.329.293	SPANNSTIFT		SLOT. PIN	1	Stk

Positions marked with "/" are the individual items of a completion

For example: Position 0370 contains a centering pin with the position /0120

#### (2) <u>Combinations with standardized parts</u>

	Sachnummer Product number	Benennung (Description)	Technische Info Technical info	Description (Benennung)	Menge Quantity	Einheit Unit
0630		VERSCHL.SCHR.		SCREW PLUG	1	Stk
	0636.302.067	VERSCHL.SCHR.		SCREW PLUG	1	Stk
	0634.801.249	DICHTRING	A 26 X 31	SEALING RING	1	Stk

The parts list shows the components included in the combination of standardized parts

#### 3 Depiction of position/item number on the figure and in the parts list

01.620 - on the figure 01 relates to the assembly in which the position is included. Due to program-related reasons, it is shown on the figure.

#### 0620 - in the parts list

Pos	Sachnummer	Benennung	Technische Info	Description	Menge	Einheit
	Product number	(Description)	Technical info	(Benennung)	Quantity	Unit
062	0732.040.736	DRUCKFEDER		COMPRESSION SPRING	1	Stk

#### 4 <u>\*-Positions</u>

Positions marked with an \* are optional i.e. inclusion in the parts list is not mandatory. The following note is shown on the figure

*	suivant la nomenciature
	secondo la distina base

(5) Parts, dotted display

Parts with dotted display on the figure are only used for orientation of other parts



#### Technical Cover Page 1 from 2

Material number: 4474.054.417



Pos.	Information	Amendment number
	CUSTOMER: LIEBHERR	
	VEHICLE DESIGNATION: L566/576/580 B-GERAETELINIE	
	TYRE SIZE: 26.5-25RL-2	
	MAX. SPEED: 40,00 KM/H	
	PRODUCT DESCRIPTION: ZF- MULTITRAC-AXLE	
	VEHICLE TYPE: WHEEL LOADER	
	AXLE TYPE: MT-L 3105 II	
	VERSION: RIGID	
	PRODUCTION LOCATION: PASSAU	
	AXLE ARRANGEMENT: FRONT AXLE	
	DIRECTION OF ROTATION: CCW	
	CROWN WHEEL POSITION: RIGHT	
	SPIRAL DIRECTION: LEFT	
	INPUT FLANGE: D 180 10 X M16 X 1,5 X 45	
	FLANGE TO FLANGE DIM.: 2.314 MM	
	AXLE INSTALLATION: SPRING PAD	
	MOUNTING DIMENSIONS: 760X980X1220 12XD=33	
	BRAKE TUBE: INTERNAL	
	MAIN DIFFERENTIAL: LIMITED-SLIP DIFFERENTIAL	
	DIFFERENTIAL TYPE/SIZE: DZ 2700/LKV	
	LOCKING RATIO: 45%	
	AXLE RATIO: 24,666	
	PLANETARY DRIVE: P4, I=6,0	
	HUB SEAL: GLEITRING_FEDERAL_MOGUL	
	BRAKE : SERVICE BRAKE	
	SERVICE BRAKE : 2X MULTI-DISC BRAKE 345X264X8	
	MULTI-DISC BRAKE: SINTER-LINED CLUTCH DISC	
	PISTON SEAL: STANDARD	
	BRAKE PORT SIZE: M18 X 1,5 VERTIKAL	
	RIM PITCH CIRCLE DIAM.: 425,00 MM	
	WHEEL CONNECTION: BOLT 20 X M22 X 1,5 X 75	
	WHEEL NUTS: WITHOUT	
	OIL FILLING AXLE DRIVE: WITH	

#### Technical Cover Page 2 from 2

Material number: 4474.054.417



Pos.	Information	Amendment number
	AXLE OIL COOLING: WITHOUT	
	OIL - GRADE AXLE DRIVE: SAE 90 LS SPEZ-L 2105D	
	OIL - GRADE ALLOWED: TE ML 05	
	PAINTING: FINISH	
	COLOR: TRAFFIC GREY RAL 7043	
	PAINT: GREYBEIGE GROMALIT-2K	
	PAINT-FREE AREA: INPUT FLANGE	
	RIM MOUNTING	
	TYPE PLATE	
	TYPE PLATE: LIEBHERR	
	AXLE BREATHER: SEPARATE ORDER	
	TRAVERSE: REUSABLE FRAME	
	OIL FILL QUANTITY CA: 42,00 L	
	DOCUMENTATION:	
	SECTION DRAWING: 4474.054.433	
	INSTALLATION DRAWING: 4474.654.342	
	INSTALLATION INSTRUCTION: 4474.700.088	
	INSTRUCTION DIFFERENTIAL: 4482.700.005	
	TESTING INSTRUCTION: 4474_760_009	
	ASSEMBLY INSTRUCTION OUTPUT: 4474.700.118	
	ASSEMBLY INSTRUCTION CENTRAL: 4474.700.126	
	ASSEMBLY INSTR. DIFF SET RIGHT 4474.700.175	
	ASSEMBLY INSTRUCTION INPUT: 4474.700.134	

Assembly group overview Page 1 from 1

Material number: 4474.054.417

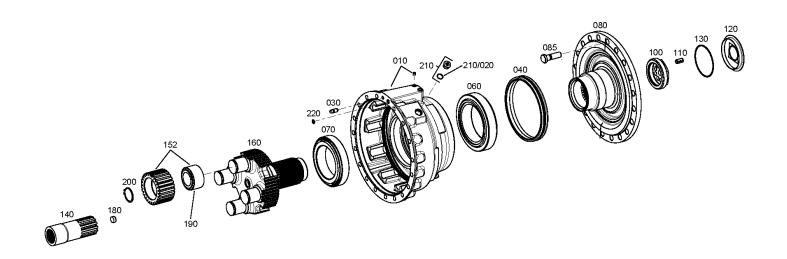


Picture	Pos.	Material number	Name	Quantit y	Amend. no.	Techn. Info.
4474156189 00	10	4474.156.189	OUTPUT	1		
4474157058 00	20	4474.157.058	BRAKE	1		
4474153055 00	60	4474.153.055	AXLE DRIVE HOUSING	1		
4474154066 50	10	4474.154.066	INPUT	1		
4460125065 00	20	4460.125.065	INPUT FLANGE	1		
4482071010 50	30	4482.071.010	DIFFERENTIAL	1		
4474155039 00	70	4474.155.039	AXLE CASING	1		
4474156189 00	130	4474.156.189	OUTPUT	1		
4474157058 00	40	4474.157.058	BRAKE	1		
4474155039 00	80	4474.155.039	AXLE CASING	1		
4474156189 00	140	4474.156.189	OUTPUT	1		
4474157058 00	50	4474.157.058	BRAKE	1		
4474158075 01	160	4474.158.075	AXLE PARTS	1		
4143139003 00	900	4143.139.003	TYPE PLATE	1		
4474298507 00	KIT	4474.298.507	WHEEL HEAD	1		

Page 1 from 1

Material number: 4474.054.417 Picture: 447415618900 Material-assembly-group-no: 4474.156.189

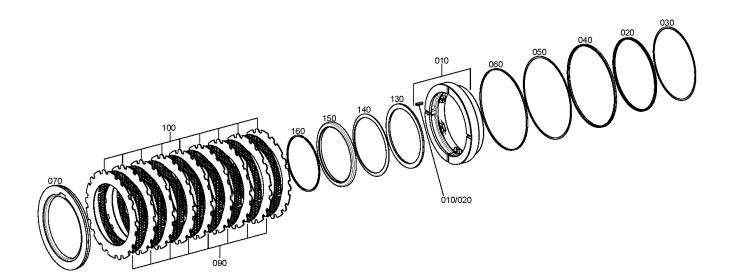




Page 1 from 1

Material number: 4474.054.417 Picture: 447415705800 Material-assembly-group-no: 4474.157.058



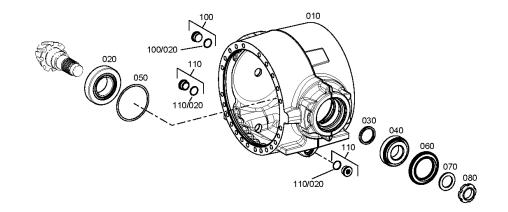


rechts/links right/left destra/sinistra droite/gauche derecho/izquierdo

Page 1 from 1

Material number: 4474.054.417 Picture: 447415305500 Material-assembly-group-no: 4474.153.055





Page 1 from 1

Material number: 4474.054.417 Picture: 447415406650 Material-assembly-group-no: 4474.154.066

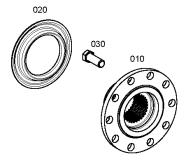




Page 1 from 1

Material number: 4474.054.417 Picture: 446012506500 Material-assembly-group-no: 4460.125.065

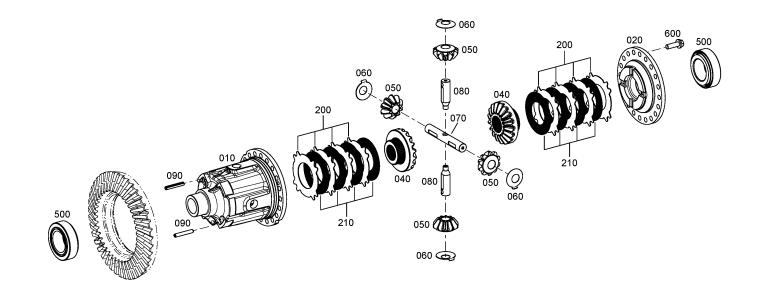




Page 1 from 1

Material number: 4474.054.417 Picture: 448207101050 Material-assembly-group-no: 4482.071.010

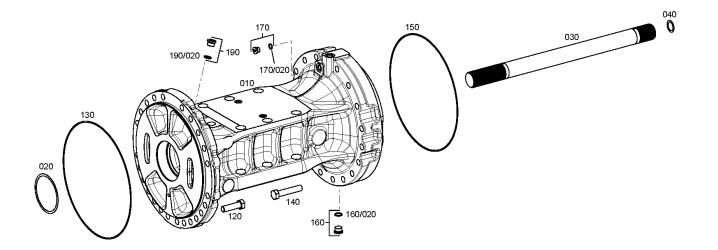




Page 1 from 1

Material number: 4474.054.417 Picture: 447415503900 Material-assembly-group-no: 4474.155.039






Page 1 from 1

Material number: 4474.054.417 Picture: 447415618900 Material-assembly-group-no: 4474.156.189

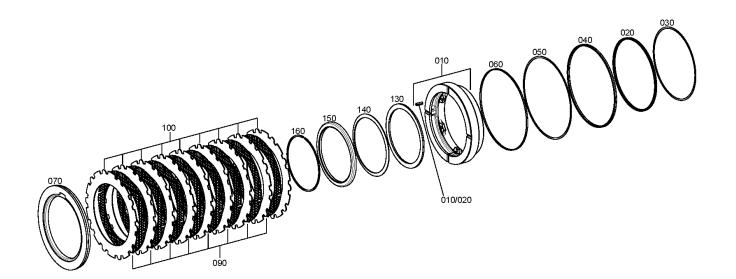




Page 1 from 1

Material number: 4474.054.417 Picture: 447415705800 Material-assembly-group-no: 4474.157.058



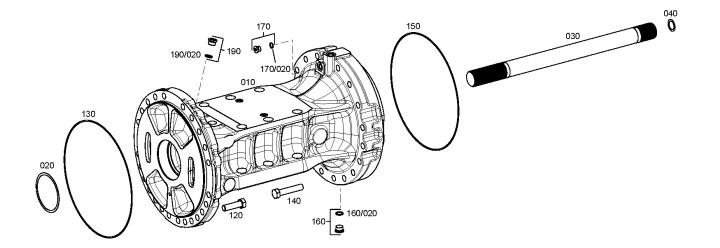


rechts/links right/left destra/sinistra droite/gauche derecho/izquierdo

Page 1 from 1

Material number: 4474.054.417 Picture: 447415503900 Material-assembly-group-no: 4474.155.039






Page 1 from 1

Material number: 4474.054.417 Picture: 447415618900 Material-assembly-group-no: 4474.156.189






Page 1 from 1

Material number: 4474.054.417 Picture: 447415705800 Material-assembly-group-no: 4474.157.058



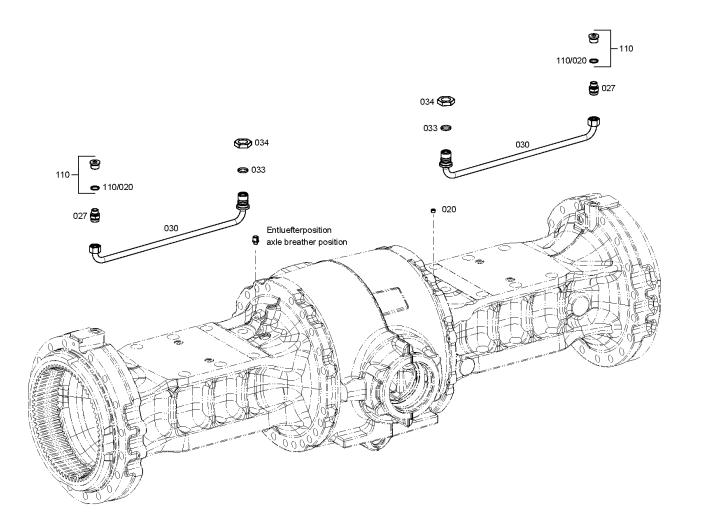


rechts/links right/left destra/sinistra droite/gauche derecho/izquierdo

Page 1 from 1

Material number: 4474.054.417 Picture: 447415807501 Material-assembly-group-no: 4474.158.075

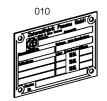




Page 1 from 1

Material number: 4474.054.417 Picture: 414313900300 Material-assembly-group-no: 4143.139.003





Page 1 from 1

Material number: 4474.054.417 Picture: 447429850700 Material-assembly-group-no: 4474.298.507



