

Spare Parts Catalog MT-L 3125 II

Material number: 4474.056.027

Current date: 19.10.2022

ZF Friedrichshafen AG Hauptverwaltung 80038 Friedrichshafen Deutschland

Telefon: +49 7541 77-0

Telefax: +49 7541 77-908000 zuständiges Werk:

www.zf.com Passau

Notes relating to the spare parts catalog

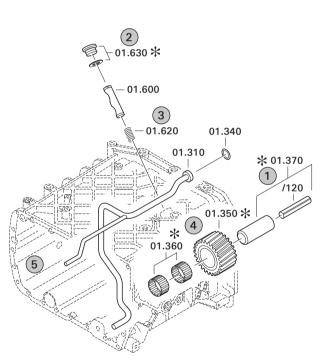


Setup of the spare parts catalog

- Cover sheet
- Tecnical Cover (only in SDM print)
- Overview of figures
- Figure
- Associated parts list
- Next figure
- Associated parts list

- ..

Figure and parts list



Overview of figures

Bildtafel Figure			Technische Info Technical info	Description (Benennung)	Menge Quantity	Einheit Unit
068.08.17	1316.170.001	AUSLEGER	WL	SHIFT TURRET	1	Stk
068.08.06	1316.170.031	DECKEL	WL*H-H *VM	COVER	1	Stk
0680814	1316.170.808	DECKEL	WL*AUSL+GEH*H-H*HF160N	COVER	1	Stk
08	1316.170.441	ANSCHLUSSTEILE	WL*NG-VORB*RG-SCHL*168N *BAJONETT	CONNECTING PARTS	1	Stk

The "gap" indicates that there is no separate graphics panel (poster) for this assembly The parts of this assembly are shown with the same mid-section number on the figure

1 Positions and subpositions

Pos.	Sachnummer Product number	Benennung (Description)		Description (Benennung)	Menge Quantity	Einheit Unit
0370	1315.201.054	RUECKLAUFBOLZEN	KPL.16S151*SG*L= 79	REV.IDLER SHAFT	1	Stk
/0120	0631.329.293	SPANNSTIFT		SLOT. PIN	1	Stk

Positions marked with "/" are the individual items of a completion For example: Position 0370 contains a centering pin with the position /0120

2 Combinations with standardized parts

		Sachnummer Product number	Benennung (Description)		Description (Benennung)	Menge Quantity	Einheit Unit
(0630		VERSCHL.SCHR.		SCREW PLUG	1	Stk
		0636.302.067	VERSCHL.SCHR.		SCREW PLUG	1	Stk
		0634.801.249	DICHTRING	A 26 X 31	SEALING RING	1	Stk

The parts list shows the components included in the combination of standardized parts

3 Depiction of position/item number on the figure and in the parts list

01.620 - on the figure 01 relates to the assembly in which the position is included. Due to program-related reasons, it is shown on the figure.

0620 - in the parts list

Pos.	Sachnummer Product number	Benennung (Description)	Description (Benennung)	Menge Quantity	Einheit Unit
0620	0732.040.736	DRUCKFEDER	COMPRESSION SPRING	1	Stk

(4) *-Positions

Positions marked with an * are optional i.e. inclusion in the parts list is not mandatory. The following note is shown on the figure

je nach Stücklistenausführung depending on spec. number suivant la nomenclature secondo la distina base

(5) Parts, dotted display

Parts with dotted display on the figure are only used for orientation of other parts

Technical Cover

Page 1 from 2

Material number: 4474.056.027



Pos.	Information	Amendment number
	VEHICLE DATA:	
	CUSTOMER: GUANGXI LIUGONG MACHINERY	
	VEHICLE DESIGNATION: CLG888III	
	TYRE SIZE: 29.5 R25L4	
	TYRE RADIUS DYN.: 0,840 M	
	MAX. SPEED: 40 KM/H	
	TRACK WIDTH: 2.450 MM	
	PRODUCT DESCRIPTION: ZF- MULTITRAC-AXLE	
	VEHICLE TYPE: WHEEL LOADER	
	AXLE TYPE: MT-L 3125 II	
	VERSION: RIGID	
	AXLE ARRANGEMENT: FRONT AXLE	
	DIRECTION OF ROTATION:CW	
	CROWN WHEEL POSITION: LEFT	
	SPIRAL DIRECTION: RIGHT	
	INPUT FLANGE: MECH 8,5 C	
	FLANGE TO FLANGE DIM: 2.600 MM	
	AXLE INSTALLATION: SPRING PAD	
	MOUNTING DIMENSIONS: 965X1219X238 8XD=38	
	BRAKE TUBE: INTERNAL	
	MAIN DIFFERENTIAL: NON-SLIP DIFFERENTIAL	
	DIFF. TYPE/SIZE: DHL 5000	
	LOCKING RATIO: 100%	
	DIFFERENTIAL LOCK: DIFFERENTIAL LOCK	
	ACTUATION: HYDRAULIC	
	PORT SIZE: M 12 X 1,5	
	AXLE RATIO: 27,000	
	PLANETARY DRIVE: P4, I=6,353	
	SEALING TYPE OF SHAFT:STANDARD	
	BRAKE : SERVICE BRAKE	
	SERVICE BRAKE : 2X MULTI-DISC BRAKE 446X324X5	
	MULTI-DISC BRAKE: SINTER-LINED CLUTCH DISC	
	PISTON SEAL: STANDARD	

Technical Cover

Page 2 from 2

Material number: 4474.056.027



Pos.	Information	Amendment number
	BRAKE PORT SIZE: M18 X 1,5 VERTIKAL	
	RIM PITCH CIRCLE DIAM:500,00 MM	
	WHEEL CONNECTION: BOLT 23 X M22 X 1,5	
	WHEEL NUTS: WITHOUT	
	OIL FILLING AXLE DRIVE: WITH	
	OIL FILLER: CENTRAL	
	AXLE OIL COOLING: WITHOUT	
	OIL-GRADE AXLE DRIVE: TE ML 05 (TITAN POWERFLUID)	
	OIL-GRADE ALLOWED: TE ML 05 E/F/G	
	PRIMER PAINT: YELLOW RAL 1006	
	PAINT-FREE AREA: INPUT FLANGE	
	TYPE PLATE	
	TYPE PLATE: ZF- STANDARD	
	AXLE BREATHER: WITHOUT	
	OIL FILL QUANTITY CA: 64,00 L	
	DOCUMENTATION:	
	SECTION DRAWING: 4474 055 005	
	INSTALLATION DRAWG.: 4474 655 025	
	INSTALL. INSTRUCTION: 4474.700.088	
	TESTING INSTRUCTION: 4474.760.009	
	ASSEMBLY INSTRUCTION: 4474.700.101	
	REMARKS: 4474.700.096/4474.700.099	

Assembly group overview

Page 1 from 1

Material number: 4474.056.027



Picture	Pos.	Material number	Name	Quantit y	Amend. no.	Techn. Info.
4474152019 50	60	4474.152.019	AXLE DRIVE HOUSING	1		
4474154056 00	10	4474.154.056	INPUT	1		
4460165647 00	20	4460.165.647	INPUT FLANGE	1		
4481171045 00	30	4481.171.045	DIFERENCIAL 5000	1		
4474155051 00	70	4474.155.051	AXLE CASING	1		
4474156126 00	130	4474.156.126	OUTPUT	1		
4474157011 00	40	4474.157.011	BRAKE	1		
4474155051 00	80	4474.155.051	AXLE CASING	1		
4474156126 00	140	4474.156.126	OUTPUT	1		
4474157011 00	50	4474.157.011	BRAKE	1		
4474158010 00	160	4474.158.010	AXLE PARTS	1		
4474298199 00	KIT	4474.298.199	WHEEL HEAD	1		

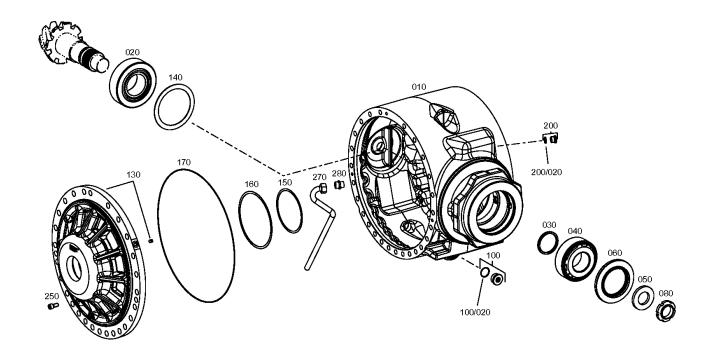
Page 1 from 1

Material number: 4474.056.027

Picture: 447415201950

Material-assembly-group-no: 4474.152.019





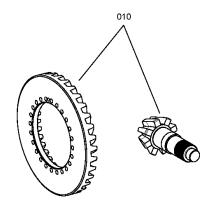
Page 1 from 1

Material number: 4474.056.027

Picture: 447415405600

Material-assembly-group-no: 4474.154.056





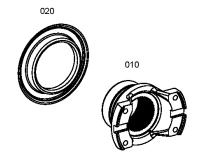
Page 1 from 1

Material number: 4474.056.027

Picture: 446016564700

Material-assembly-group-no: 4460.165.647





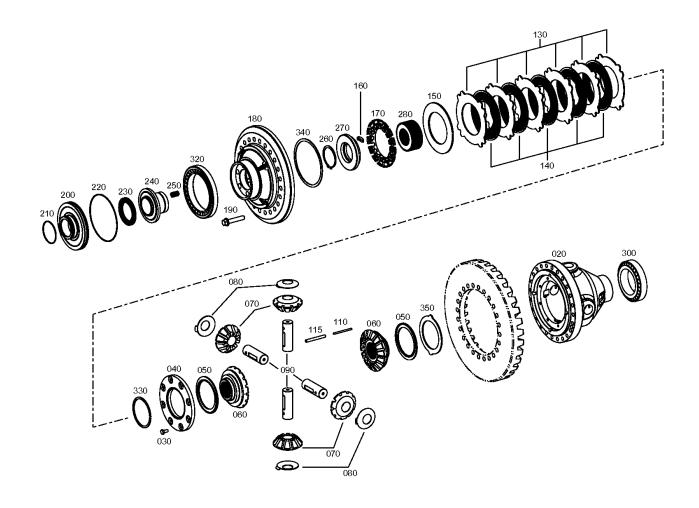
Page 1 from 1

Material number: 4474.056.027

Picture: 448117104500

Material-assembly-group-no: 4481.171.045





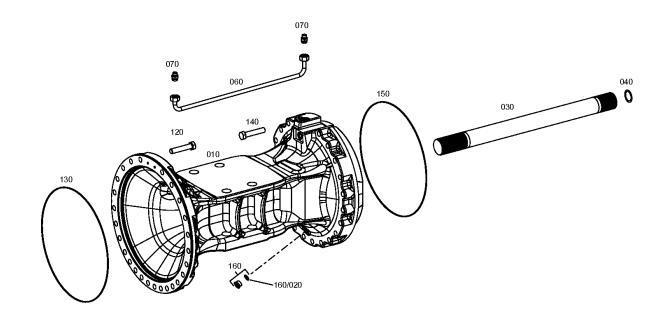
Page 1 from 1

Material number: 4474.056.027

Picture: 447415505100

Material-assembly-group-no: 4474.155.051





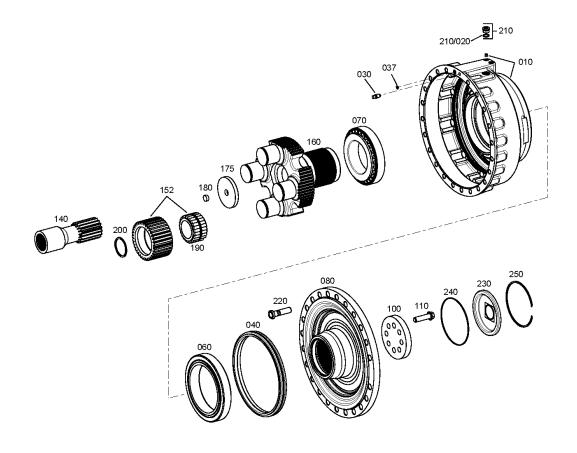
Page 1 from 1

Material number: 4474.056.027

Picture: 447415612600

Material-assembly-group-no: 4474.156.126





rechts/links right/left destra/sinistra droite/gauche derecho/izquierdo

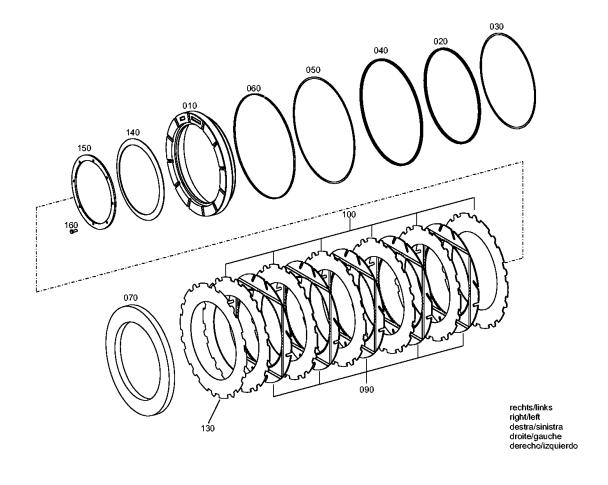
Page 1 from 1

Material number: 4474.056.027

Picture: 447415701100

Material-assembly-group-no: 4474.157.011






Page 1 from 1

Material number: 4474.056.027

Picture: 447415505100

Material-assembly-group-no: 4474.155.051





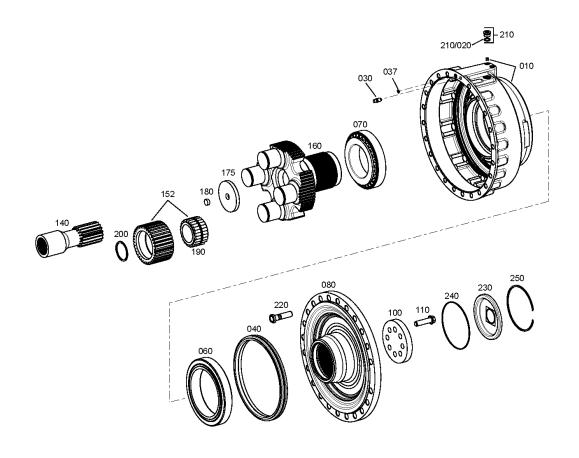
Page 1 from 1

Material number: 4474.056.027

Picture: 447415612600

Material-assembly-group-no: 4474.156.126





rechts/links right/left destra/sinistra droite/gauche derecho/izquierdo

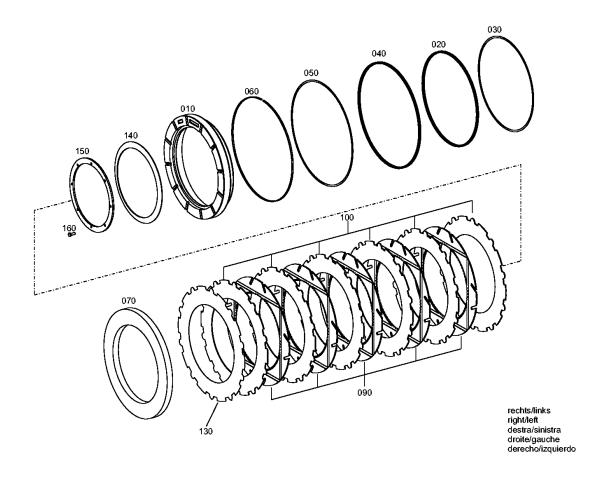
Page 1 from 1

Material number: 4474.056.027

Picture: 447415701100

Material-assembly-group-no: 4474.157.011





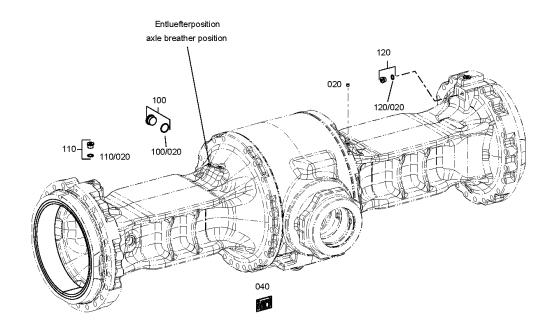
Page 1 from 1

Material number: 4474.056.027

Picture: 447415801000

Material-assembly-group-no: 4474.158.010





Page 1 from 1

Material number: 4474.056.027

Picture: 447429819900

Material-assembly-group-no: 4474.298.199



