

09.08.2023

Spare Parts Catalog RL 82 A

Material number: 4474.075.456

Current date: 02.07.2020

ZF Friedrichshafen AG Hauptverwaltung 80038 Friedrichshafen Deutschland

Telefon: +49 7541 77-0

Telefax: +49 7541 77-908000 zuständiges Werk:

www.zf.com Passau

Notes relating to the spare parts catalog

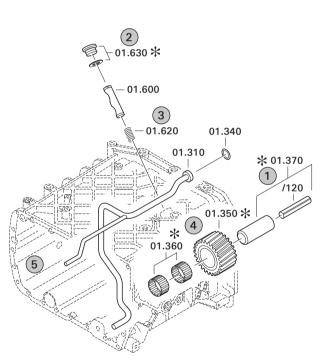


Setup of the spare parts catalog

- Cover sheet
- Tecnical Cover (only in SDM print)
- Overview of figures
- Figure
- Associated parts list
- Next figure
- Associated parts list

- ..

Figure and parts list



Overview of figures

| Bildtafel Figure | | | Technische Info Technical info | Description (Benennung) | Menge Quantity | Einheit Unit |
|---------------------|--------------|----------------|-----------------------------------|----------------------------|-------------------|-----------------|
| 068.08.17 | 1316.170.001 | AUSLEGER | WL | SHIFT TURRET | 1 | Stk |
| 068.08.06 | 1316.170.031 | DECKEL | WL*H-H *VM | COVER | 1 | Stk |
| 0680814 | 1316.170.808 | DECKEL | WL*AUSL+GEH*H-H*HF160N | COVER | 1 | Stk |
| 08 | 1316.170.441 | ANSCHLUSSTEILE | WL*NG-VORB*RG-SCHL*168N *BAJONETT | CONNECTING PARTS | 1 | Stk |

The "gap" indicates that there is no separate graphics panel (poster) for this assembly The parts of this assembly are shown with the same mid-section number on the figure

1 Positions and subpositions

| Pos. | Sachnummer Product number | Benennung (Description) | | Description (Benennung) | Menge Quantity | Einheit Unit |
|-------|------------------------------|----------------------------|---------------------|----------------------------|-------------------|-----------------|
| 0370 | 1315.201.054 | RUECKLAUFBOLZEN | KPL.16S151*SG*L= 79 | REV.IDLER SHAFT | 1 | Stk |
| /0120 | 0631.329.293 | SPANNSTIFT | | SLOT. PIN | 1 | Stk |

Positions marked with "/" are the individual items of a completion For example: Position 0370 contains a centering pin with the position /0120

2 Combinations with standardized parts

| | | Sachnummer Product number | Benennung (Description) | | Description (Benennung) | Menge Quantity | Einheit Unit |
|---|------|------------------------------|----------------------------|-----------|----------------------------|-------------------|-----------------|
| (| 0630 | | VERSCHL.SCHR. | | SCREW PLUG | 1 | Stk |
| | | 0636.302.067 | VERSCHL.SCHR. | | SCREW PLUG | 1 | Stk |
| | | 0634.801.249 | DICHTRING | A 26 X 31 | SEALING RING | 1 | Stk |

The parts list shows the components included in the combination of standardized parts

3 Depiction of position/item number on the figure and in the parts list

01.620 - on the figure 01 relates to the assembly in which the position is included. Due to program-related reasons, it is shown on the figure.

0620 - in the parts list

| Pos. | Sachnummer Product number | Benennung (Description) | Description (Benennung) | Menge Quantity | Einheit Unit |
|------|------------------------------|----------------------------|----------------------------|-------------------|-----------------|
| 0620 | 0732.040.736 | DRUCKFEDER | COMPRESSION SPRING | 1 | Stk |

(4) *-Positions

Positions marked with an * are optional i.e. inclusion in the parts list is not mandatory. The following note is shown on the figure

je nach Stücklistenausführung depending on spec. number suivant la nomenclature secondo la distina base

(5) Parts, dotted display

Parts with dotted display on the figure are only used for orientation of other parts

Technical Cover

Page 1 from 2

Material number: 4474.075.456



| Pos. | Information | Amendment number |
|------|--|------------------|
| | KUNDE: | |
| | IDENT-NR: | |
| | TECHN.FRAGEBOGEN: | |
| | PROJEKT-NR.: | |
| | FAHRZEUGDATEN: | |
| | STADTBUS | |
| | VORDERACHSLAST LEER : TO | |
| | VORDERACHSLAST BELADEN: TO | |
| | BEREIFUNG: EINFACH | |
| | REIFEN: 305/70 R22,5 | |
| | FAHRZEUGMASSE: | |
| | FAHRZEUGMASSE: LEER:, TO | |
| | FAHRZEUGMASSE: BELADEN:T | |
| | RADBOLZEN 10XM22X1,5 | |
| | FELGENTYP: 8.25"X22.5" | |
| | FELGENLOCHKREIS: 335 MM | |
| | ENDGESCHWINDIGK.: 110,0 KM/H | |
| | ZAHL DER ACHSEN: 3 | |
| | RADSTAND: 7000MM | |
| | AGGREGATBESCHREIBUNG: | |
| | ACHSANORDNUNG: VORDERACHSE | |
| | BREMSE: | |
| | SCHEIBENBREMSE: PNEUMATISCH MIT ABS | |
| | BELAG: TEXTAR 7400 | |
| | ZYLINDER: D=24"PNEUMATISCH | |
| | BREMSSATTEL: KNORR SN-7 | |
| | MIT ELEKTR. VERSCHLEISS-ANZEIGE-KONTINUIERLICH | |
| | ZEICHNUNGEN: | |
| | SCHNITT: 4474 075 205() | |
| | EINBAU: 4474 675 344(0) | |
| | PRUEFANWEISUNG: | |
| | MONTAGEHINWEIS: | |
| | FELGENANLAGEFLAECHE MIT ABDECKUNG 4474 385 100 VOR | |

Technical Cover

Page 2 from 2

Material number: 4474.075.456



| Pos. | Information | Amendment number |
|------|--|------------------|
| | FARBE SCHUETZEN. | |
| | ABDECKUNG 4474 385 100 NACH DEM SPRITZEN ENTFERNEN | |
| | UND FELGENANLAGEFL.MIT GEEIGNETEM MITTEL (Z.B.ANTICORIT) | |
| | VOR KORROSION SCHUETZEN | |
| | OELFUELLUNG: NEIN | |
| | GESAMT-TROCKENMASSE: KG | |
| | FARBE: 5 TIEFSCHWARZ RAL 9005 | |
| | VERPACKUNG: | |
| | FARBFREIE UND KORROSIONSGESCHUETZTE FLAECHEN SIEHE EBZ | |

Assembly group overview

Page 1 from 1

Material number: 4474.075.456



| Picture | Pos. | Material number | Name | Quantit y | Amend. no. | Techn. Info. |
|------------------|------|-----------------|-------------|--------------|------------|--------------|
| 4474150338 00 | 10 | 4474.150.338 | WHEEL END | 1 | | |
| 4474150339 00 | | 4474.150.339 | WHEEL END | 1 | | |
| 4474101226 00 | 80 | 4474.101.226 | AXLE CASING | 1 | | |
| 4462123289 01 | 20 | 4462.123.289 | BRAKE | 1 | | |
| 4462123290 01 | 30 | 4462.123.290 | BRAKE | 1 | | |

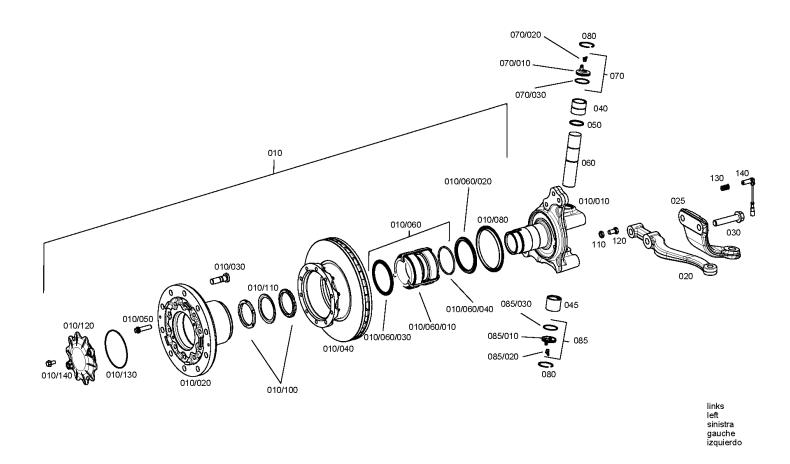
Page 1 from 1

Material number: 4474.075.456

Picture: 447415033800

Material-assembly-group-no: 4474.150.338





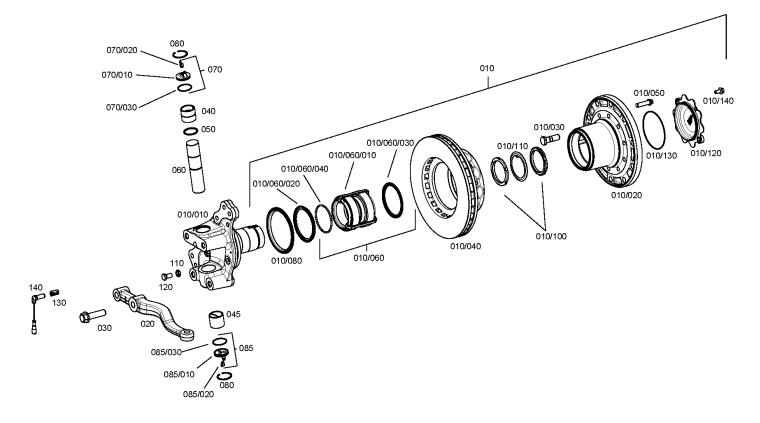
Page 1 from 1

Material number: 4474.075.456

Picture: 447415033900

Material-assembly-group-no: 4474.150.339





rechts right destra droite derecho

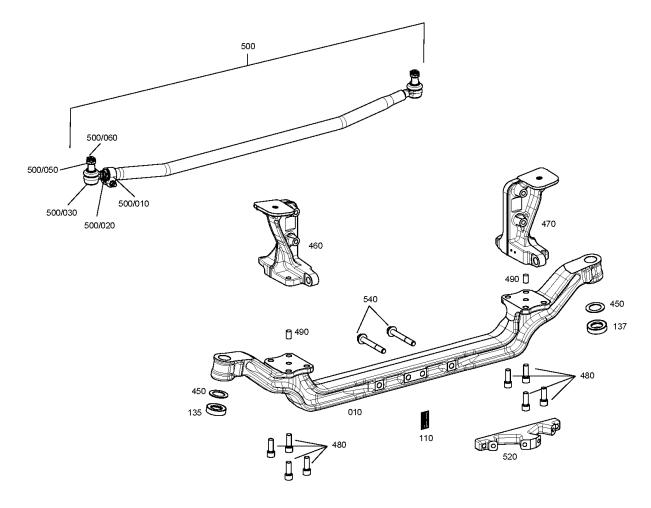
Page 1 from 1

Material number: 4474.075.456

Picture: 447410122600

Material-assembly-group-no: 4474.101.226



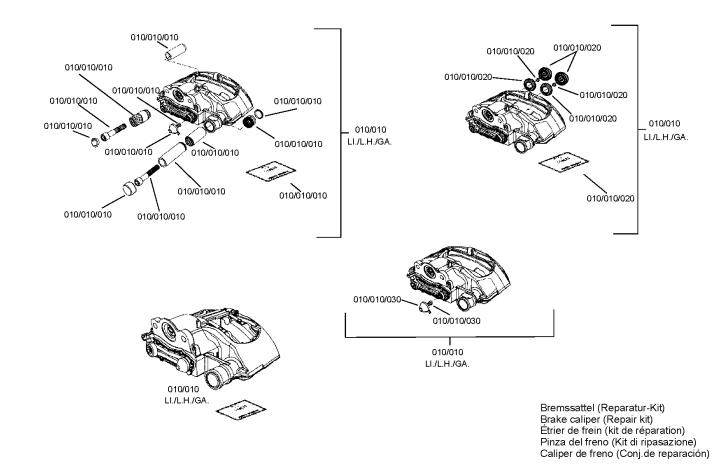


Page 1 from 3

Material number: 4474.075.456

Picture: 446212328901





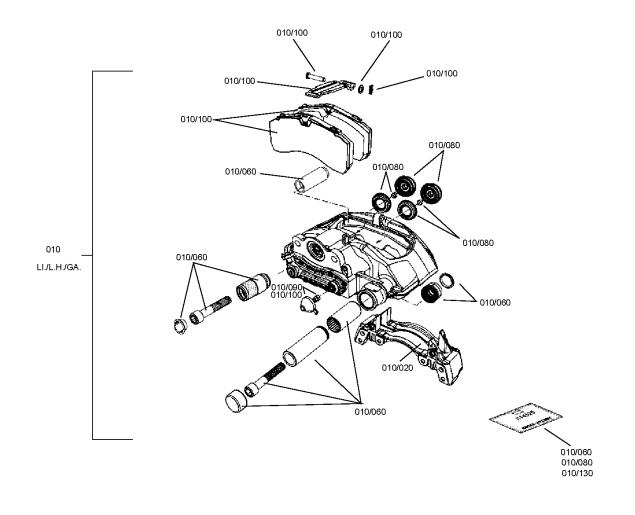
Page 2 from 3

Material number: 4474.075.456

Picture: 446212328902

Material-assembly-group-no: 4462.123.289





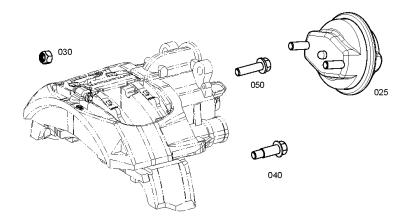
Serienbremse Series brake Frein série Freno di serie Freno de serie

Page 3 from 3

Material number: 4474.075.456

Picture: 446212328903



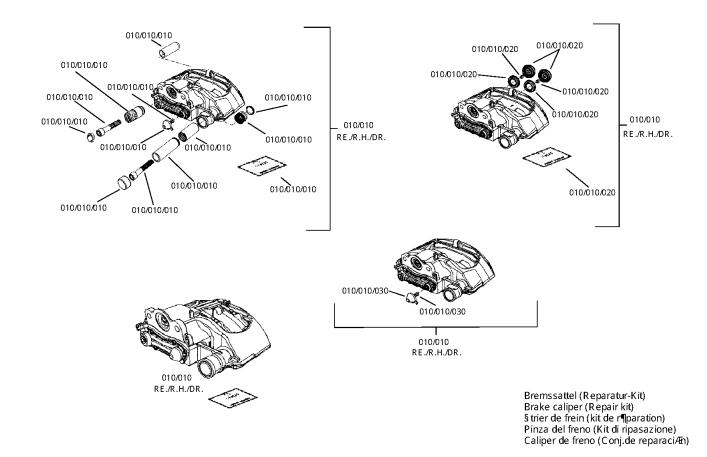


Page 1 from 3

Material number: 4474.075.456

Picture: 446212329001





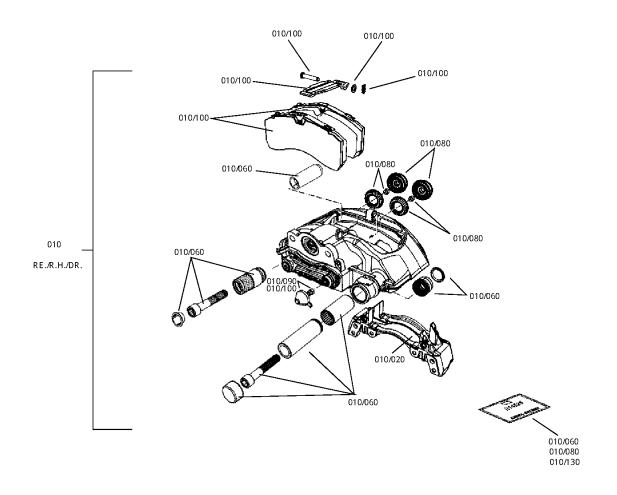
Page 2 from 3

Material number: 4474.075.456

Picture: 446212329002

Material-assembly-group-no: 4462.123.290





S erienbremse S eries brake Frein s¶rie Freno di serie Freno de serie

Page 3 from 3

Material number: 4474.075.456

Picture: 446212329003



