

Spare Parts Catalog RL 85 A Material number: 4474.085.184 Current date: 30.05.2023

ZF Friedrichshafen AG Hauptverwaltung 80038 Friedrichshafen Deutschland Telefon: +49 7541 77-0 Telefax: +49 7541 77-908000 zuständiges Werk: www.zf.com Passau

Notes relating to the spare parts catalog

Setup of the spare parts catalog

- Cover sheet

- Tecnical Cover (only in SDM print)

Overview of figures

- Figure

- Associated parts list

- Next figure
- Associated parts list
- ...

Overview of figures

Bildtafel Figure	Sachnummer Product number	Benennung (Description)	Technische Info Technical info	Description (Benennung)	Menge Quantity	Einheit Unit
068.08.17	1316.170.001	AUSLEGER	WL	SHIFT TURRET	1	Stk
068.08.06	1316.170.031	DECKEL	WL*H-H *VM	COVER	1	Stk
0680814	1316.170.808	DECKEL	WL*AUSL+GEH*H-H*HF160N	COVER	1	Stk
08	1316.170.441	ANSCHLUSSTEILE	WL*NG-VORB*RG-SCHL*168N *BAJONETT	CONNECTING PARTS	1	Stk

The "gap" indicates that there is no separate graphics panel (poster) for this assembly The parts of this assembly are shown with the same mid-section number on the figure

Figure and parts list

2 01.630 * 01.600 01.310 01.310 01.310 01.350 * 01.350 * 01.360 01.360

1 Positions and subpositions

Pos.	Sachnummer Product number	Benennung (Description)		Description (Benennung)	Menge Quantity	Einheit Unit
0370	1315.201.054	RUECKLAUFBOLZEN	KPL.16S151*SG*L= 79	REV.IDLER SHAFT	1	Stk
/0120	0631.329.293	SPANNSTIFT		SLOT. PIN	1	Stk

Positions marked with "/" are the individual items of a completion

For example: Position 0370 contains a centering pin with the position /0120

(2) <u>Combinations with standardized parts</u>

	Sachnummer Product number	Benennung (Description)	Technische Info Technical info	Description (Benennung)	Menge Quantity	Einheit Unit
0630		VERSCHL.SCHR.		SCREW PLUG	1	Stk
	0636.302.067	VERSCHL.SCHR.		SCREW PLUG	1	Stk
	0634.801.249	DICHTRING	A 26 X 31	SEALING RING	1	Stk

The parts list shows the components included in the combination of standardized parts

3 Depiction of position/item number on the figure and in the parts list

01.620 - on the figure 01 relates to the assembly in which the position is included. Due to program-related reasons, it is shown on the figure.

0620 - in the parts list

Pos	Sachnummer	Benennung	Technische Info	Description	Menge	Einheit
	Product number	(Description)	Technical info	(Benennung)	Quantity	Unit
062	0732.040.736	DRUCKFEDER		COMPRESSION SPRING	1	Stk

4 <u>*-Positions</u>

Positions marked with an * are optional i.e. inclusion in the parts list is not mandatory. The following note is shown on the figure

*	suivant la nomenciature
	secondo la distina base

(5) Parts, dotted display

Parts with dotted display on the figure are only used for orientation of other parts



Material number: 4474.085.184



Pos.	Information	Amendment number
	KUNDE: BELKOMMUNMASH	
	IDENT-NR:	
	TECHN.FRAGEBOGEN:	
	2006-086	
	PROJEKT-NR.:	
	FAHRZEUGDATEN:	
	NIEDERFLURBUS	
	VORDERACHSLAST LEER : 4,32TO	
	VORDERACHSLAST BELADEN: 6,5 TO	
	BEREIFUNG: EINFACH	
	REIFEN: 11/70 R 22.5	
	FAHRZEUGMASSE: LEER:T	
	FAHRZEUGMASSE: BELADEN: 18,00T	
	RADBOLZEN 10XM22X1,5	
	FELGENTYP: 8.25"X22.5" /ET 152	
	FELGENLOCHKREIS: 335 MM	
	ENDGESCHWINDIGK.:KM/H	
	ZAHL DER ACHSEN 2	
	RADSTAND: 5900 MM	
	AGGREGATBESCHREIBUNG:	
	ACHSANORDNUNG: V-ACHSE	
	BREMSE:	
	SCHEIBENBREMSE: PNEUMATISCH MIT ABS	
	BELAG: TEXTAR T 7400	
	ZYLINDER: D=24" PNEUMATISCH	
	BREMSSATTEL: KNORR SN-7	
	MIT ELEKTR.VERSCHLEISS-ANZEIGE-SCHLEIFE	
	ZEICHNUNGEN:	
	SCHNITT: 4474 085 125(0)	
	EINBAU: 4474 685 069(0)	
	PRUEFANWEISUNG:	
	MONTAGEHINWEIS:	
	EINSTELLUNG: 2,0 - 5,0 NM LAGERROLLMOMENT O.DICHTUNG	

Technical Cover Page 2 from 2

Material number: 4474.085.184



Pos.	Information	Amendment number
	FELGENANLAGEFLAECHE MIT ABDECKUNG 4474 385 100 VOR	
	FARBE SCHUETZEN.	
	ABDECKUNG 4474 385 100 NACH DEM SPRITZEN ENTFERNEN	
	UND FELGENANLAGEFL.MIT GEEIGNETEM MITTEL (Z.B.ANTICORIT)	
	VOR KORROSION SCHUETZEN	
	FETTEINFUELLMENGE:	
	RADKOPF/JE:CA. 150 - 200 GRAMM	
	FETTFUELLUNG: JA	
	FETTSORTE: FUCHS RENOLIT 283 EP 2 ODER	
	VERGLEICHBARE QUALITAET	
	GESAMT-TROCKENMASSE: KG	
	FARBE: 5 TIEFSCHWARZ RAL 9005	
	VERPACKUNG:	
	AGGREGAT ENTH. DOKUMENTATIONSPFLICHTIGE TEILE	
	FARBFREIE UND KORROSIONSGESCHUETZTE FLAECHEN SIEHE EBZ	

Assembly group overview Page 1 from 1

Material number: 4474.085.184

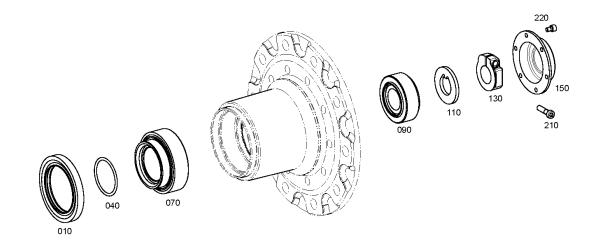


Picture	Pos.	Material number	Name	Quantit y	Amend. no.	Techn. Info.
4474113014 00	60	4474.113.014	OUTPUT	1		
4474113446 00	70	4474.113.446	OUTPUT	1		
4474113014 00	62	4474.113.014	OUTPUT	1		
4474113446 00	72	4474.113.446	OUTPUT	1		
4474101105 00	80	4474.101.105	AXLE CASING	1		
4474114048 00	46	4474.114.048	JOINT HOUSING	1		
4474114049 00	50	4474.114.049	JOINT HOUSING	1		
4474134012 00	300	4474.134.012	SUSPENSION	1		
4462122952 01	10	4462.122.952	BRAKE	1		
4462122953 01	20	4462.122.953	BRAKE	1		
4474298455 00	кіт	4474.298.455	REPAIR KIT	2		

Page 1 from 1

Material number: 4474.085.184 Picture: 447411301400 Material-assembly-group-no: 4474.113.014

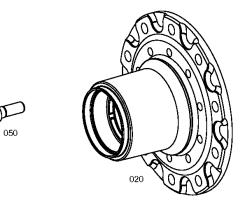




Page 1 from 1

Material number: 4474.085.184 Picture: 447411344600 Material-assembly-group-no: 4474.113.446

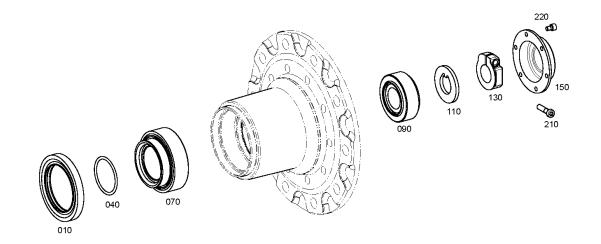




Page 1 from 1

Material number: 4474.085.184 Picture: 447411301400 Material-assembly-group-no: 4474.113.014






Page 1 from 1

Material number: 4474.085.184 Picture: 447411344600 Material-assembly-group-no: 4474.113.446

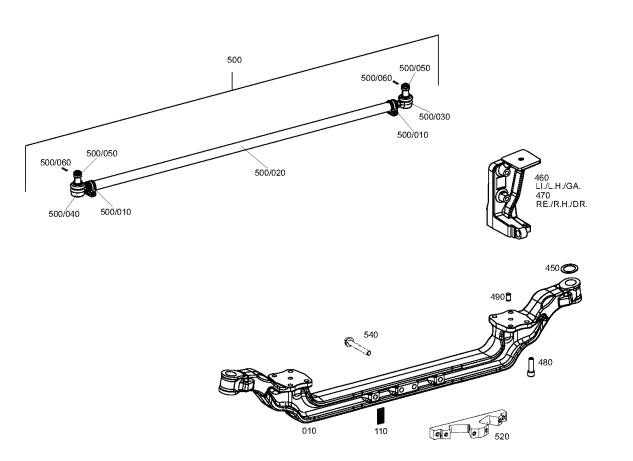




Page 1 from 1

Material number: 4474.085.184 Picture: 447410110500 Material-assembly-group-no: 4474.101.105

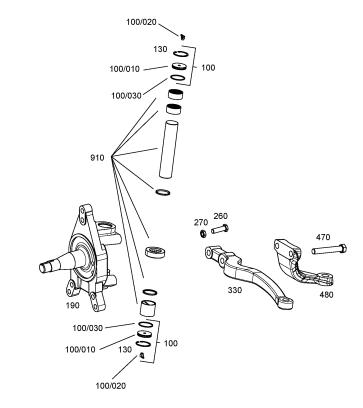




Page 1 from 1

Material number: 4474.085.184 Picture: 447411404800 Material-assembly-group-no: 4474.114.048

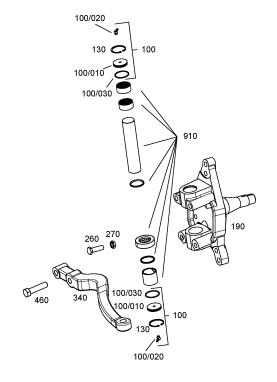




Page 1 from 1

Material number: 4474.085.184 Picture: 447411404900 Material-assembly-group-no: 4474.114.049

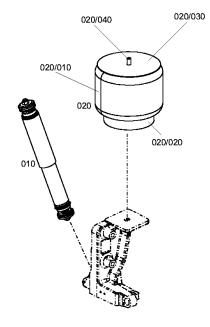




Page 1 from 1

Material number: 4474.085.184 Picture: 447413401200 Material-assembly-group-no: 4474.134.012

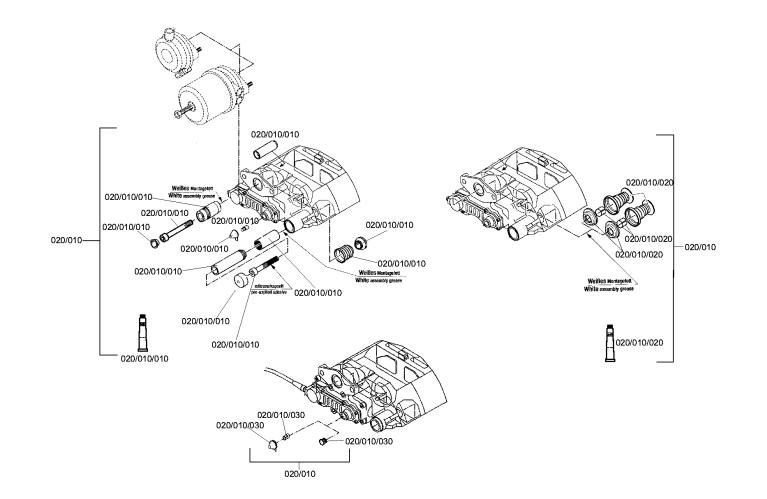




Page 1 from 3

Material number: 4474.085.184 Picture: 446212295201 Material-assembly-group-no: 4462.122.952

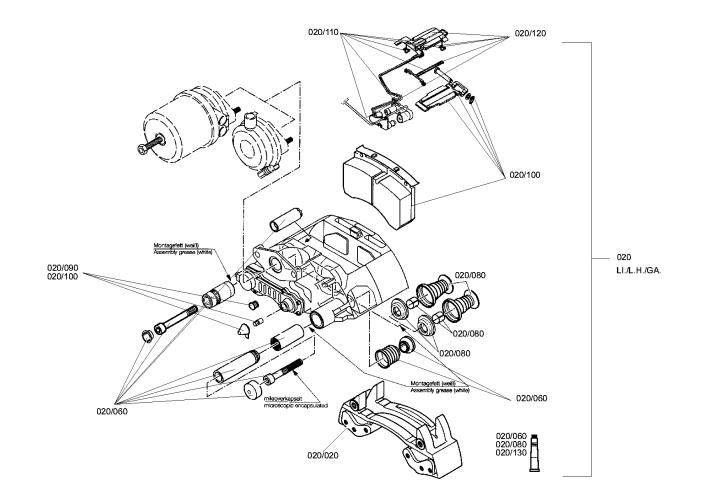




Picture Page 2 from 3

Material number: 4474.085.184 Picture: 446212295202 Material-assembly-group-no: 4462.122.952

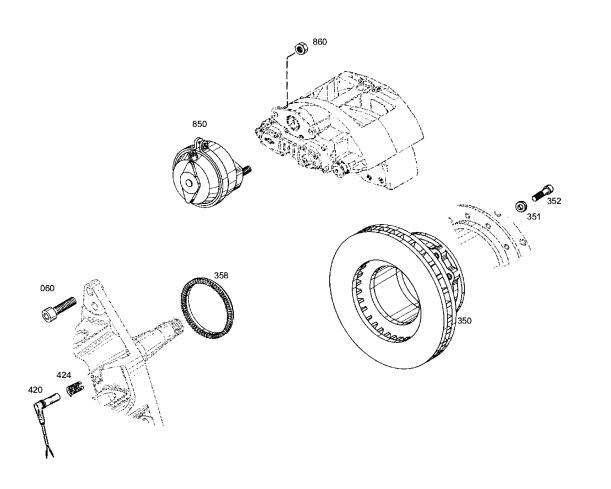




Page 3 from 3

Material number: 4474.085.184 Picture: 446212295203 Material-assembly-group-no: 4462.122.952

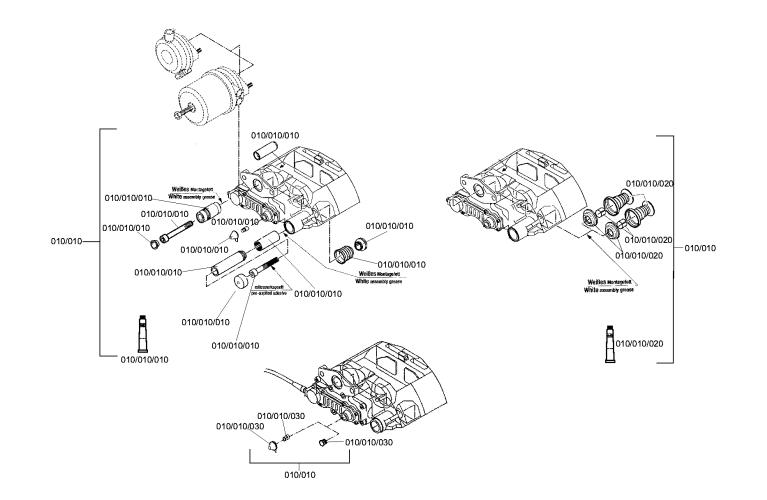




Page 1 from 3

Material number: 4474.085.184 Picture: 446212295301 Material-assembly-group-no: 4462.122.953

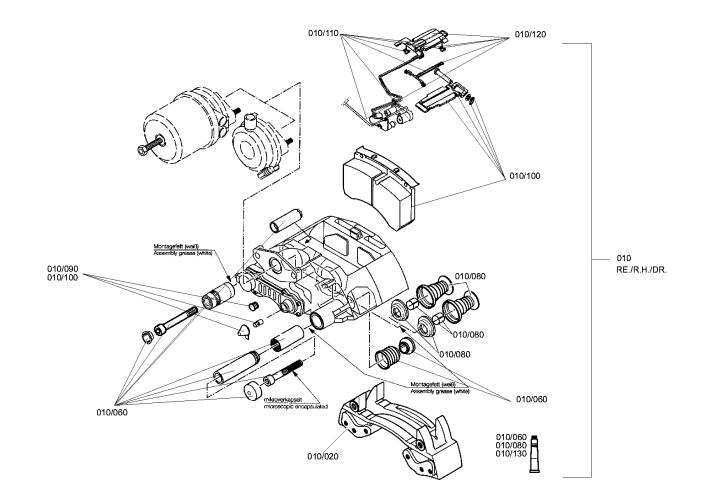




Picture Page 2 from 3

Material number: 4474.085.184 Picture: 446212295302 Material-assembly-group-no: 4462.122.953

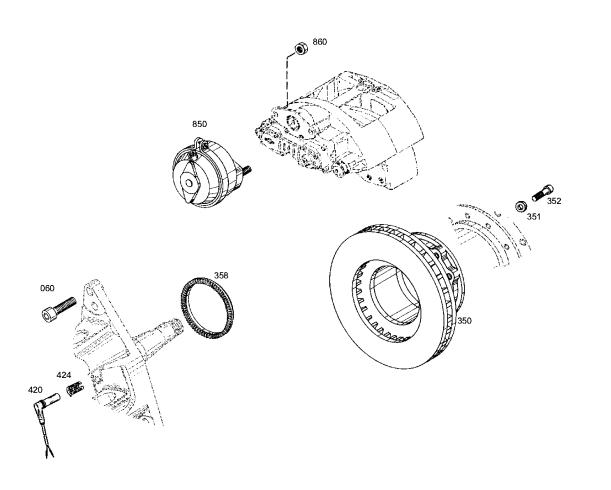




Page 3 from 3

Material number: 4474.085.184 Picture: 446212295303 Material-assembly-group-no: 4462.122.953





Page 1 from 1

Material number: 4474.085.184 Picture: 447429845500 Material-assembly-group-no: 4474.298.455



