

16.05.2023

# Spare Parts Catalog AS 2045

Material number: 4475.006.036

Current date: 16.05.2023

ZF Friedrichshafen AG Hauptverwaltung 80038 Friedrichshafen Deutschland

Telefon: +49 7541 77-0

Telefax: +49 7541 77-908000 zuständiges Werk:

www.zf.com Passau

## Notes relating to the spare parts catalog

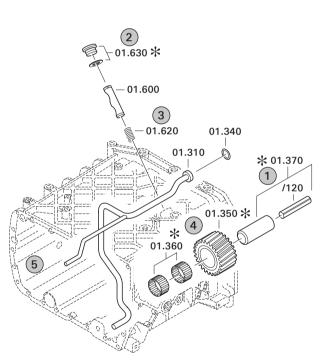


#### Setup of the spare parts catalog

- Cover sheet
- Tecnical Cover (only in SDM print)
- Overview of figures
- Figure
- Associated parts list
- Next figure
- Associated parts list

- ..

#### Figure and parts list



#### Overview of figures

Bildtafel Figure	Sachnummer Benennung Product number (Description)		Technische Info Technical info	Description (Benennung)	Menge Quantity	Einheit Unit
068.08.17	1316.170.001	AUSLEGER	WL	SHIFT TURRET	1	Stk
068.08.06	1316.170.031	DECKEL	WL*H-H *VM	COVER	1	Stk
0680814	1316.170.808	DECKEL	WL*AUSL+GEH*H-H*HF160N	COVER	1	Stk
08	1316.170.441	ANSCHLUSSTEILE	WL*NG-VORB*RG-SCHL*168N *BAJONETT	CONNECTING PARTS	1	Stk

The "gap" indicates that there is no separate graphics panel (poster) for this assembly The parts of this assembly are shown with the same mid-section number on the figure

#### 1 Positions and subpositions

Pos.	Sachnummer Product number	Benennung (Description)		Description (Benennung)	Menge Quantity	Einheit Unit
0370	1315.201.054	RUECKLAUFBOLZEN	KPL.16S151*SG*L= 79	REV.IDLER SHAFT	1	Stk
/0120	0631.329.293	SPANNSTIFT		SLOT. PIN	1	Stk

Positions marked with "/" are the individual items of a completion For example: Position 0370 contains a centering pin with the position /0120

#### 2 Combinations with standardized parts

		Sachnummer Product number	Benennung (Description)		Description (Benennung)	Menge Quantity	Einheit Unit
(	0630		VERSCHL.SCHR.		SCREW PLUG	1	Stk
		0636.302.067	VERSCHL.SCHR.		SCREW PLUG	1	Stk
		0634.801.249	DICHTRING	A 26 X 31	SEALING RING	1	Stk

The parts list shows the components included in the combination of standardized parts

#### 3 Depiction of position/item number on the figure and in the parts list

01.620 - on the figure 01 relates to the assembly in which the position is included. Due to program-related reasons, it is shown on the figure.

#### 0620 - in the parts list

Pos.	Sachnummer Product number	Benennung (Description)	Description (Benennung)	Menge Quantity	Einheit Unit
0620	0732.040.736	DRUCKFEDER	COMPRESSION SPRING	1	Stk

#### (4) \*-Positions

Positions marked with an \* are optional i.e. inclusion in the parts list is not mandatory. The following note is shown on the figure

je nach Stücklistenausführung depending on spec. number suivant la nomenclature secondo la distina base

#### (5) Parts, dotted display

Parts with dotted display on the figure are only used for orientation of other parts

## **Technical Cover**

Page 1 from 2

Material number: 4475.006.036



Pos.	Information	Amendment number
	KUNDE:DEUTZ FAHR AGRARTECHNIK GMBH	
	IDENT-NR:9.0441 2811 KY	
	QUESTIONNAIRE:	
	WITHOUT	
	PROJEKT-NR.:21233	
	VEHICLE DATA:	
	SCHLEPPER TM	
	MOTORLEISTUNG: P= 85 KW BEI N=2400 UPM	
	ENGINE POWER: P=107 KW IN N=2400 UPM	
	TYRES: SINGLE	
	TIRES:	
	RIM PITCH CIRCLE DIA: 275 MM	
	PRODUCT DESCRIPTION:	
	ANTRIEB:SEITLICH 45 MM	
	MOUNTING POSITION:FRONT AXLE	
	UEBERSETZUNG GES:I= 15,86	
	PLANETARY DRIVE: I= 6,00 P3-207-44	
	KEGELTRIEB: I= 2,64 Z=37/14	
	MOUNTING: SUSPENSION MID POSITION	
	FLANSCHMASS: L=1710	
	ARBEITSZYLINDER: INTEGRIERT/KARTUSCHE	
	INPUT:	
	TYPE: AE 400K	
	SENS OF ROTATION:CLOCKWISE	
	RING GEAR: SPIRAL DIRECTION RIGHT	
	FLANGE POSITION CONE-PULLEY-DRIVE: CENTER LEFT	
	FLANSCH AD=120 *LZ= 8 *D=M10,1	
	LIMITED-SLIP DIFFERENTIAL	
	TYP/GROESSE: DHL 400 MIT D 400	
	BEVEL SIDE GEAR SPLINE:N32X1,25	
	INTERLOCK VALUE:	
	DRAWINGS:	
	SCHNITT: 4475 006 024(0)	

## **Technical Cover**

Page 2 from 2

Material number: 4475.006.036



Pos.	Information	Amendment number
	EINBAU: 4475 606 017(0)	
	EINSTELL-VOR:4481 700 003( )	
	TEST SPECIFICATION: 4475 760 003(2)	
	ASSEMBLY INSTRUCTION:	
	IDENT-NR.:0441 2811KY U.APL 2045 IN TYPENSCHILD PRAEGEN	
	POSITION OF RING GEAR: LEFT IN DIRECTION OF MOTION	
	RITZELEINSTELLMASS: 131,	
	*	
	MONTAGEVORSCHRNABENDICHTUNG 4475 507 001	
	UNLIKE FROM TEST INSTRUCTION: TOE-IN 0 - 3 MM	
	INSTRUCTION FEET AXLE LEG FICTION 4475 504 001	
	OIL CAPACITY:	
	ACHSBRUECKE: CA. 5,50L	
	PLANETARY DRIVE: (APPRX) 0,80L	
	GESAMT: CA. 7,10L	
	OIL FILLING: YES	
	OIL SPECIFICATION:SAE 90 LS SPEZ.MIL-L 2105 D	
	GESAMT-TROCKENMASSE: 390KG	
	COLOUR: 5 BLACK RAL 9005	
	PACKING:	
	MISCELLANEOUS/REMARKS:	
	*	

# Assembly group overview

Page 1 from 1

Material number: 4475.006.036



Picture	Pos.	Material number	Name	Quantit y	Amend. no.	Techn. Info.
4475102002 01	10	4475.102.020	INPUT	1		
4475102002 02	20	4475.102.419	INPUT	1		
4481171001 00	30	4481.171.011	LIMIT.SLIP DIFF	1		
4475101002 01	70	4475.101.078	AXLE CASING	1		
02	80	4475.101.487	AXLE CASING	1		
4475103001 01	90	4475.103.033	JOINT HOUSING	1		
4475103001 02	100	4475.103.417	JOINT HOUSING	1		
4475104002 00	110	4475.104.015	PLANETARY DRIVE	1		
4475105001 00	120	4475.105.041	STEERING	1		

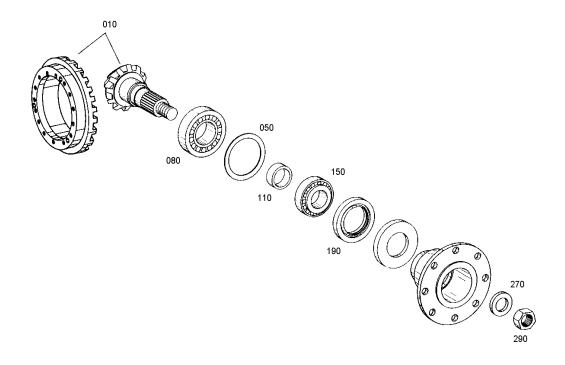
Page 1 from 1

Material number: 4475.006.036

Picture: 447510200201

Material-assembly-group-no: 4475.102.020





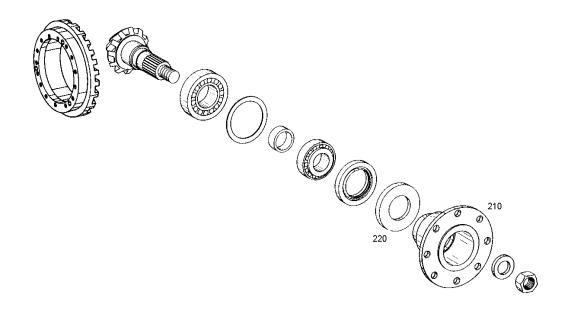
Page 1 from 1

Material number: 4475.006.036

Picture: 447510200202

Material-assembly-group-no: 4475.102.419





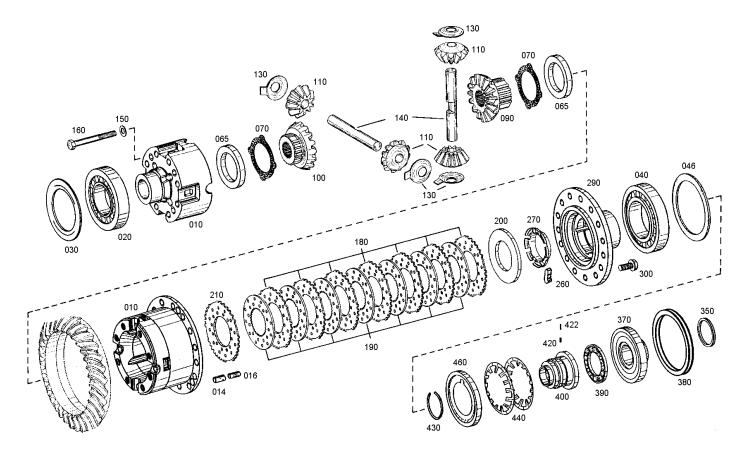
Page 1 from 1

Material number: 4475.006.036

Picture: 448117100100

Material-assembly-group-no: 4481.171.011





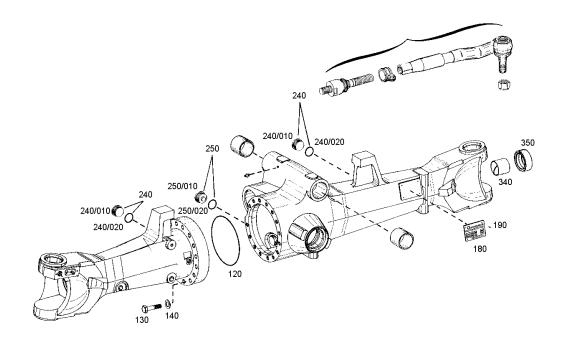
Page 1 from 1

Material number: 4475.006.036

Picture: 447510100201

Material-assembly-group-no: 4475.101.078





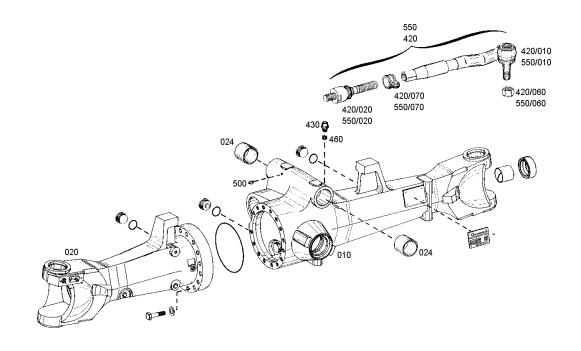
Page 1 from 1

Material number: 4475.006.036

Picture: 447510100202

Material-assembly-group-no: 4475.101.487





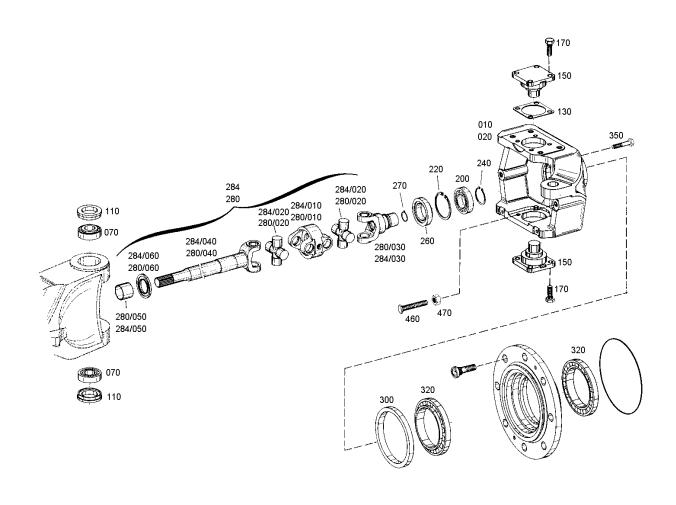
Page 1 from 1

Material number: 4475.006.036

Picture: 447510300101

Material-assembly-group-no: 4475.103.033





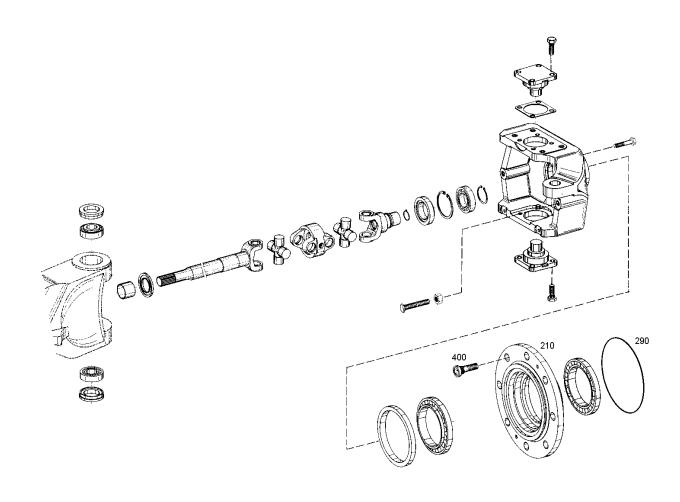
Page 1 from 1

Material number: 4475.006.036

Picture: 447510300102

Material-assembly-group-no: 4475.103.417





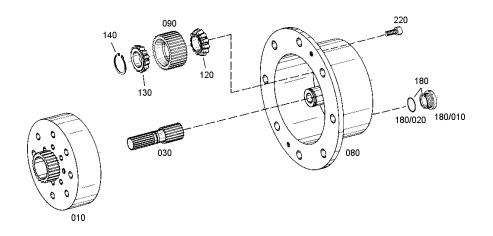
Page 1 from 1

Material number: 4475.006.036

Picture: 447510400200

Material-assembly-group-no: 4475.104.015





Page 1 from 1

Material number: 4475.006.036

Picture: 447510500100

Material-assembly-group-no: 4475.105.041



