

# Spare Parts Catalog MT-C 3075

Material number: 4475.019.100

Current date: 30.06.2022

ZF Friedrichshafen AG Hauptverwaltung 80038 Friedrichshafen Deutschland

Telefon: +49 7541 77-0

Telefax: +49 7541 77-908000 zuständiges Werk:

www.zf.com Passau

## Notes relating to the spare parts catalog

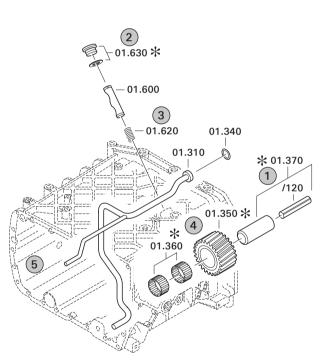


#### Setup of the spare parts catalog

- Cover sheet
- Tecnical Cover (only in SDM print)
- Overview of figures
- Figure
- Associated parts list
- Next figure
- Associated parts list

- ..

#### Figure and parts list



#### Overview of figures

Bildtafel Figure			Technische Info Technical info	Description (Benennung)	Menge Quantity	Einheit Unit
068.08.17	1316.170.001	AUSLEGER	WL	SHIFT TURRET	1	Stk
068.08.06	1316.170.031	DECKEL	WL*H-H *VM	COVER	1	Stk
0680814	1316.170.808	DECKEL	WL*AUSL+GEH*H-H*HF160N	COVER	1	Stk
08	1316.170.441	ANSCHLUSSTEILE	WL*NG-VORB*RG-SCHL*168N *BAJONETT	CONNECTING PARTS	1	Stk

The "gap" indicates that there is no separate graphics panel (poster) for this assembly The parts of this assembly are shown with the same mid-section number on the figure

#### 1 Positions and subpositions

Pos.	Sachnummer Product number	Benennung (Description)		Description (Benennung)	Menge Quantity	Einheit Unit
0370	1315.201.054	RUECKLAUFBOLZEN	KPL.16S151*SG*L= 79	REV.IDLER SHAFT	1	Stk
/0120	0631.329.293	SPANNSTIFT		SLOT. PIN	1	Stk

Positions marked with "/" are the individual items of a completion For example: Position 0370 contains a centering pin with the position /0120

#### 2 Combinations with standardized parts

		Sachnummer Product number	Benennung (Description)		Description (Benennung)	Menge Quantity	Einheit Unit
(	0630		VERSCHL.SCHR.		SCREW PLUG	1	Stk
		0636.302.067	VERSCHL.SCHR.		SCREW PLUG	1	Stk
		0634.801.249	DICHTRING	A 26 X 31	SEALING RING	1	Stk

The parts list shows the components included in the combination of standardized parts

#### 3 Depiction of position/item number on the figure and in the parts list

01.620 - on the figure 01 relates to the assembly in which the position is included. Due to program-related reasons, it is shown on the figure.

#### 0620 - in the parts list

Pos.	Sachnummer Product number	Benennung (Description)	Description (Benennung)	Menge Quantity	Einheit Unit
0620	0732.040.736	DRUCKFEDER	COMPRESSION SPRING	1	Stk

#### (4) \*-Positions

Positions marked with an \* are optional i.e. inclusion in the parts list is not mandatory. The following note is shown on the figure

je nach Stücklistenausführung depending on spec. number suivant la nomenclature secondo la distina base

#### (5) Parts, dotted display

Parts with dotted display on the figure are only used for orientation of other parts

## **Technical Cover**

Page 1 from 2

Material number: 4475.019.100



Pos.	Information	Amendment number
	CUSTOMER:	
	IDENT-NO.: WITHOUT	
	QUESTIONNAIRE:	
	PROJECT-NO.:	
	VEHICLE DATA:	
	ENGINE POWER: P=198 KW / 102 KW	
	TYRES: SINGLE	
	RIM PITCH CIRCLE DIA: 203,2 MM	
	MAX.SPEED: 16,0 KM/H	
	PRODUCT DESCRIPTION:	
	AXLE ARRANGEMENT: REAR AXLE	
	RATIO TOTAL: I=46,63	
	PLANETARY DRIVE:I=6,40 P3-245-52	
	BEVELGEAR SET: I= 7,29 T=51/7	
	FIXING: SPRING DETENT L= 892/994	
	FLANGE DISTANCE: L=1593	
	BRAKE:	
	MULTI DISC BRAKE:HYDR. 232X154X3	
	AIR PRESSURE: MIN.:12BAR MAX:25 BAR	
	LINING DISC: 3 PIECES	
	INPUT:	
	TYPE:	
	SENS OF ROTATION:COUNTER CLOCKWISE	
	RING GEAR: SPIRAL DIRECTION RIGHT	
	FLANGE POSITION: HYPOID DRIVE	
	TYPE: NO-SPIN	
	BEVEL SIDE GEAR SPLINE: N 42X1,25	
	DRAWINGS:	
	SECT.DRAWING: 4475 019 104(0)	
	EINBAU: 4475 619 007	
	TEST SPECIFICATION: 4475 760 007()	
	OIL CAPACITY:	
	TOTAL: CA. 15,00L	

## **Technical Cover**

Page 2 from 2

Material number: 4475.019.100



Pos.	Information	Amendment number
	OIL FILLING: YES	
	OIL SPECIFICATION: TE-ML05	
	WEIGHT TOTAL: 486KG	
	COLOUR: 5 BLACK RAL 9005	
	*	

## Assembly group overview

Page 1 from 1

Material number: 4475.019.100



Picture	Pos.	Material number	Name	Quantit y	Amend. no.	Techn. Info.
4475102106 00	10	4475.102.106	INPUT	1		
4461101001 00	300	4461.101.052	DIFFERENTIAL	1		
4475101021 01	70	4475.101.085	AXLE CASING	1		
4475101021 02	80	4475.101.523	AXLE CASING	1		
4475106025 00	40	4475.106.061	MULTIDISK BRAKE	1		
4475120008 00	130	4475.120.008	OUTPUT	1		
	KIT	4475.298.111	PLANETARY GEAR	1		

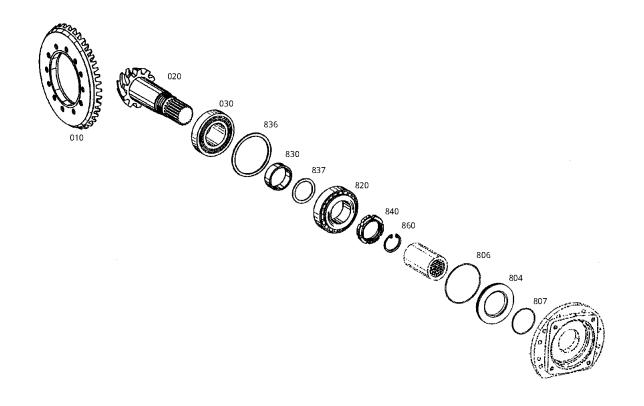
Page 1 from 1

Material number: 4475.019.100

Picture: 447510210600

Material-assembly-group-no: 4475.102.106





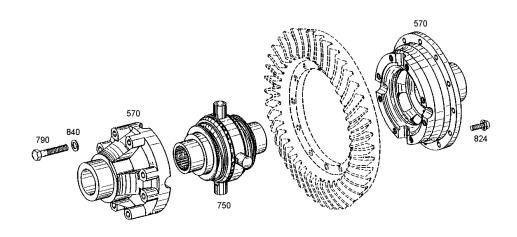
Page 1 from 1

Material number: 4475.019.100

Picture: 446110100100

Material-assembly-group-no: 4461.101.052





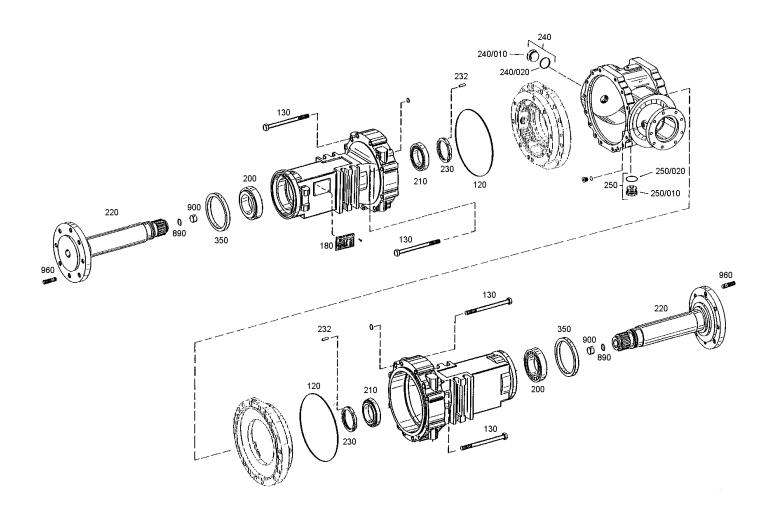
Page 1 from 1

Material number: 4475.019.100

Picture: 447510102101

Material-assembly-group-no: 4475.101.085





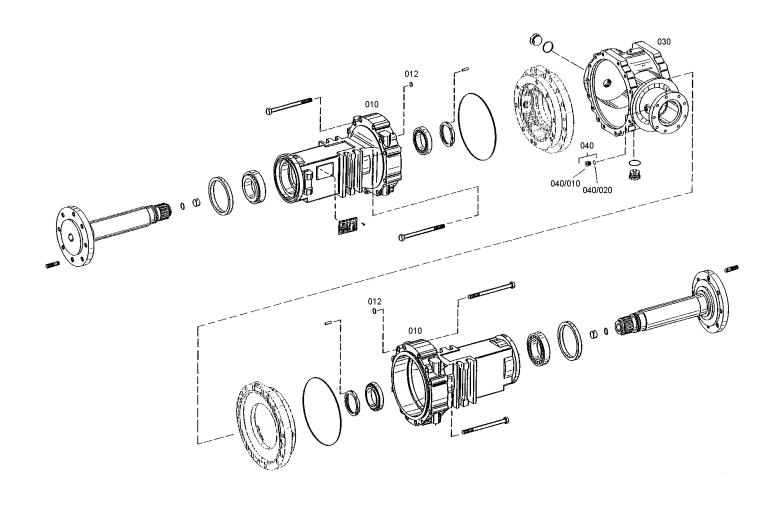
Page 1 from 1

Material number: 4475.019.100

Picture: 447510102102

Material-assembly-group-no: 4475.101.523





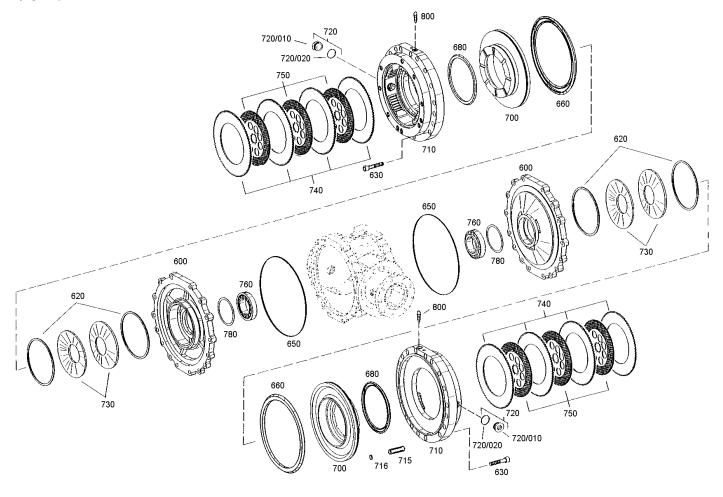
Page 1 from 1

Material number: 4475.019.100

Picture: 447510602500

Material-assembly-group-no: 4475.106.061





Page 1 from 1

Material number: 4475.019.100

Picture: 447512000800

Material-assembly-group-no: 4475.120.008



