

Spare Parts Catalog MT-B 3070

Material number: 4475.059.054

Current date: 23.03.2023

ZF Friedrichshafen AG Hauptverwaltung 80038 Friedrichshafen Deutschland

Telefon: +49 7541 77-0

Telefax: +49 7541 77-908000 zuständiges Werk:

www.zf.com Passau

Notes relating to the spare parts catalog

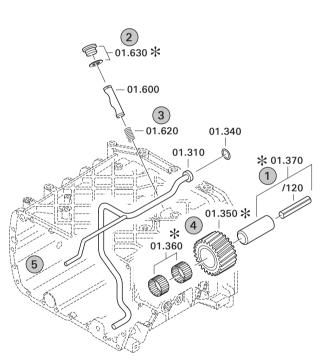


Setup of the spare parts catalog

- Cover sheet
- Tecnical Cover (only in SDM print)
- Overview of figures
- Figure
- Associated parts list
- Next figure
- Associated parts list

- ..

Figure and parts list



Overview of figures

Bildtafel Figure	Sachnummer Product number	Benennung (Description)	Technische Info Technical info	Description (Benennung)	Menge Quantity	Einheit Unit
068.08.17	1316.170.001	AUSLEGER	WL	SHIFT TURRET	1	Stk
068.08.06	1316.170.031	DECKEL	WL*H-H *VM	COVER	1	Stk
0680814	1316.170.808	DECKEL	WL*AUSL+GEH*H-H*HF160N	COVER	1	Stk
08	1316.170.441	ANSCHLUSSTEILE	WL*NG-VORB*RG-SCHL*168N *BAJONETT	CONNECTING PARTS	1	Stk

The "gap" indicates that there is no separate graphics panel (poster) for this assembly The parts of this assembly are shown with the same mid-section number on the figure

1 Positions and subpositions

Pos.	Sachnummer Product number	Benennung (Description)		Description (Benennung)	Menge Quantity	Einheit Unit
0370	1315.201.054	RUECKLAUFBOLZEN	KPL.16S151*SG*L= 79	REV.IDLER SHAFT	1	Stk
/0120	0631.329.293	SPANNSTIFT		SLOT. PIN	1	Stk

Positions marked with "/" are the individual items of a completion For example: Position 0370 contains a centering pin with the position /0120

2 Combinations with standardized parts

		Sachnummer Product number	Benennung (Description)		Description (Benennung)	Menge Quantity	Einheit Unit
(0630		VERSCHL.SCHR.		SCREW PLUG	1	Stk
		0636.302.067	VERSCHL.SCHR.		SCREW PLUG	1	Stk
		0634.801.249	DICHTRING	A 26 X 31	SEALING RING	1	Stk

The parts list shows the components included in the combination of standardized parts

3 Depiction of position/item number on the figure and in the parts list

01.620 - on the figure 01 relates to the assembly in which the position is included. Due to program-related reasons, it is shown on the figure.

0620 - in the parts list

Pos.	Sachnummer Product number	Benennung (Description)	Description (Benennung)	Menge Quantity	Einheit Unit
0620	0732.040.736	DRUCKFEDER	COMPRESSION SPRING	1	Stk

(4) *-Positions

Positions marked with an * are optional i.e. inclusion in the parts list is not mandatory. The following note is shown on the figure

je nach Stücklistenausführung depending on spec. number suivant la nomenclature secondo la distina base

(5) Parts, dotted display

Parts with dotted display on the figure are only used for orientation of other parts

Technical Cover

Page 1 from 2

Material number: 4475.059.054



Pos.	Information	Amendment number
	CUSTOMER:	
	VEHICLE DESIGNATION:	
	TYRE SIZE:	
	TYRE RADIUS DYN.:	
	MAX. SPEED:	
	PRODUCT DESCRIPTION:	
	VEHICLE TYPE:	
	AXLE TYPE:	
	PRODUCTION LOCATION:	
	VERSION:	
	AXLE ARRANGEMENT:	
	DIRECTION OF ROTATION:	
	CROWN WHEEL POSITION:	
	SPIRAL DIRECTION:	
	INSTALL.AXLE INPUT:	
	INPUT FLANGE:	
	FLANGE TO FLANGE DIM.:	
	AXLE INSTALLATION:	
	MOUNTING DIMENSIONS:	
	MAIN DIFFERENTIAL:	
	LOCKING RATIO:	
	AXLE RATIO:	
	PLANETARY DRIVE:	
	BRAKE :	
	SERVICE BRAKE :	
	PARKING BRAKE :	
	RIM PITCH CIRCLE DIAM.:	
	WHEEL CONNECTION:	
	WHEEL NUTS:	
	OIL FILLING AXLE DRIVE:	
	OIL - GRADE AXLE DRIVE:	
	WITH OR WITHOUT PAINTING	
	PRIMER PAINT:	

Technical Cover

Page 2 from 2

Material number: 4475.059.054



Pos.	Information	Amendment number
	PAINT-FREE AREA:	
	TYPE PLATE:	
	AXLE BREATHER:	
	OIL FILL QUANTITY CA:	
	DOCUMENTATION:	
	SECTION DRAWING:	
	INSTALLATION DRAWING:	
	INSTALLATION INSTRUCTION:	
	TESTING INSTRUCTION:	

Assembly group overview

Page 1 from 1

Material number: 4475.059.054



Picture	Pos.	Material number	Name	Quantit y	Amend. no.	Techn. Info.
4475102219 00	10	4475.102.219	INPUT	1		
4475102505 50	20	4475.102.505	INPUT	1		
4131004056 50	30	4131.004.056	LIMIT.SLIP DIFF	1		
4475106190 00	40	4475.106.190	MULTIDISK BRAKE	1		
4475101628 50	80	4475.101.628	AXLE CASING	1		
4475101229 00	70	4475.101.229	AXLE CASING	1		
4475120062 00	130	4475.120.062	OUTPUT	1		
4475107018 50	150	4475.107.018	PARKING BRAKE	1		

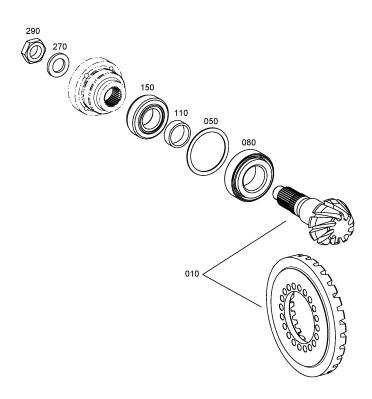
Page 1 from 1

Material number: 4475.059.054

Picture: 447510221900

Material-assembly-group-no: 4475.102.219





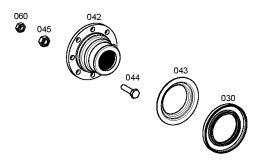
Page 1 from 1

Material number: 4475.059.054

Picture: 447510250550

Material-assembly-group-no: 4475.102.505





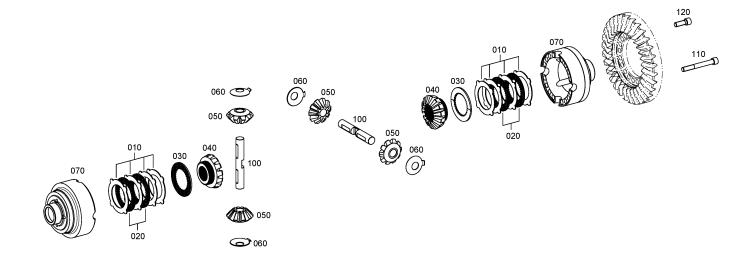
Page 1 from 1

Material number: 4475.059.054

Picture: 413100405650

Material-assembly-group-no: 4131.004.056





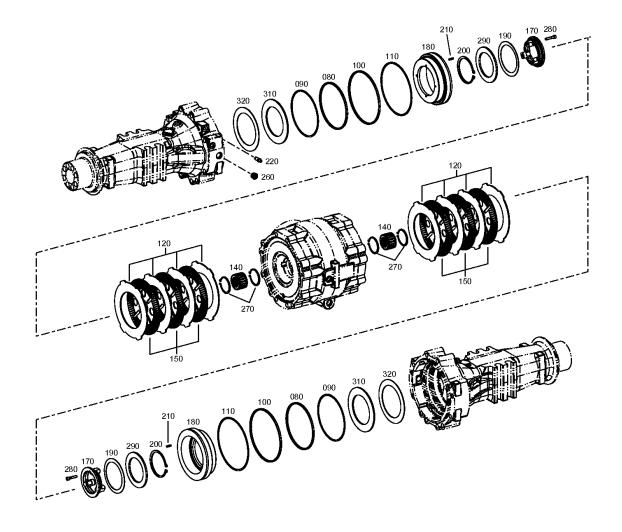
Page 1 from 1

Material number: 4475.059.054

Picture: 447510619000

Material-assembly-group-no: 4475.106.190





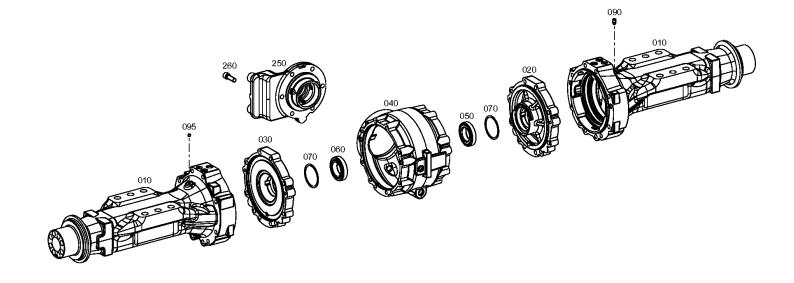
Page 1 from 1

Material number: 4475.059.054

Picture: 447510162850

Material-assembly-group-no: 4475.101.628





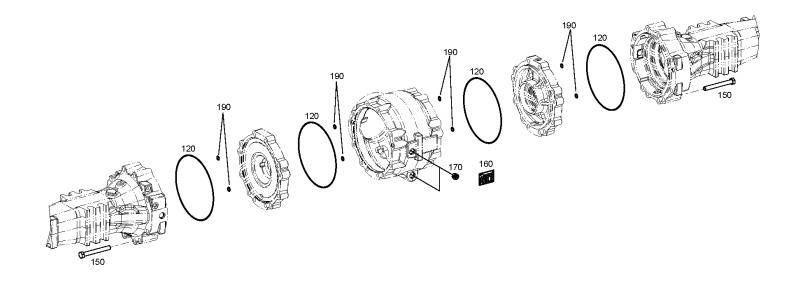
Page 1 from 1

Material number: 4475.059.054

Picture: 447510122900

Material-assembly-group-no: 4475.101.229





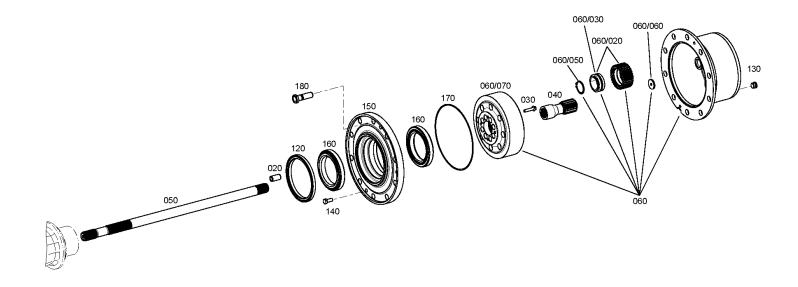
Page 1 from 1

Material number: 4475.059.054

Picture: 447512006200

Material-assembly-group-no: 4475.120.062





Page 1 from 1

Material number: 4475.059.054

Picture: 447510701850

Material-assembly-group-no: 4475.107.018



