

Spare Parts Catalog TSA 20

Material number: 4475.065.029

Current date: 02.02.2023

ZF Friedrichshafen AG Hauptverwaltung 80038 Friedrichshafen Deutschland

Telefon: +49 7541 77-0

Telefax: +49 7541 77-908000 zuständiges Werk:

www.zf.com Passau

Notes relating to the spare parts catalog

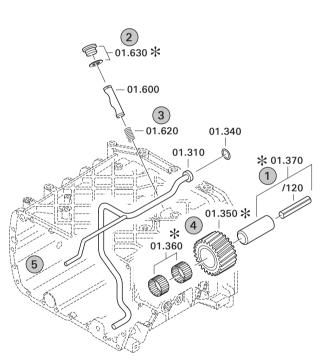


Setup of the spare parts catalog

- Cover sheet
- Tecnical Cover (only in SDM print)
- Overview of figures
- Figure
- Associated parts list
- Next figure
- Associated parts list

- ..

Figure and parts list



Overview of figures

Bildtafel Figure	Sachnummer Benennung Product number (Description)		Technische Info Technical info	Description (Benennung)	Menge Quantity	Einheit Unit
068.08.17	1316.170.001	AUSLEGER	WL	SHIFT TURRET	1	Stk
068.08.06	1316.170.031	DECKEL	WL*H-H *VM	COVER	1	Stk
0680814	1316.170.808	DECKEL	WL*AUSL+GEH*H-H*HF160N	COVER	1	Stk
08	1316.170.441	ANSCHLUSSTEILE	WL*NG-VORB*RG-SCHL*168N *BAJONETT	CONNECTING PARTS	1	Stk

The "gap" indicates that there is no separate graphics panel (poster) for this assembly The parts of this assembly are shown with the same mid-section number on the figure

1 Positions and subpositions

Pos.	Sachnummer Product number	Benennung (Description)		Description (Benennung)	Menge Quantity	Einheit Unit
0370	1315.201.054	RUECKLAUFBOLZEN	KPL.16S151*SG*L= 79	REV.IDLER SHAFT	1	Stk
/0120	0631.329.293	SPANNSTIFT		SLOT. PIN	1	Stk

Positions marked with "/" are the individual items of a completion For example: Position 0370 contains a centering pin with the position /0120

2 Combinations with standardized parts

		Sachnummer Product number	Benennung (Description)		Description (Benennung)	Menge Quantity	Einheit Unit
C	0630		VERSCHL.SCHR.		SCREW PLUG	1	Stk
		0636.302.067	VERSCHL.SCHR.		SCREW PLUG	1	Stk
		0634.801.249	DICHTRING	A 26 X 31	SEALING RING	1	Stk

The parts list shows the components included in the combination of standardized parts

3 Depiction of position/item number on the figure and in the parts list

01.620 - on the figure 01 relates to the assembly in which the position is included. Due to program-related reasons, it is shown on the figure.

0620 - in the parts list

Pos.	Sachnummer Product number	Benennung (Description)	Description (Benennung)	Menge Quantity	Einheit Unit
0620	0732.040.736	DRUCKFEDER	COMPRESSION SPRING	1	Stk

(4) *-Positions

Positions marked with an * are optional i.e. inclusion in the parts list is not mandatory. The following note is shown on the figure

je nach Stücklistenausführung depending on spec. number suivant la nomenclature secondo la distina base

(5) Parts, dotted display

Parts with dotted display on the figure are only used for orientation of other parts

Technical Cover

Page 1 from 2

Material number: 4475.065.029



Pos.	Information	Amendment number
	KUNDENNAME: FENDT	
	KUNDEN-IDENT-NUMMER: E 743.300.020.030	
	FAHRZEUGBEZEICHNUNG: SCHLEPPER VARIO X714	
	REIFENGROESSE:	
	REIFENRADIUS:	
	PRODUKTBESCHREIBUNG: ZF- TERRA STEER AXLE	
	FAHRZEUGART: SCHLEPPER	
	ACHSENTYP: TSA - 20	
	AUSFUEHRUNG: LENKBAR	
	ACHSANORDNUNG: VORDERACHSE	
	DREHRICHTUNG RITZEL : MUL	
	TELLERRADLAGE: LINKS	
	SPIRALRICHTUNG: RECHTS	
	ANTRIEBSFLANSCH:	
	FLANSCHMASS.: 1900 MM	
	AUFHAENGUNG: ZENTRAL / HINTEN	
	SELBSTSPERRDIFF.: DHL -500 MIT DZ	
	ACHSÜBERSETZUNG: 13,6	
	LENKZYLINDER: 90X55	
	LENKWINKELSENSOR: MIT	
	LENKUNGSVERSION: ANGESCHRAUBT IN FR VORNE	
	LENKWINKELANSCHLAG: 52 GRAD	
	LENKANSCHLUSS: M18X1.5 D:N 3852	
	PLANETENTRIEB: P3, I=6,4	
	BREMSE: OHNE	
	FELGENLOCHKREIS: 335,00 MM	
	RADANSCHLUSS: BOLZEN 10 X M20 X 1,5	
	RADMUTTER: OHNE	
	ACHSE OELFÜLLUNG: MIT	
	OELSORTE: TE-ML-21	
	ABD. FARBFREIE FLÄCHE: STANDARD SCHLEPPER	
	ACHSBRUECKE: 8,5 L	
	PLANETENTRIEB: JE 2 L	

Technical Cover

Page 2 from 2

Material number: 4475.065.029



Pos.	Information	Amendment number
	OELEINFUELLMENGE GESAMT:12,5 L	
	DOKUMENTATION:	
	SCHNITTZEICHNUNG: 4475 065 030	
	EINBAUZEICHNUNG: 4475 665 029	
	PRUEFANWEISUNG: 4475 760 028	
	FARBE: SCHWARZ RAL 9005	
	MONTAGEHINWEIS:	
	ETIKETTE MIT LESBAREM BARCODE BEI MONTAGE AN ACHSE ANBRINGEN	

Assembly group overview

Page 1 from 1

Material number: 4475.065.029



Picture	Pos.	Material number	Name	Quantit y	Amend. no.	Techn. Info.
4475102292 00	40	4475.102.292	INPUT	1		
4482031014 00	80	4482.031.014	LIMIT.SLIP DIFF	1		
4482034005 00	100	4482.034.005	DIFFERENTIAL LOCK	1		
4475142012 00	120	4475.142.012	DIFFERENTIAL COVER	1		
4475101274 00	10	4475.101.274	AXLE CASING	1		
4475103194 00	160	4475.103.194	JOINT HOUSING	1		
4475143013 00	200	4475.143.013	UNIVERSAL SHAFT	1		
4475144017 00	220	4475.144.017	BEARING PIN	1		
4475104152 00	250	4475.104.152	PLANETARY DRIVE	1		
4475105114 00	240	4475.105.114	STEERING	1		

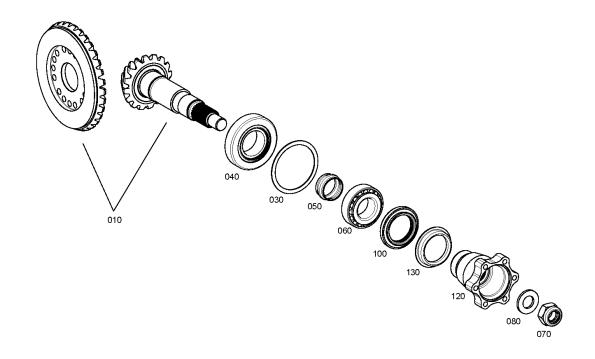
Page 1 from 1

Material number: 4475.065.029

Picture: 447510229200

Material-assembly-group-no: 4475.102.292





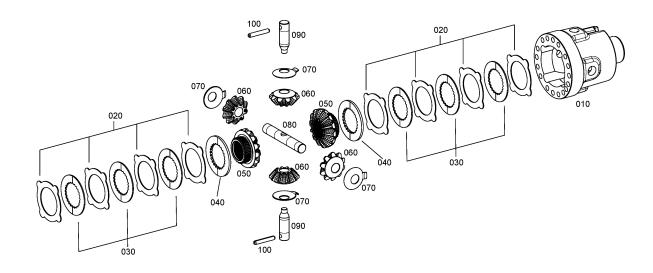
Page 1 from 1

Material number: 4475.065.029

Picture: 448203101400

Material-assembly-group-no: 4482.031.014





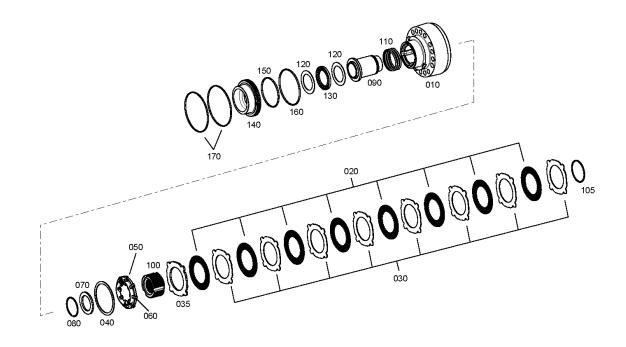
Page 1 from 1

Material number: 4475.065.029

Picture: 448203400500

Material-assembly-group-no: 4482.034.005





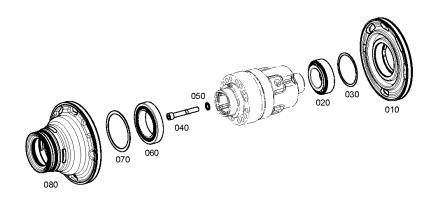
Page 1 from 1

Material number: 4475.065.029

Picture: 447514201200

Material-assembly-group-no: 4475.142.012





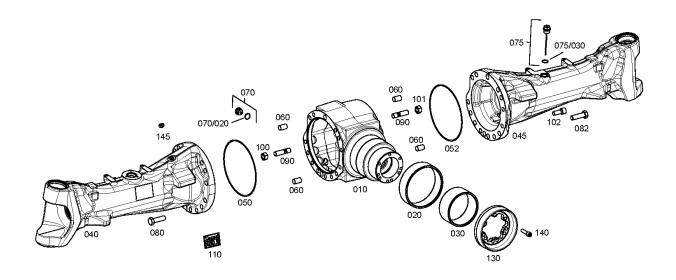
Page 1 from 1

Material number: 4475.065.029

Picture: 447510127400

Material-assembly-group-no: 4475.101.274





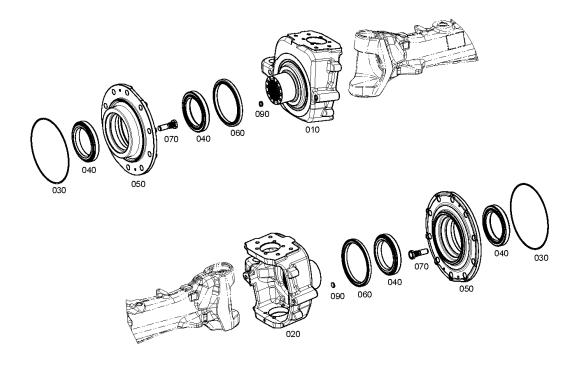
Page 1 from 1

Material number: 4475.065.029

Picture: 447510319400

Material-assembly-group-no: 4475.103.194





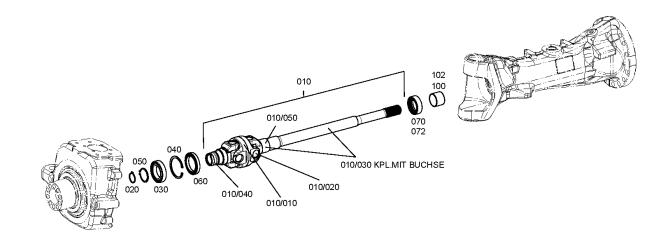
Page 1 from 1

Material number: 4475.065.029

Picture: 447514301300

Material-assembly-group-no: 4475.143.013





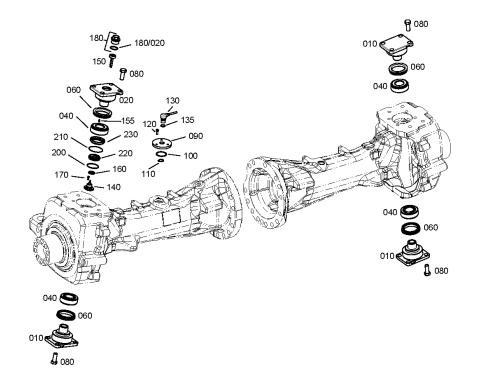
Page 1 from 1

Material number: 4475.065.029

Picture: 447514401700

Material-assembly-group-no: 4475.144.017





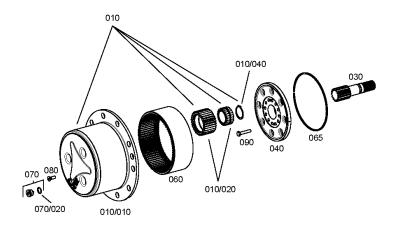
Page 1 from 1

Material number: 4475.065.029

Picture: 447510415200

Material-assembly-group-no: 4475.104.152





Page 1 from 1

Material number: 4475.065.029

Picture: 447510511400

Material-assembly-group-no: 4475.105.114



