

07.11.2022

# Spare Parts Catalog TDA 37

Material number: 4476.006.003

Current date: 05.10.2016

ZF Friedrichshafen AG Hauptverwaltung 80038 Friedrichshafen Deutschland

Telefon: +49 7541 77-0

Telefax: +49 7541 77-908000 zuständiges Werk:

www.zf.com Passau

## Notes relating to the spare parts catalog

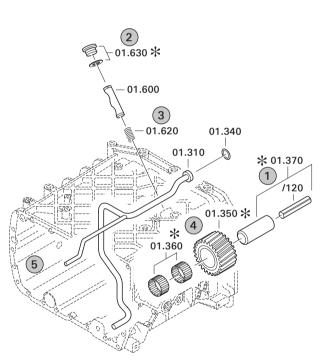


#### Setup of the spare parts catalog

- Cover sheet
- Tecnical Cover (only in SDM print)
- Overview of figures
- Figure
- Associated parts list
- Next figure
- Associated parts list

- ..

#### Figure and parts list



#### Overview of figures

Bildtafel Figure	Sachnummer Product number	Benennung (Description)	Technische Info Technical info	Description (Benennung)	Menge Quantity	Einheit Unit
068.08.17	1316.170.001	AUSLEGER	WL	SHIFT TURRET	1	Stk
068.08.06	1316.170.031	DECKEL	WL*H-H *VM	COVER	1	Stk
0680814	1316.170.808	DECKEL	WL*AUSL+GEH*H-H*HF160N	COVER	1	Stk
08	1316.170.441	ANSCHLUSSTEILE	WL*NG-VORB*RG-SCHL*168N *BAJONETT	CONNECTING PARTS	1	Stk

The "gap" indicates that there is no separate graphics panel (poster) for this assembly The parts of this assembly are shown with the same mid-section number on the figure

#### 1 Positions and subpositions

Pos.	Sachnummer Product number	Benennung (Description)		Description (Benennung)	Menge Quantity	Einheit Unit
0370	1315.201.054	RUECKLAUFBOLZEN	KPL.16S151*SG*L= 79	REV.IDLER SHAFT	1	Stk
/0120	0631.329.293	SPANNSTIFT		SLOT. PIN	1	Stk

Positions marked with "/" are the individual items of a completion For example: Position 0370 contains a centering pin with the position /0120

#### 2 Combinations with standardized parts

		Sachnummer Product number	Benennung (Description)		Description (Benennung)	Menge Quantity	Einheit Unit
(	0630		VERSCHL.SCHR.		SCREW PLUG	1	Stk
		0636.302.067	VERSCHL.SCHR.		SCREW PLUG	1	Stk
		0634.801.249	DICHTRING	A 26 X 31	SEALING RING	1	Stk

The parts list shows the components included in the combination of standardized parts

#### 3 Depiction of position/item number on the figure and in the parts list

01.620 - on the figure 01 relates to the assembly in which the position is included. Due to program-related reasons, it is shown on the figure.

#### 0620 - in the parts list

Pos.	Sachnummer Product number	Benennung (Description)	Description (Benennung)	Menge Quantity	Einheit Unit
0620	0732.040.736	DRUCKFEDER	COMPRESSION SPRING	1	Stk

#### (4) \*-Positions

Positions marked with an \* are optional i.e. inclusion in the parts list is not mandatory. The following note is shown on the figure

je nach Stücklistenausführung depending on spec. number suivant la nomenclature secondo la distina base

#### (5) Parts, dotted display

Parts with dotted display on the figure are only used for orientation of other parts

## **Technical Cover**

Page 1 from 2

Material number: 4476.006.003



Pos.	Information	Amendment number
	CUSTOMER: ATM	
	VEHICLE DESIGNATION:	
	TYRE SIZE: 710/75 R42 (0,97M)	
	MAX. SPEED:	
	PRODUCT DESCRIPTION: ZF- TRACTOR AXLE	
	VEHICLE TYPE:	
	ACHSENTYP: MT-L 3105 II	
	VERSION: RIGID	
	AXLE ARRANGEMENT: REAR AXLE	
	DIRECTION OF ROTATION: CCW	
	CROWN WHEEL POSITION: LEFT	
	SPIRALDIRECTION: LEFT	
	INPUTFLANGE: MECH 8,5 C	
	FLANGE TO FLANGE: 2.314 MM	
	AXLE INSTALLATION: SPRING PAD	
	MOUNTING DIMENSON/MM: 760X980X1220 12XD=33	
	DIFFERENTIAL:	
	DIFFERENTIAL TYPE: DHLD - 2400/LKV	
	SPERRWERT: 100%	
	DIFFERENTIAL- LOCK: ON LOAD SHIFTABLE	
	ACTUATING: HYDRAULIC	
	PORT SIZE: M 12 X 1,5	
	AXLE RATIO: 23,334	
	PLANETARY DRIVE: P4, I=6,0	
	SEALING TYPE: METAL FACE SEAL	
	BRAKE: SERVICE BRAKE	
	SERVICE BRAKE: 2 X MULTI DISC 345X264X8	
	DISC BRAKE: SINTER DISC	
	PISTON SEAL: STANDARD	
	BRAKE CONNECTION: M22X1,5 VERTICAL PER WHEEL HEAD	
	RIM PITCH DIAMETER: 425,00 MM	
	WHEEL CONNECTION: WHEEL BOLT 20 X M22 X 1,5	
	WHEELNUT: WITHOUT	

## **Technical Cover**

Page 2 from 2

Material number: 4476.006.003



Pos.	Information	Amendment number
	OILFILLING AXLE: WITH	
	OILFILLING: STANDARD	
	OILGRADE AXLE: TE ML 05 (TITAN POWERFLUID)	
	OILGRADE ALLOWED: TE ML 21 C/D/F/G	
	PRIMER PAINT: BLACK RAL 9005	
	OILFILLING: APPROX. 42,0L	
	DOCUMENTATION:	
	SECTIONDRAWING: 4474.054.216	
	INSTALLATION DRW.: 4476.606.001	
	INSTALLATION INSTRUCTION.: 4474.700 088	
	TESTING INSTRUCTION: 4474 760 009	
	MOUNTING INSTRUCTION: 4474 700 116	
	DIFFERENTIAL INSTRUCTION:	
	INSTRUCTION OUTPUT: 4474.700.118	
	INSTRUCTION CENTRAL:	
	REMARKS:	

## Assembly group overview

Page 1 from 1

Material number: 4476.006.003



Picture	Pos.	Material number	Name	Quantit y	Amend. no.	Techn. Info.
4474153034 00	60	4474.153.034	AXLE DRIVE HOUSING	1		
4474154039 00	10	4474.154.039	INPUT	1		
4460125066 00	20	4460.125.066	INPUT FLANGE	1		
4481171055 50	30	4481.171.055	DIFFERENTIAL 2400	1		
4474155073 00	70	4474.155.073	AXLE CASING	1		
4474156115 00	130	4474.156.115	OUTPUT	1		
4474157027 00	40	4474.157.027	BRAKE	1		
4474155074 00	80	4474.155.074	AXLE CASING	1		
4474156115 00	140	4474.156.115	OUTPUT	1		
4474157027 00	50	4474.157.027	BRAKE	1		
4474158082 00	160	4474.158.082	AXLE PARTS	1		
4143139001 00	900	4143.139.001	TYPE PLATE	1		

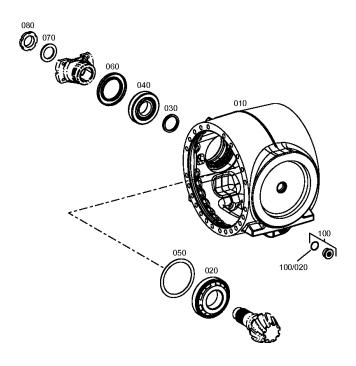
Page 1 from 1

Material number: 4476.006.003

Picture: 447415303400

Material-assembly-group-no: 4474.153.034





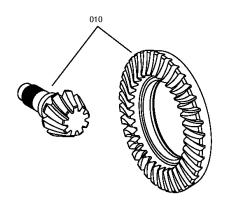
Page 1 from 1

Material number: 4476.006.003

Picture: 447415403900

Material-assembly-group-no: 4474.154.039





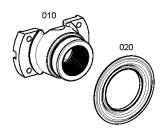
Page 1 from 1

Material number: 4476.006.003

Picture: 446012506600

Material-assembly-group-no: 4460.125.066





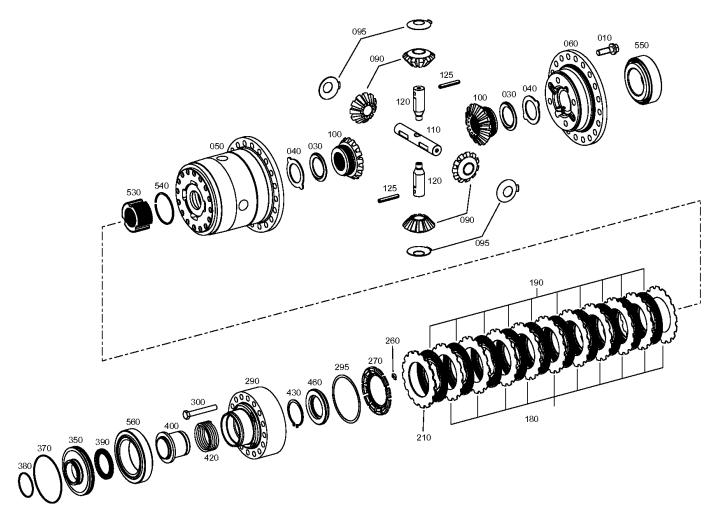
Page 1 from 1

Material number: 4476.006.003

Picture: 448117105550

Material-assembly-group-no: 4481.171.055





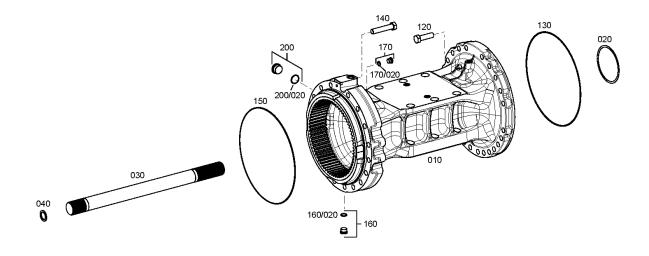
Page 1 from 1

Material number: 4476.006.003

Picture: 447415507300

Material-assembly-group-no: 4474.155.073





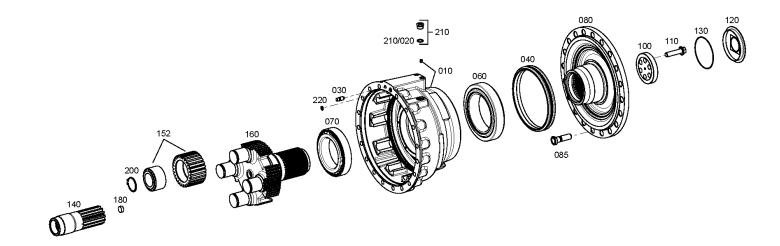
Page 1 from 1

Material number: 4476.006.003

Picture: 447415611500

Material-assembly-group-no: 4474.156.115





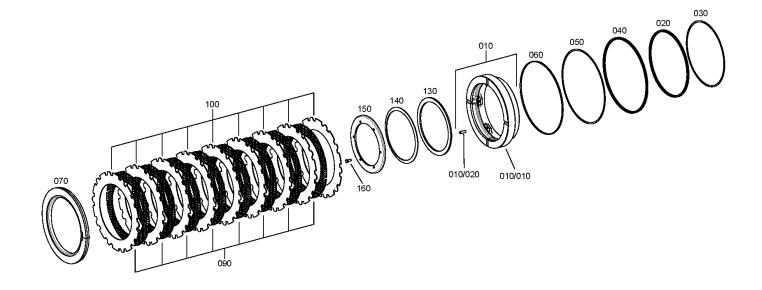
Page 1 from 1

Material number: 4476.006.003

Picture: 447415702700

Material-assembly-group-no: 4474.157.027





rechts/links right/left destra/sinistra droite/gauche derecho/izquierdo

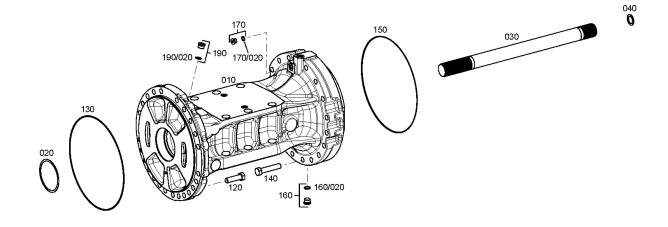
Page 1 from 1

Material number: 4476.006.003

Picture: 447415507400

Material-assembly-group-no: 4474.155.074





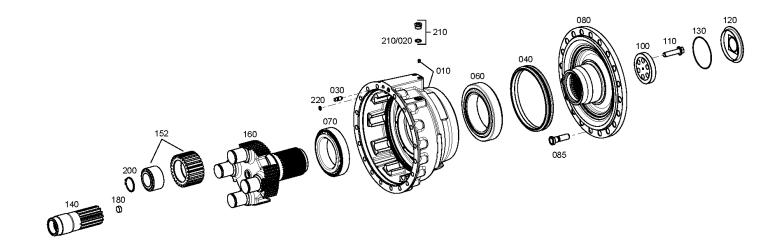
Page 1 from 1

Material number: 4476.006.003

Picture: 447415611500

Material-assembly-group-no: 4474.156.115





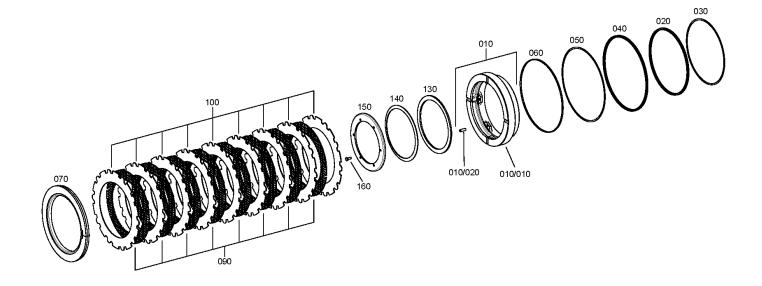
Page 1 from 1

Material number: 4476.006.003

Picture: 447415702700

Material-assembly-group-no: 4474.157.027





rechts/links right/left destra/sinistra droite/gauche derecho/izquierdo

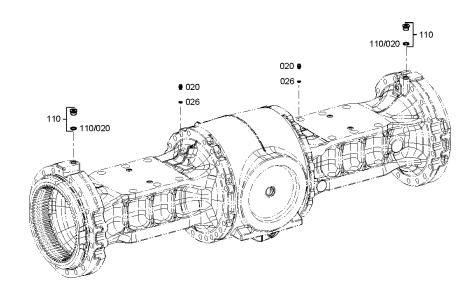
Page 1 from 1

Material number: 4476.006.003

Picture: 447415808200

Material-assembly-group-no: 4474.158.082





Page 1 from 1

Material number: 4476.006.003

Picture: 414313900100

Material-assembly-group-no: 4143.139.001



