

Spare Parts Catalog 4 WG 260 Material number: 4646.054.118 Current date: 09.01.2023

ZF Friedrichshafen AG Hauptverwaltung 80038 Friedrichshafen Deutschland Telefon: +49 7541 77-0 Telefax: +49 7541 77-908000 zuständiges Werk: www.zf.com Passau

Notes relating to the spare parts catalog

Setup of the spare parts catalog

- Cover sheet

- Tecnical Cover (only in SDM print)

Overview of figures

- Figure

- Associated parts list

- Next figure
- Associated parts list
- ...

Overview of figures

Bildtafel Figure	Sachnummer Product number	Benennung (Description)	Technische Info Technical info	Description (Benennung)	Menge Quantity	Einheit Unit
068.08.17	1316.170.001	AUSLEGER	WL	SHIFT TURRET	1	Stk
068.08.06	1316.170.031	DECKEL	WL*H-H *VM	COVER	1	Stk
0680814	1316.170.808	DECKEL	WL*AUSL+GEH*H-H*HF160N	COVER	1	Stk
08	1316.170.441	ANSCHLUSSTEILE	WL*NG-VORB*RG-SCHL*168N *BAJONETT	CONNECTING PARTS	1	Stk

The "gap" indicates that there is no separate graphics panel (poster) for this assembly The parts of this assembly are shown with the same mid-section number on the figure

Figure and parts list

2 01.630 * 01.600 01.310 01.310 01.310 01.350 * 01.350 * 01.360 01.360

1 Positions and subpositions

Pos.	Sachnummer Product number	Benennung (Description)		Description (Benennung)	Menge Quantity	Einheit Unit
0370	1315.201.054	RUECKLAUFBOLZEN	KPL.16S151*SG*L= 79	REV.IDLER SHAFT	1	Stk
/0120	0631.329.293	SPANNSTIFT		SLOT. PIN	1	Stk

Positions marked with "/" are the individual items of a completion

For example: Position 0370 contains a centering pin with the position /0120

(2) <u>Combinations with standardized parts</u>

	Sachnummer Product number	Benennung (Description)	Technische Info Technical info	Description (Benennung)	Menge Quantity	Einheit Unit
0630		VERSCHL.SCHR.		SCREW PLUG	1	Stk
	0636.302.067	VERSCHL.SCHR.		SCREW PLUG	1	Stk
	0634.801.249	DICHTRING	A 26 X 31	SEALING RING	1	Stk

The parts list shows the components included in the combination of standardized parts

3 Depiction of position/item number on the figure and in the parts list

01.620 - on the figure 01 relates to the assembly in which the position is included. Due to program-related reasons, it is shown on the figure.

0620 - in the parts list

Pos	Sachnummer	Benennung	Technische Info	Description	Menge	Einheit
	Product number	(Description)	Technical info	(Benennung)	Quantity	Unit
062	0732.040.736	DRUCKFEDER		COMPRESSION SPRING	1	Stk

4 <u>*-Positions</u>

Positions marked with an * are optional i.e. inclusion in the parts list is not mandatory. The following note is shown on the figure

*	suivant la nomenciature
	secondo la distina base

(5) Parts, dotted display

Parts with dotted display on the figure are only used for orientation of other parts



Material number: 4646.054.118



CUSTOMER: CNH CUSTOMER-IDENT-NO.: 84306	6
CUSTOMER-IDENT-NO.: 84306	6
	•
1.PERFORMANCE CALC.: 4646	09 113
VEHICLE DESIGNATION: PL23	
WEIGHT EMPTY: 23,836 TO	
ENGINE: FPT CURSOR 9	
ENGINE POWER: 220,7 KW	
SPEED: 1 800 U/MIN	
INPUT TORQUE: 1 448 NM	
SPEED: 1 000 U/MIN	
TYRE SIZE: 26,5 R 25 L3	
TYRE RADIUS DYN.: 0,816 M	
AXLE RATIO: 24,666	
MAX. SPEED: 37,3 KM/H	
PRODUCT DESCRIPTION: ZF-E	OPOWER L
TRANSMISSION TYPE 4 WG 26	
DROP CENTER DISTANCE: 575	M
VEHICLE: WHEEL LOADER	
1. GEAR FORWARD: 3,731	
2. GEAR FORWARD: 2,207	
3. GEAR FORWARD: 1,421	
4. GEAR FORWARD: 0,625	
1. GEAR REVERSE: 3,731	
2. GEAR REVERSE: 2,207	
3. GEAR REVERSE: 0,970	
NUMBER OF PULSES ENGIN: 6	
NUMBER OF PULSES TURB: 59	
NUMBER OF PULSES MRK: 91	
NUMBER OF PULSES OUTP.: 6	
SHIFTED CLUTCHES 1_KV_K1_	(V_K2_3_K4_K2
SHIFTED COUPLING 4G.K4/K3	
CONVERTER: W 370	
CONVERTER PART NR.: 037 H	4

Material number: 4646.054.118



Pos.	Information	Amendment number
	LOCK-UP CLUTCH: WITHOUT	
	STALL TORQUE RATIO: 2,98	
	TORQUE CONVERTER ABSORP 191 NM	
	STATOR FREEWHEEL: WITHOUT	
	ENGINE INPUT: DIRECT MOUNTED TO ENGINE	
	ENGINE: FIAT POWER TRAIN	
	ENGINE-CONNECTION: SAE 1 4646 500 263	
	OUTPUT: STANDARD	
	GEAR BOX SUMP STANDARD	
	OUTPUT FLANGE CONVERTER MECH 8,5 C	
	OUTPUT PTO SIDE: WITH PARKING BRAKE	
	DISC BRAKE: SAHR FSG 110	
	RELEASE PRESSURE: 120 - 150 BAR	
	MEDIUM: HYDRAULIK OIL DIN 51525	
	CONNECTION BRAKE PRESSU JIC 9/16-18	
	OUTPUT FLANGE PTO SIDE: MECH 8,5 C	
	1.POWER TAKE OFF:	
	1.PTO FLANGE: SAE C - C 2/4 HOLE (M16/M14)	
	DRIVER / PROFILE: SAE C - C 12/24 DP 17 Z	
	2. POWER TAKE OFF:	
	2.PTO FLANGE: SAE B 2 HOLE M14	
	DRIVER / PROFILE: SAE B 16/32 DP 13T	
	GEAR CHANGE CONTROL: ZF-ERGOSHIFT/ PROP VALVE	
	VOLTAGE: 24 VOLT	
	SPEED CONTROL: CONNECTION VIA EST	
	OIL LEVEL TUBE: WITHOUT	
	OIL DIPSTICK: WITHOUT	
	FILTER INSTALLATION: SEPARATE MOUNTED	
	PRES. DROP SWITCH: CLOSING SWITCH	
	ADAPTER WITHOUT	
	EMERGENCY STEERING PUMP WITHOUT	
	OIL TEMPERATURE SENSOR: WITH (VIA EST)	
	CONTROL UNIT: EST 37A	

Material number: 4646.054.118



Pos.	Information	Amendment number
	GEAR SELECTOR: DW-2	
	2ND GEAR SELECTOR: WITHOUT	
	DISPLAY: WITHOUT	
	LOAD SENSOR: WITHOUT	
	WIRING: WITHOUT	
	OIL CAPACITY TRANSM.: CA. 32 LITRE	
	OIL FILLING TRANSM.: WITHOUT	
	OIL GRADE TRANSM.: OIL SPECIFICATION TE ML 03	
	PRIMER PAINT: BLACK RAL 9005	
	DOCUMENTATION GEAR BOX:	
	SECTION DRAWING: 4646 054 086	
	INSTALLATION DRAWING: 4646 654 118	
	GEARBOX DIAGRAM: 4646 700 385	
	OIL CIRCUIT DIAGRAM: 4646 700 291	
	INSTALL. INSTRUCTIONS: 0000 702 951	
	REMARKS: FLB 4646 709 114/115 FREED	

Assembly group overview Page 1 from 3

Material number: 4646.054.118



Picture	Pos.	Material number	Name	Quantit y	Amend. no.	Techn. Info.
4646130011 00	270	4646.130.011	ENGINE CONNECTION	1		
4166037074 00	500	4166.037.074	CONVERTER	1		
4646102045 00	30	4646.102.045	INPUT	1		
4646102423 00	35	4646.102.423	INPUT	1		
4646101189 00	10	4646.101.189	TRANSMISSION HOUSING	1		
4646101484 00	14	4646.101.484	TRANSMISSION HOUSING	1		
4646101486 00	12	4646.101.486	TRANSMISSION HOUSING	1		
4646101488 00	16	4646.101.488	TRANSMISSION HOUSING	1		
4646162416 00	20	4646.162.416	OIL PIPE	1		
4646108014 00	150	4646.108.014	COUNTERSHAFT	1		
4646151073 00	350	4646.151.073	COUPLING	1		
4646151471 00	355	4646.151.471	COUPLING	1		
4646151486 00	352	4646.151.486	COUPLING	1		
4646152079 00	360	4646.152.079	COUPLING	1		
4646152523 00	365	4646.152.532	COUPLING	1		
4646152548 00	367	4646.152.548	COUPLING	1		

Assembly group overview Page 2 from 3

Material number: 4646.054.118



Picture	Pos.	Material number	Name	Quantit y	Amend. no.	Techn. Info.
4646153072 00	370	4646.153.072	COUPLING	1		
4646153457 00	375	4646.153.457	COUPLING	1		
4646103037 00	50	4646.103.037	OUTPUT	1		
4646103456 00	60	4646.103.456	OUTPUT	1		
4646109019 00	170	4646.109.019	PARKING BRAKE	1		
4646109423 00	70	4646.109.423	PARKING BRAKE	1		
4646154057 00	380	4646.154.057	POWER TAKE-OFF	1		
4646154440 00	390	4646.154.440	POWER TAKE-OFF	1		
4646155010 00	400	4646.155.010	POWER TAKE-OFF	1		
4646155414 00	410	4646.155.414	POWER TAKE-OFF	1		
4646106022 00	110	4646.106.022	SHIFT SYSTEM	1		
4657106401 00	115	4657.106.401	SHIFT SYSTEM	1		
4656159019 01	120	4656.159.019	SHIFT SYSTEM	1		
4646122012 00	225	4646.122.012	PRESSURE OIL PUMP	1		
4646138004 00	330	4646.138.004	FILTER	1		
4646199406 00	335	4646.199.406	LOOSE PARTS	1		

Assembly group overview Page 3 from 3

Material number: 4646.054.118

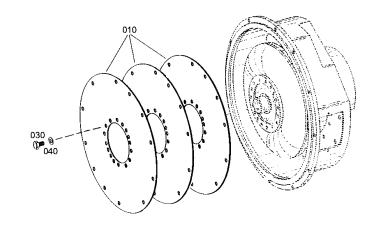


Picture	Pos.	Material number	Name	Quantit y	Amend. no.	Techn. Info.
4646125023 50	250	4646.125.023	INDUCTIVE SENSOR	1		
4646137024 00	310	4646.137.024	EMERGENCY STEERING PUMP	1		
4646124006 00	235	4646.124.006	TEMPERATURE SENSOR	1		
4646131010 00	290	4646.131.010	FILLER NOZZLE	1		
4646121116 01	210	4646.121.116	OIL PIPE	1		
4646121416 00	215	4646.121.416	OIL PIPE	1		
4143139001 00	18	4143.139.001	TYPE PLATE	1		
4646199191 00	395	4646.199.191	LOOSE PARTS	1		
4646199192 00	420	4646.199.192	LOOSE PARTS	1		

Page 1 from 1

Material number: 4646.054.118 Picture: 464613001100 Material-assembly-group-no: 4646.130.011

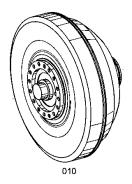




Page 1 from 1

Material number: 4646.054.118 Picture: 416603707400 Material-assembly-group-no: 4166.037.074

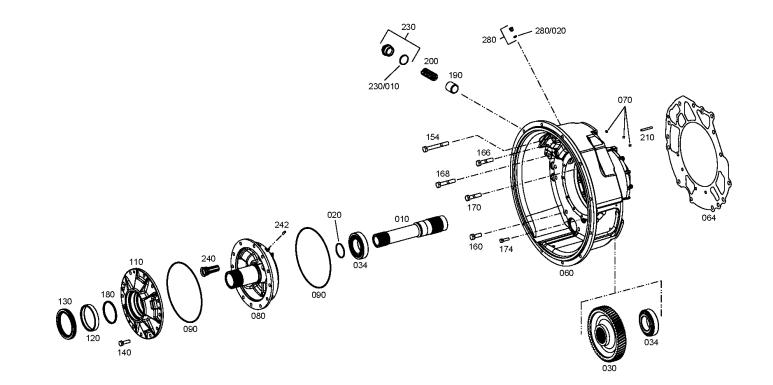




Page 1 from 2

Material number: 4646.054.118 Picture: 464610204500 Material-assembly-group-no: 4646.102.045

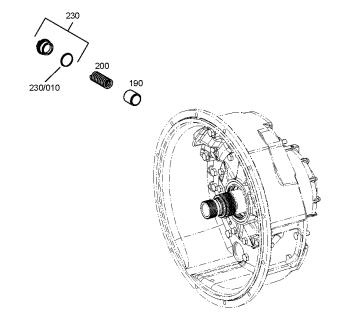




Picture Page 2 from 2

Material number: 4646.054.118 Picture: 464610204580 Material-assembly-group-no: 4646.102.045

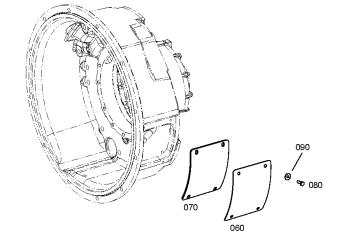




Page 1 from 1

Material number: 4646.054.118 Picture: 464610242300 Material-assembly-group-no: 4646.102.423

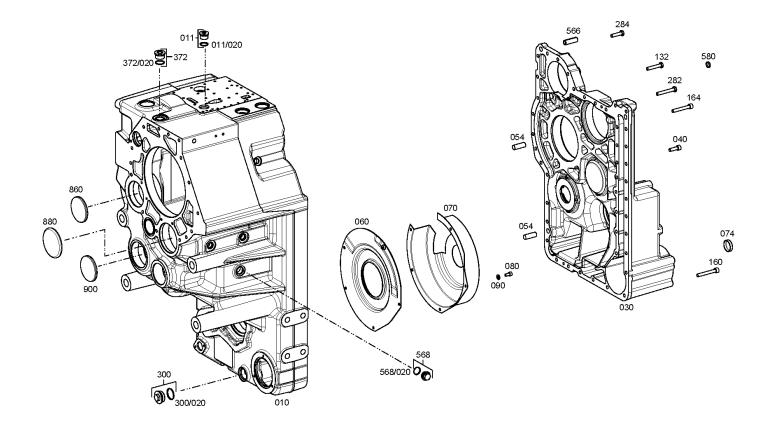




Picture Page 1 from 2

Material number: 4646.054.118 Picture: 464610118900 Material-assembly-group-no: 4646.101.189

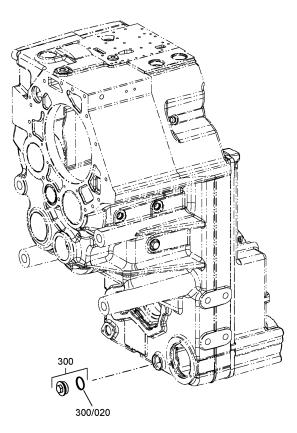




Picture Page 2 from 2

Material number: 4646.054.118 Picture: 464610118980 Material-assembly-group-no: 4646.101.189





Page 1 from 1

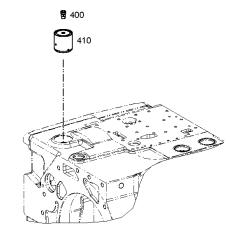
Material number: 4646.054.118 Picture: 464610148400 Material-assembly-group-no: 4646.101.484



Page 1 from 2

Material number: 4646.054.118 Picture: 464610148600 Material-assembly-group-no: 4646.101.486

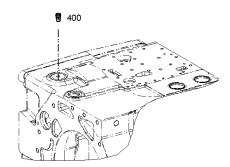




Page 2 from 2

Material number: 4646.054.118 Picture: 464610148680 Material-assembly-group-no: 4646.101.486

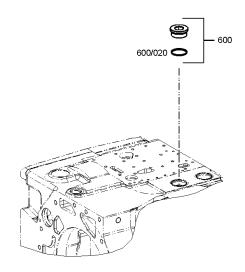




Page 1 from 1

Material number: 4646.054.118 Picture: 464610148800 Material-assembly-group-no: 4646.101.488

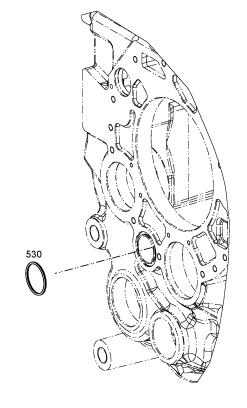




Page 1 from 1

Material number: 4646.054.118 Picture: 464616241600 Material-assembly-group-no: 4646.162.416

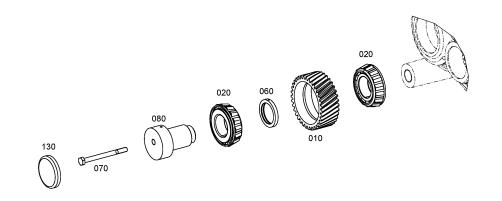




Page 1 from 1

Material number: 4646.054.118 Picture: 464610801400 Material-assembly-group-no: 4646.108.014

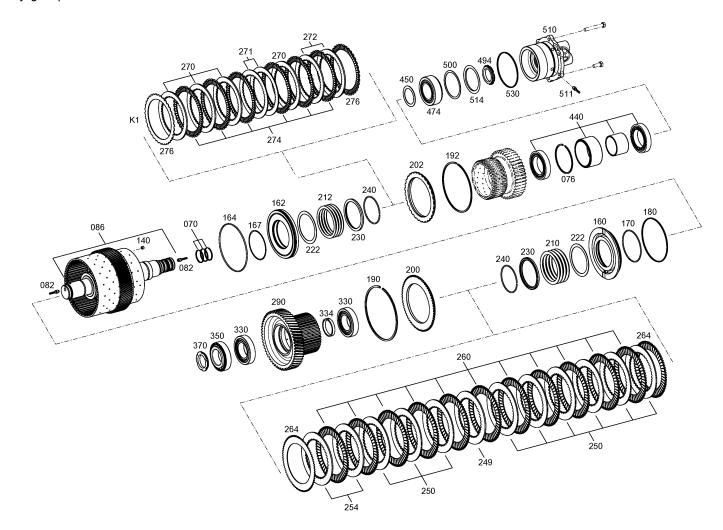




Picture Page 1 from 1

Material number: 4646.054.118 Picture: 464615107300 Material-assembly-group-no: 4646.151.073

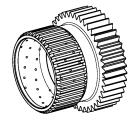




Page 1 from 1

Material number: 4646.054.118 Picture: 464615147100 Material-assembly-group-no: 4646.151.471



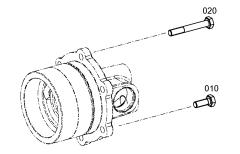


400

Page 1 from 1

Material number: 4646.054.118 Picture: 464615148600 Material-assembly-group-no: 4646.151.486

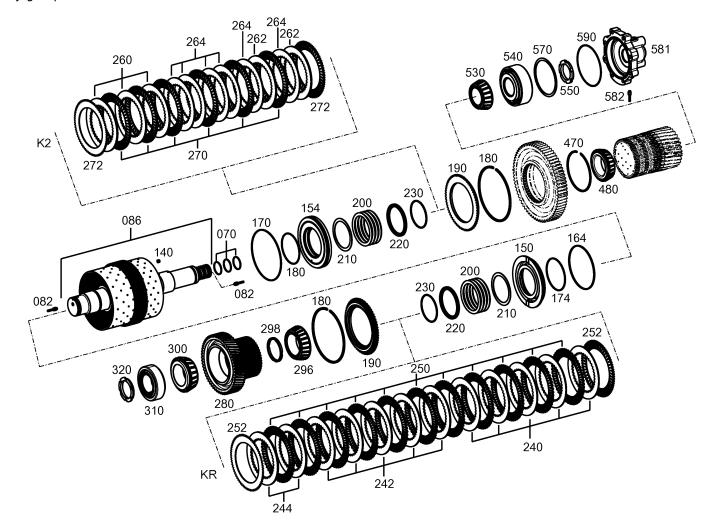




Picture Page 1 from 1

Material number: 4646.054.118 Picture: 464615207900 Material-assembly-group-no: 4646.152.079

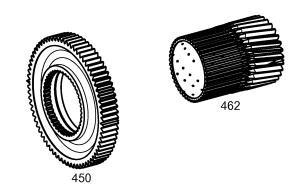




Page 1 from 1

Material number: 4646.054.118 Picture: 464615252300 Material-assembly-group-no: 4646.152.532





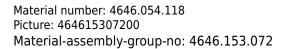
Page 1 from 1

Material number: 4646.054.118 Picture: 464615254800 Material-assembly-group-no: 4646.152.548

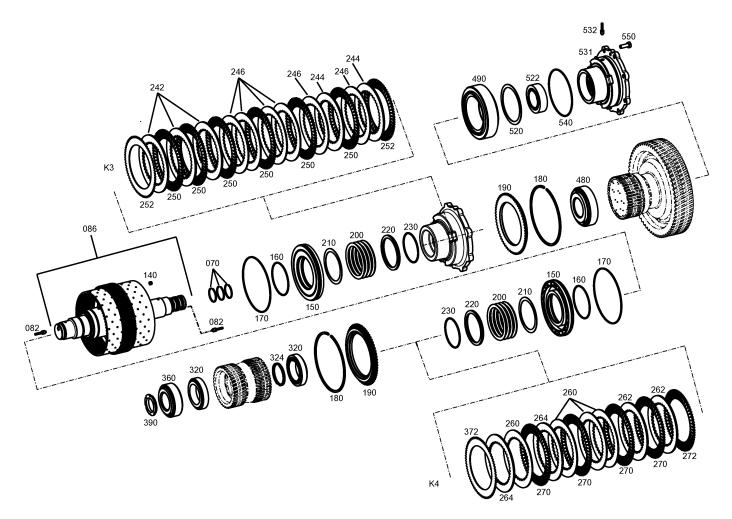




Picture Page 1 from 1



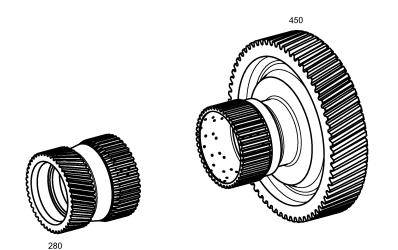




Page 1 from 1

Material number: 4646.054.118 Picture: 464615345700 Material-assembly-group-no: 4646.153.457

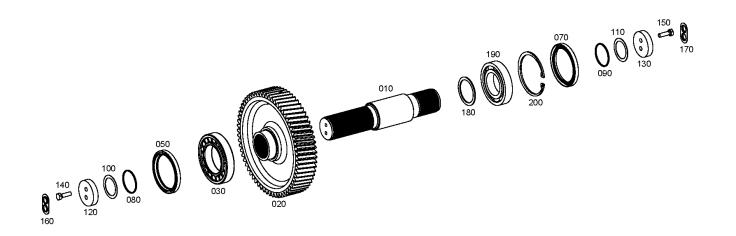




Page 1 from 2

Material number: 4646.054.118 Picture: 464610303700 Material-assembly-group-no: 4646.103.037

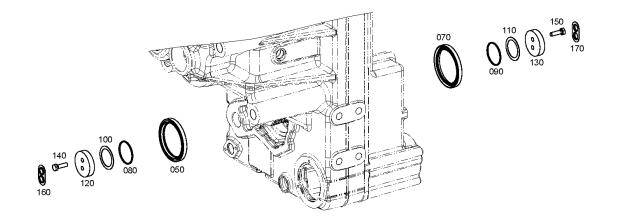




Picture Page 2 from 2

Material number: 4646.054.118 Picture: 464610303780 Material-assembly-group-no: 4646.103.037

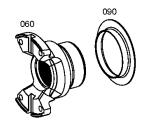




Page 1 from 1

Material number: 4646.054.118 Picture: 464610345600 Material-assembly-group-no: 4646.103.456

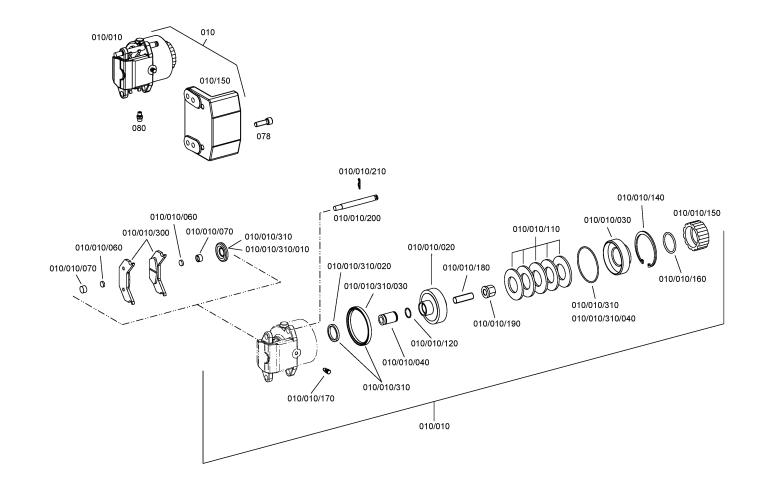




Picture Page 1 from 1

Material number: 4646.054.118 Picture: 464610901900 Material-assembly-group-no: 4646.109.019

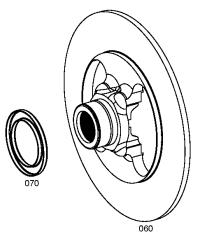




Page 1 from 1

Material number: 4646.054.118 Picture: 464610942300 Material-assembly-group-no: 4646.109.423

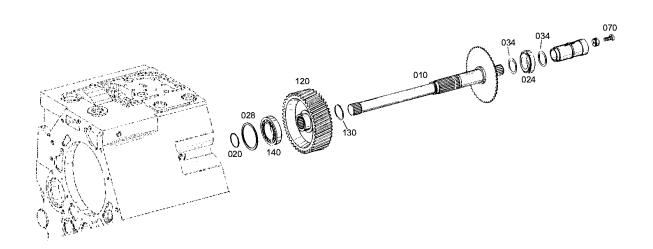




Page 1 from 1

Material number: 4646.054.118 Picture: 464615405700 Material-assembly-group-no: 4646.154.057

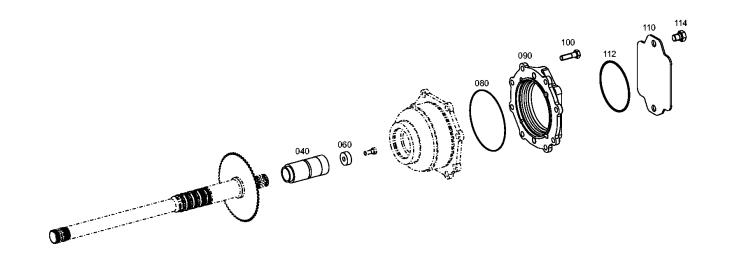




Page 1 from 1

Material number: 4646.054.118 Picture: 464615444000 Material-assembly-group-no: 4646.154.440

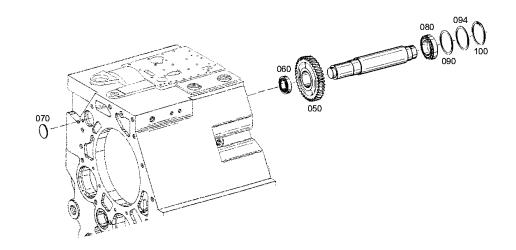




Picture Page 1 from 1

Material number: 4646.054.118 Picture: 464615501000 Material-assembly-group-no: 4646.155.010

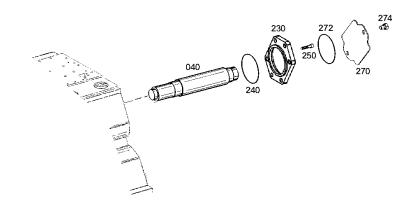




Page 1 from 1

Material number: 4646.054.118 Picture: 464615541400 Material-assembly-group-no: 4646.155.414

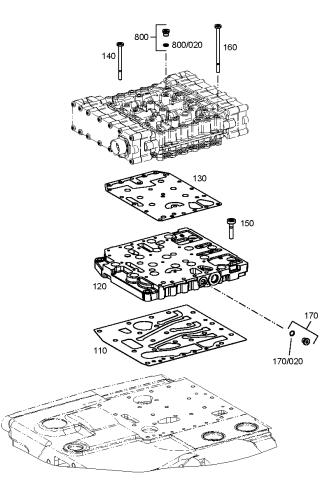




Page 1 from 2

Material number: 4646.054.118 Picture: 464610602200 Material-assembly-group-no: 4646.106.022

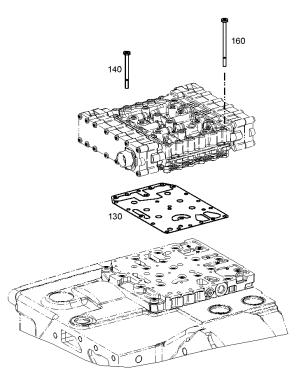




Picture Page 2 from 2

Material number: 4646.054.118 Picture: 464610602280 Material-assembly-group-no: 4646.106.022

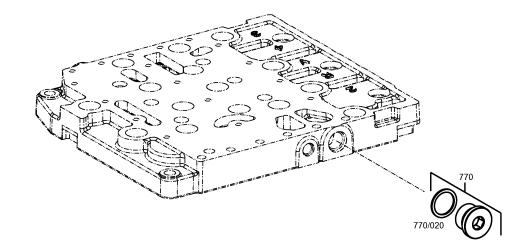




Page 1 from 1

Material number: 4646.054.118 Picture: 465710640100 Material-assembly-group-no: 4657.106.401

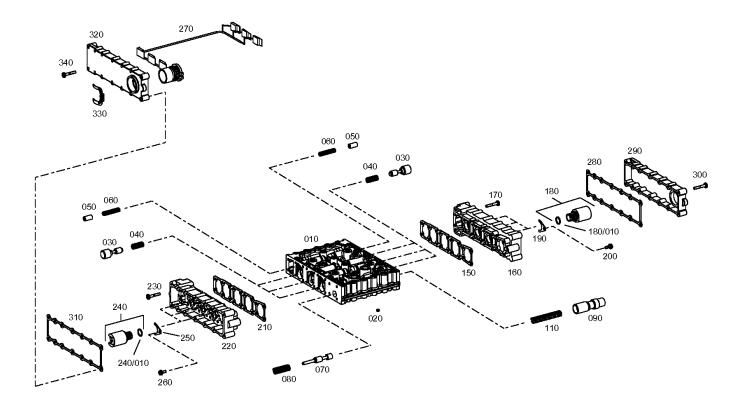




Picture Page 1 from 2

Material number: 4646.054.118 Picture: 465615901901 Material-assembly-group-no: 4656.159.019

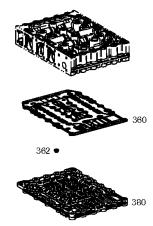




Picture Page 2 from 2

Material number: 4646.054.118 Picture: 465615901902 Material-assembly-group-no: 4656.159.019



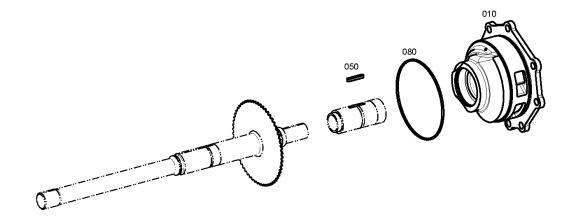


] 390

Page 1 from 1

Material number: 4646.054.118 Picture: 464612201200 Material-assembly-group-no: 4646.122.012

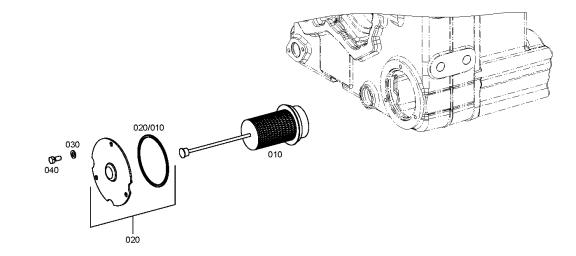




Page 1 from 1

Material number: 4646.054.118 Picture: 464613800400 Material-assembly-group-no: 4646.138.004

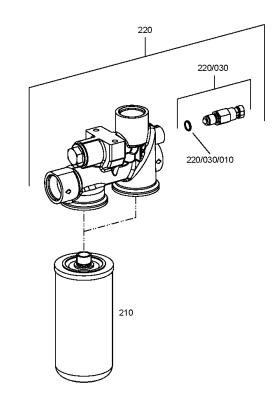




Page 1 from 1

Material number: 4646.054.118 Picture: 464619940600 Material-assembly-group-no: 4646.199.406

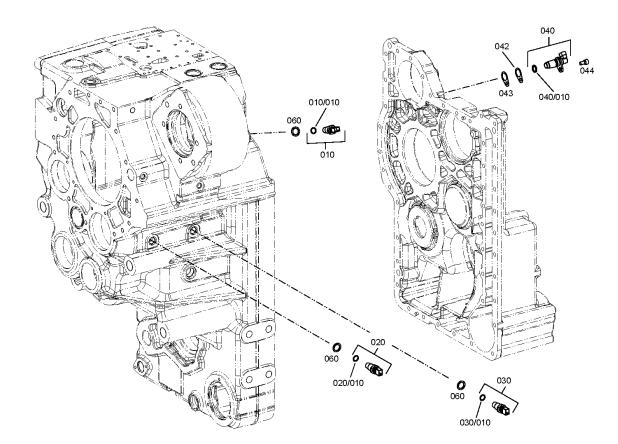




Picture Page 1 from 1

Material number: 4646.054.118 Picture: 464612502350 Material-assembly-group-no: 4646.125.023

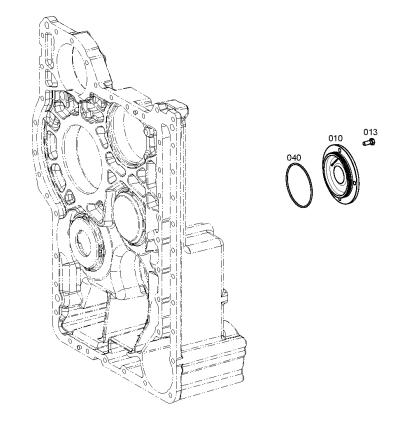




Page 1 from 1

Material number: 4646.054.118 Picture: 464613702400 Material-assembly-group-no: 4646.137.024

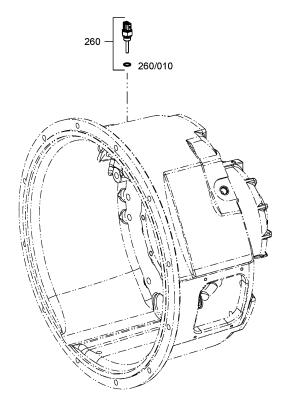




Page 1 from 1

Material number: 4646.054.118 Picture: 464612400600 Material-assembly-group-no: 4646.124.006

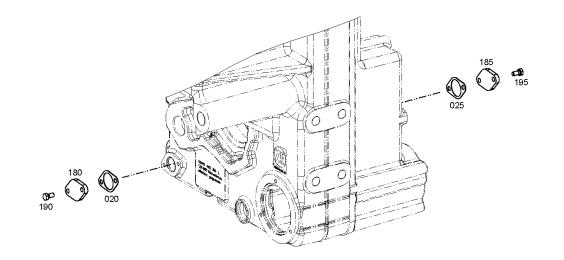




Page 1 from 1

Material number: 4646.054.118 Picture: 464613101000 Material-assembly-group-no: 4646.131.010

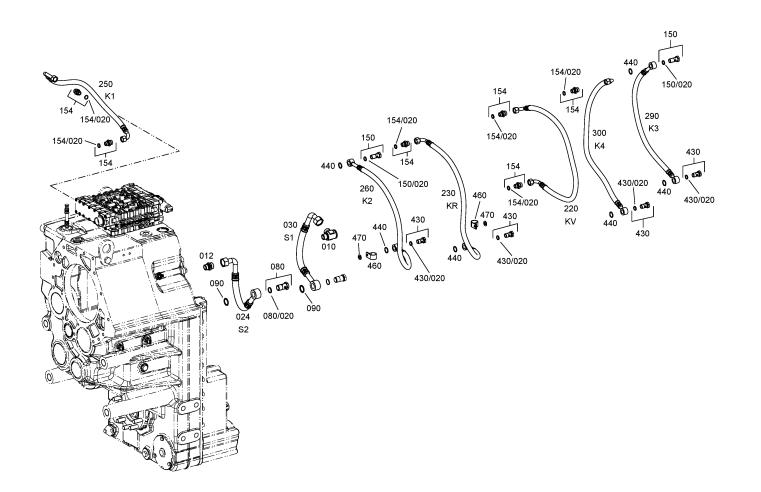




Page 1 from 2

Material number: 4646.054.118 Picture: 464612111601 Material-assembly-group-no: 4646.121.116

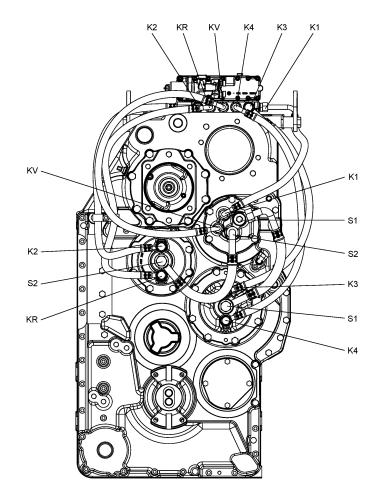




Page 2 from 2

Material number: 4646.054.118 Picture: 464612111602 Material-assembly-group-no: 4646.121.116





Page 1 from 1

Material number: 4646.054.118 Picture: 464612141600 Material-assembly-group-no: 4646.121.416





Page 1 from 1

Material number: 4646.054.118 Picture: 414313900100 Material-assembly-group-no: 4143.139.001





Page 1 from 1

Material number: 4646.054.118 Picture: 464619919100 Material-assembly-group-no: 4646.199.191





Page 1 from 1

Material number: 4646.054.118 Picture: 464619919200 Material-assembly-group-no: 4646.199.192



