

# Spare Parts Catalog 4 WG 260 Material number: 4646.054.124 Current date: 31.03.2023

ZF Friedrichshafen AG Hauptverwaltung 80038 Friedrichshafen Deutschland Telefon: +49 7541 77-0 Telefax: +49 7541 77-908000 zuständiges Werk: www.zf.com Passau

### Notes relating to the spare parts catalog

#### Setup of the spare parts catalog

#### - Cover sheet

- Tecnical Cover (only in SDM print)

Overview of figures

- Figure

- Associated parts list

- Next figure
- Associated parts list
- ...

#### Overview of figures

Bildtafel Figure	Sachnummer Product number	Benennung (Description)	Technische Info Technical info	Description (Benennung)	Menge Quantity	Einheit Unit
068.08.17	1316.170.001	AUSLEGER	WL	SHIFT TURRET	1	Stk
068.08.06	1316.170.031	DECKEL	WL*H-H *VM	COVER	1	Stk
0680814	1316.170.808	DECKEL	WL*AUSL+GEH*H-H*HF160N	COVER	1	Stk
08	1316.170.441	ANSCHLUSSTEILE	WL*NG-VORB*RG-SCHL*168N *BAJONETT	CONNECTING PARTS	1	Stk

The "gap" indicates that there is no separate graphics panel (poster) for this assembly The parts of this assembly are shown with the same mid-section number on the figure

#### Figure and parts list

# 2 01.630 \* 01.600 01.310 01.310 01.310 01.350 \* 01.350 \* 01.360 01.360

#### 1 Positions and subpositions

Pos.	Sachnummer Product number	Benennung (Description)		Description (Benennung)	Menge Quantity	Einheit Unit
0370	1315.201.054	RUECKLAUFBOLZEN	KPL.16S151*SG*L= 79	REV.IDLER SHAFT	1	Stk
/0120	0631.329.293	SPANNSTIFT		SLOT. PIN	1	Stk

Positions marked with "/" are the individual items of a completion

For example: Position 0370 contains a centering pin with the position /0120

#### (2) <u>Combinations with standardized parts</u>

	Sachnummer Product number	Benennung (Description)	Technische Info Technical info	Description (Benennung)	Menge Quantity	Einheit Unit
0630		VERSCHL.SCHR.		SCREW PLUG	1	Stk
	0636.302.067	VERSCHL.SCHR.		SCREW PLUG	1	Stk
	0634.801.249	DICHTRING	A 26 X 31	SEALING RING	1	Stk

The parts list shows the components included in the combination of standardized parts

#### 3 Depiction of position/item number on the figure and in the parts list

01.620 - on the figure 01 relates to the assembly in which the position is included. Due to program-related reasons, it is shown on the figure.

#### 0620 - in the parts list

Pos	Sachnummer	Benennung	Technische Info	Description	Menge	Einheit
	Product number	(Description)	Technical info	(Benennung)	Quantity	Unit
062	0732.040.736	DRUCKFEDER		COMPRESSION SPRING	1	Stk

#### 4 <u>\*-Positions</u>

Positions marked with an \* are optional i.e. inclusion in the parts list is not mandatory. The following note is shown on the figure

*	suivant la nomenciature
	secondo la distina base

(5) Parts, dotted display

Parts with dotted display on the figure are only used for orientation of other parts



Material number: 4646.054.124



Pos.	Information	Amendment number
	CUSTOMER: XCMG	
	1.PERFORMANCE CALC.: 4646 709 201	
	VEHICLE DESIGNATION: RADLADER LW700K	
	WEIGHT EMPTY: 23,500 TO	
	ENGINE: CUMMINS QSM11 FR20043 TIER3	
	ENGINE POWER: 238,6 KW	
	SPEED: 1.800 RPM	
	INPUT TORQUE: 1.478 NM	
	SPEED: 1.400 RPM	
	TYRE SIZE: 26,5-25	
	TYRE RADIUS DYN.: 0,810 M	
	AXLE RATIO: 23,334	
	MAX. SPEED: 41,8 KM/H	
	PRODUCT DESCRIPTION: ZF-ERGOPOWER L	
	TRANSMISSION TYPE: 4 WG 260	
	DROP CENTER DISTANCE: 575 MM	
	VEHICLE: WHEEL LOADER	
	1. GEAR FORWARD: 4,187	
	2. GEAR FORWARD: 2,207	
	3. GEAR FORWARD: 0,970	
	4. GEAR FORWARD: 0,608	
	1. GEAR REVERSE: 4,187	
	2. GEAR REVERSE: 2,207	
	3. GEAR REVERSE: 0,970	
	NUMBER OF PULSES ENGIN: 60	
	NUMBER OF PULSES TURB: 59	
	NUMBER OF PULSES MRK: 91	
	NUMBER OF PULSES OUTP.: 64	
	SHIFTED CLUTCHES 1G.KV/K1 2G.KV/K2 3G.KV/K3	
	SHIFTED COUPLING 4G.K4/K3	
	CONVERTER: W 370	
	CONVERTER PART NR.: 037 H 060	
	LOCK-UP CLUTCH: WITHOUT	

Material number: 4646.054.124



Pos.	Information	Amendment number
	STALL TORQUE RATIO: 2,25	
	TORQUE CONVERTER ABSORP 239 NM	
	STATOR FREEWHEEL: WITH	
	ENGINE INPUT: DIRECT MOUNTED TO ENGINE	
	ENGINE: CUMMINS	
	ENGINE-CONNECTION: SAE 1 4646 500 287	
	OUTPUT: STANDARD	
	GEAR BOX SUMP STANDARD	
	OUTPUT FLANGE CONVERTER MECH 8,5 C	
	OUTPUT PTO SIDE: WITH PARKING BRAKE	
	DISC BRAKE: SAHR FSG 110	
	RELEASE PRESSURE: 120 - 150 BAR	
	MEDIUM: HYDRAULIK OIL DIN 51525	
	CONNECTION BRAKE PRESSU JIC 9/16-18	
	OUTPUT FLANGE PTO SIDE: MECH 8,5 C	
	1.POWER TAKE OFF:	
	1.PTO FLANGE: SAE C 2 HOLE M16 * 4 HOLE M14	
	DRIVER / PROFILE: SAE C 12/24 DP 14 T	
	3.POWER TAKE OFF:	
	3.PTO FLANGE: SAE C 2 HOLE M16 * 4 HOLE M14	
	DRIVER / PROFILE: SAE C 12/24 DP 14 T	
	RATIO 3 PTO 1 : 1	
	4.POWER TAKE OFF:	
	4.PTO FLANGE: SAE C 2 HOLE M16 * 4 HOLE M14	
	DRIVER / PROFILE: SAE C 12/24 DP 14 T	
	RATIO 4 PTO 1 : 1	
	GEAR CHANGE CONTROL: ZF-ERGOSHIFT/ PROP VALVE	
	VOLTAGE: 24 VOLT	
	SPEED CONTROL: CONNECTION VIA EST	
	OIL LEVEL TUBE: MOUNTED ON CONVERTER SIDE	
	OIL DIPSTICK: SHORT STRAIGHT	
	FILTER INSTALLATION: SEPARATE MOUNTED	
	PRES. DROP SWITCH: CLOSING SWITCH	

Material number: 4646.054.124



Pos.	Information	Amendment number
	ADAPTER WITHOUT	
	EMERGENCY STEERING PUMP WITHOUT	
	OIL TEMPERATURE SENSOR: WITHOUT	
	ELECTRIC PARTS ORDER: INCLUDED IN SCOPE OF SUPPLY	
	SEPARATE ORDER: WITHOUT	
	GROUP LOOSE PARTS: 4646 183 242	
	CONTROL UNIT: EST 37A	
	GEAR SELECTOR: DW 3	
	2ND GEAR SELECTOR: WITHOUT	
	DISPLAY: FOR INBOARD MOUNTING	
	LOAD SENSOR: WITHOUT	
	WIRING: WITH	
	OIL CAPACITY TRANSM.: CA. 32 LITRE	
	OIL FILLING TRANSM.: WITHOUT	
	OIL GRADE TRANSM.: OIL SPECIFICATION TE ML 03	
	PRIMER PAINT: YELLOW RAL 1006	
	DOCUMENTATION GEAR BOX:	
	SECTION DRAWING: 4646 054 049	
	INSTALLATION DRAWING: 4646 654 124	
	GEARBOX DIAGRAM: 4646 700 388	
	OIL CIRCUIT DIAGRAM: 4646 700 291	
	INSTALL. INSTRUCTIONS: 0000 702 951	
	DRAWING 6009 665 002	
	DRAWING GEAR SEL. 1: 6006 630 033	
	CONNECTION DIAGRAM: 6006 700 564	
	WIRING DIAGRAM:	
	CONNECTION DIAGRAM: 6029 702 699	
	DRAWING DISPLAY: 6007 603 047	

Assembly group overview Page 1 from 3

Material number: 4646.054.124



Picture	Pos.	Material number	Name	Quantit v	Amend. no.	Techn. Info.
4646130011 00	270	4646.130.011	ENGINE CONNECTION	1		
4166037083 00	500	4166.037.083	CONVERTER	1		
4646102045 00	30	4646.102.045	INPUT	1		
4646102423 00	35	4646.102.423	INPUT	1		
4646101190 00	10	4646.101.190	TRANSMISSION HOUSING	1		
4646101484 00	14	4646.101.484	TRANSMISSION HOUSING	1		
4646101487 00	12	4646.101.487	TRANSMISSION HOUSING	1		
4646101488 00	16	4646.101.488	TRANSMISSION HOUSING	1		
4646162416 00	20	4646.162.416	OIL PIPE	1		
4646108014 00	150	4646.108.014	COUNTERSHAFT	1		
4646151073 00	350	4646.151.073	COUPLING	1		
4646151470 00	355	4646.151.470	COUPLING	1		
4646151486 00	352	4646.151.486	COUPLING	1		
4646152079 00	360	4646.152.079	COUPLING	1		
4646152512 00	365	4646.152.512	COUPLING	1		
4646152548 00	367	4646.152.548	COUPLING	1		

Assembly group overview Page 2 from 3

Material number: 4646.054.124



Picture	Pos.	Material number	Name	Quantit y	Amend. no.	Techn. Info.
4646153072 00	370	4646.153.072	COUPLING	1		
4646153459 00	375	4646.153.459	COUPLING	1		
4646103037 00	50	4646.103.037	OUTPUT	1		
4646103456 00	60	4646.103.456	OUTPUT	1		
4646109019 00	170	4646.109.019	PARKING BRAKE	1		
4646109423 00	70	4646.109.423	PARKING BRAKE	1		
4646154065 00	380	4646.154.065	POWER TAKE-OFF	1		
4646154446 00	390	4646.154.446	POWER TAKE-OFF	1		
4646155012 00	400	4646.155.012	POWER TAKE-OFF	1		
4646156008 00	420	4646.156.008	POWER TAKE-OFF	1		
4646156425 00	430	4646.156.425	POWER TAKE-OFF	1		
4646106022 00	110	4646.106.022	SHIFT SYSTEM	1		
4657106401 00	115	4657.106.401	SHIFT SYSTEM	1		
4656159019 01	120	4656.159.019	SHIFT SYSTEM	1		
4646122012 00	225	4646.122.012	PRESSURE OIL PUMP	1		
4646138004 00	330	4646.138.004	FILTER	1		

Assembly group overview Page 3 from 3

Material number: 4646.054.124

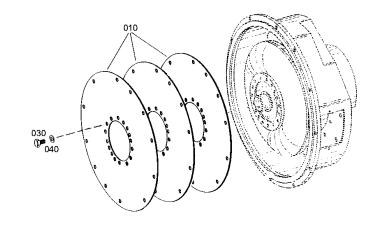


Picture	Pos.	Material number	Name	Quantit y	Amend. no.	Techn. Info.
4646199406 00	335	4646.199.406	LOOSE PARTS	1		
4646125023 50	250	4646.125.023	INDUCTIVE SENSOR	1		
4646137024 00	310	4646.137.024	EMERGENCY STEERING PUMP	1		
4646124005 00	235	4646.124.005	TEMPERATURE SENSOR	1		
4646131047 00	295	4646.131.047	FILLER NOZZLE	1		
4646131402 00	290	4646.131.402	FILLER NOZZLE	1		
4646121106 01	210	4646.121.106	OIL PIPE	1		
4646121416 00	215	4646.121.416	OIL PIPE	1		
4646183242 00	490	4646.183.242	LOOSE PARTS	1		
4143139001 00	18	4143.139.001	TYPE PLATE	1		

Page 1 from 1

Material number: 4646.054.124 Picture: 464613001100 Material-assembly-group-no: 4646.130.011

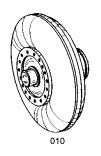




Page 1 from 1

Material number: 4646.054.124 Picture: 416603708300 Material-assembly-group-no: 4166.037.083

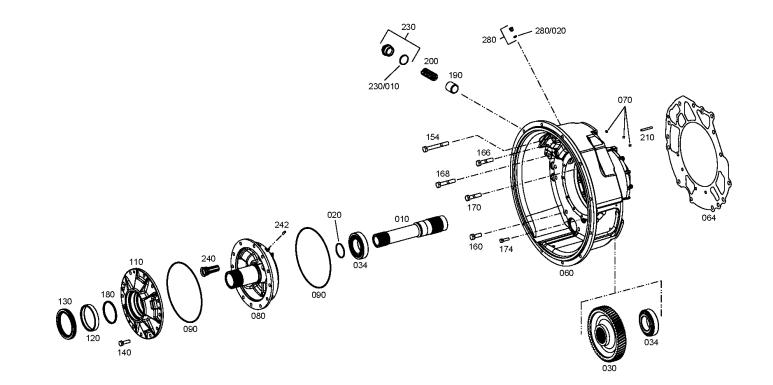




Page 1 from 2

Material number: 4646.054.124 Picture: 464610204500 Material-assembly-group-no: 4646.102.045

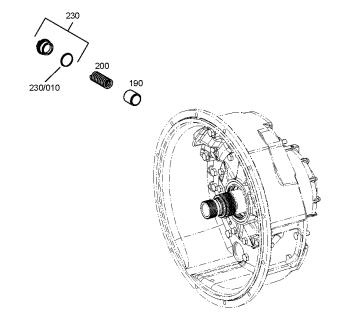




#### Picture Page 2 from 2

Material number: 4646.054.124 Picture: 464610204580 Material-assembly-group-no: 4646.102.045

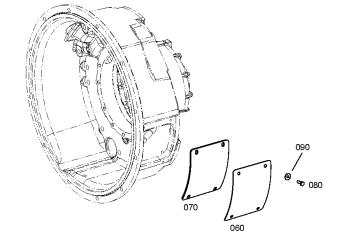




Page 1 from 1

Material number: 4646.054.124 Picture: 464610242300 Material-assembly-group-no: 4646.102.423

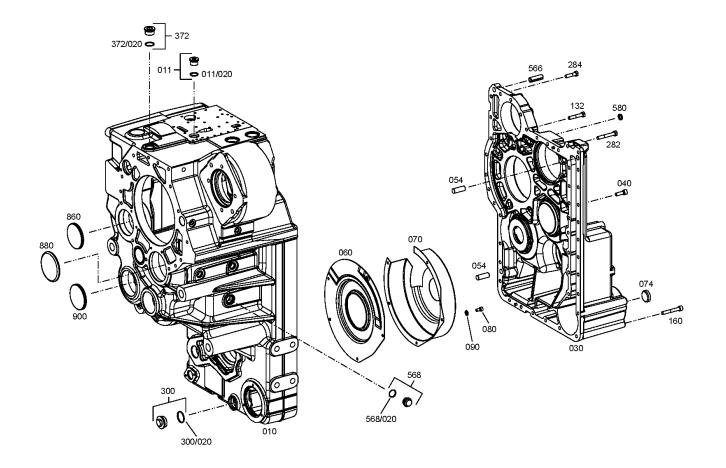




#### Picture Page 1 from 2

Material number: 4646.054.124 Picture: 464610119000 Material-assembly-group-no: 4646.101.190

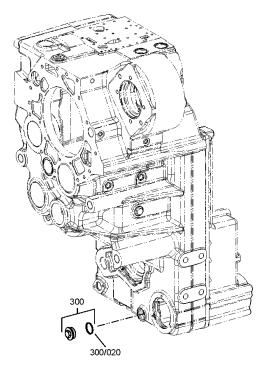




#### Picture Page 2 from 2

Material number: 4646.054.124 Picture: 464610119080 Material-assembly-group-no: 4646.101.190





Page 1 from 1

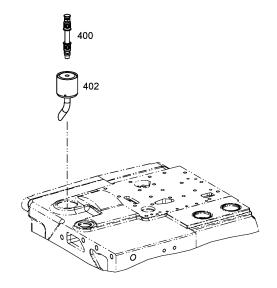
Material number: 4646.054.124 Picture: 464610148400 Material-assembly-group-no: 4646.101.484



Page 1 from 1

Material number: 4646.054.124 Picture: 464610148700 Material-assembly-group-no: 4646.101.487

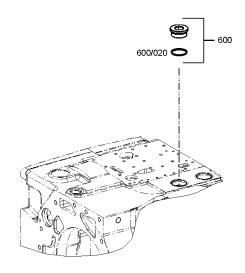




Page 1 from 1

Material number: 4646.054.124 Picture: 464610148800 Material-assembly-group-no: 4646.101.488

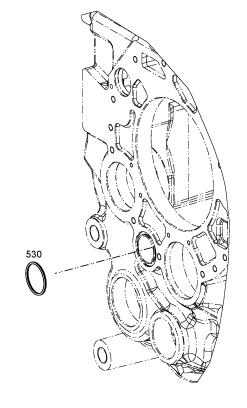




Page 1 from 1

Material number: 4646.054.124 Picture: 464616241600 Material-assembly-group-no: 4646.162.416

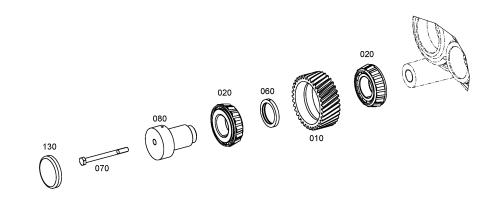




Page 1 from 1

Material number: 4646.054.124 Picture: 464610801400 Material-assembly-group-no: 4646.108.014

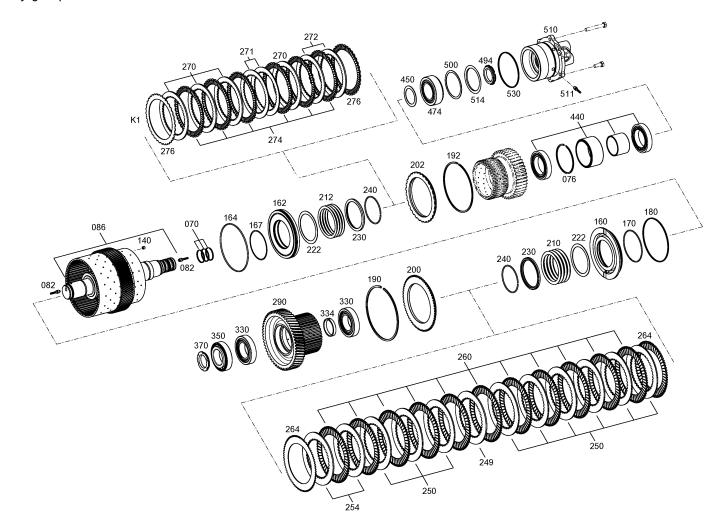




#### Picture Page 1 from 1

Material number: 4646.054.124 Picture: 464615107300 Material-assembly-group-no: 4646.151.073





Page 1 from 1

Material number: 4646.054.124 Picture: 464615147000 Material-assembly-group-no: 4646.151.470

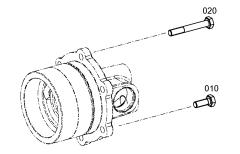




Page 1 from 1

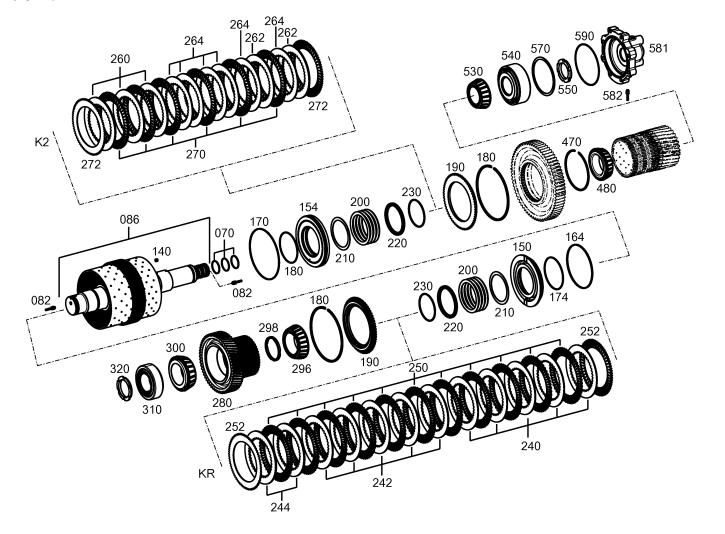
Material number: 4646.054.124 Picture: 464615148600 Material-assembly-group-no: 4646.151.486





#### Picture Page 1 from 1

Material number: 4646.054.124 Picture: 464615207900 Material-assembly-group-no: 4646.152.079

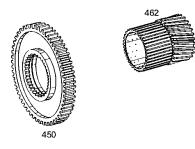




Page 1 from 1

Material number: 4646.054.124 Picture: 464615251200 Material-assembly-group-no: 4646.152.512





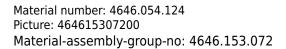
Page 1 from 1

Material number: 4646.054.124 Picture: 464615254800 Material-assembly-group-no: 4646.152.548

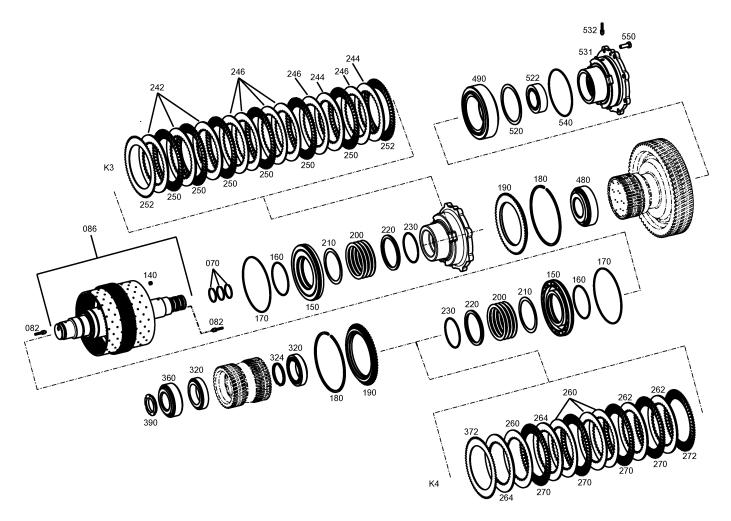




#### Picture Page 1 from 1



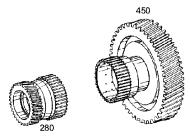




Page 1 from 1

Material number: 4646.054.124 Picture: 464615345900 Material-assembly-group-no: 4646.153.459

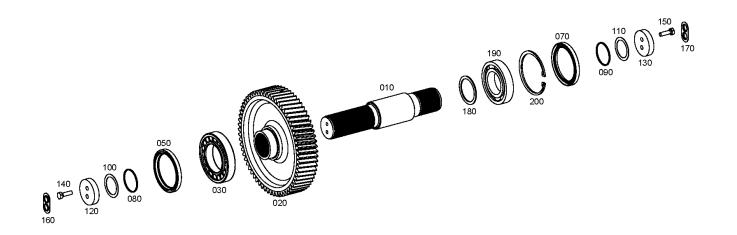




Page 1 from 2

Material number: 4646.054.124 Picture: 464610303700 Material-assembly-group-no: 4646.103.037

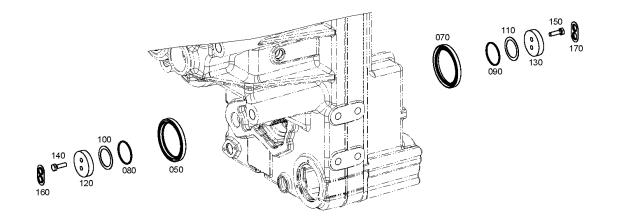




#### Picture Page 2 from 2

Material number: 4646.054.124 Picture: 464610303780 Material-assembly-group-no: 4646.103.037

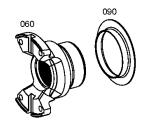




Page 1 from 1

Material number: 4646.054.124 Picture: 464610345600 Material-assembly-group-no: 4646.103.456

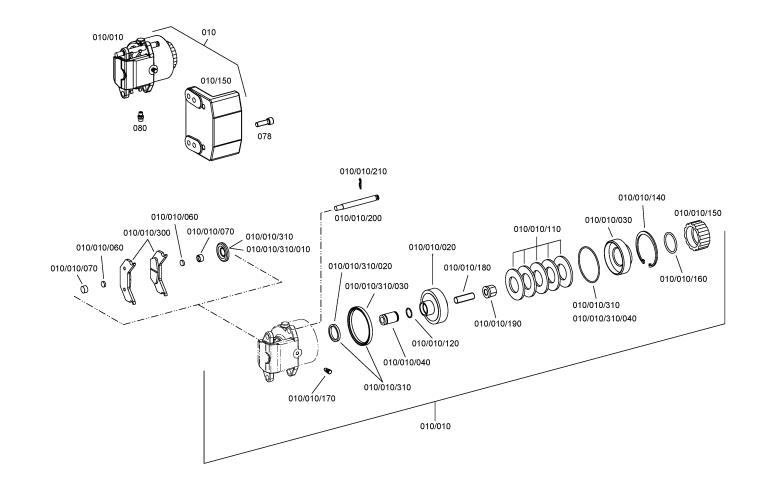




#### Picture Page 1 from 1

Material number: 4646.054.124 Picture: 464610901900 Material-assembly-group-no: 4646.109.019

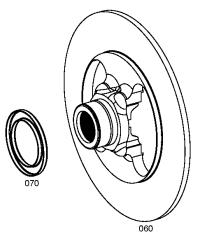




Page 1 from 1

Material number: 4646.054.124 Picture: 464610942300 Material-assembly-group-no: 4646.109.423

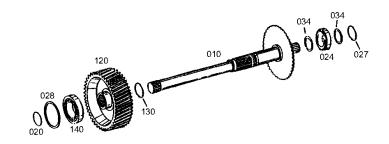




Page 1 from 1

Material number: 4646.054.124 Picture: 464615406500 Material-assembly-group-no: 4646.154.065

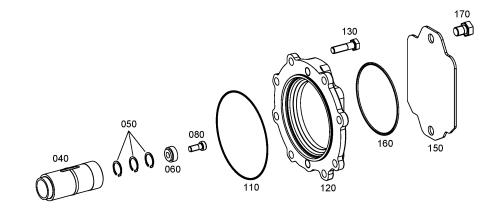




Page 1 from 2

Material number: 4646.054.124 Picture: 464615444600 Material-assembly-group-no: 4646.154.446

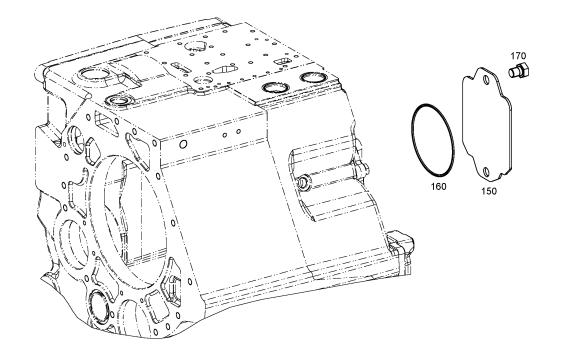




#### Picture Page 2 from 2

Material number: 4646.054.124 Picture: 464615444680 Material-assembly-group-no: 4646.154.446





Page 1 from 1

Material number: 4646.054.124 Picture: 464615501200 Material-assembly-group-no: 4646.155.012

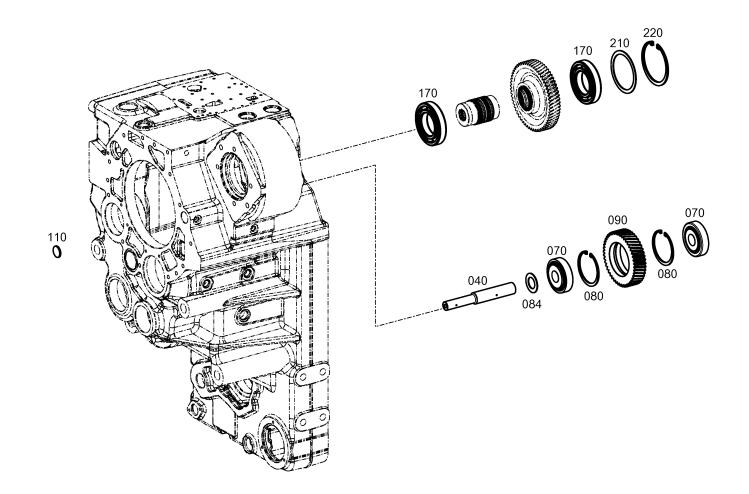




### Picture Page 1 from 1

Material number: 4646.054.124 Picture: 464615600800 Material-assembly-group-no: 4646.156.008

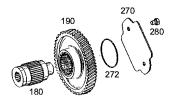




Page 1 from 1

Material number: 4646.054.124 Picture: 464615642500 Material-assembly-group-no: 4646.156.425

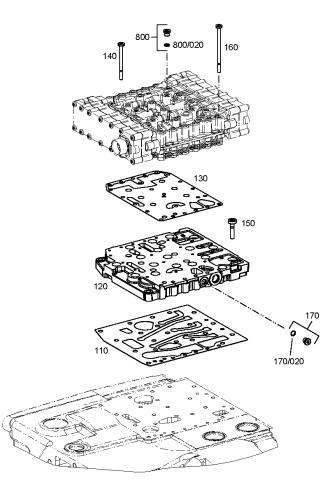




Page 1 from 2

Material number: 4646.054.124 Picture: 464610602200 Material-assembly-group-no: 4646.106.022

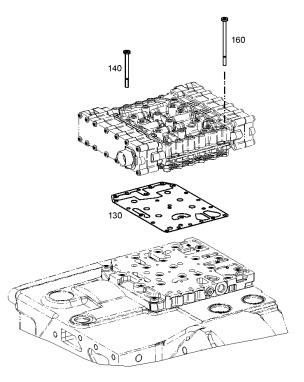




### Picture Page 2 from 2

Material number: 4646.054.124 Picture: 464610602280 Material-assembly-group-no: 4646.106.022

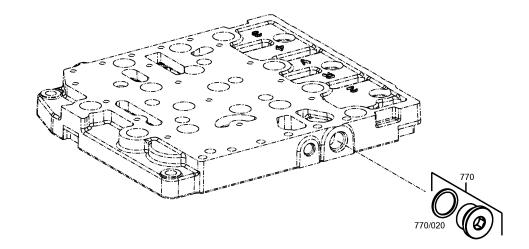




Page 1 from 1

Material number: 4646.054.124 Picture: 465710640100 Material-assembly-group-no: 4657.106.401

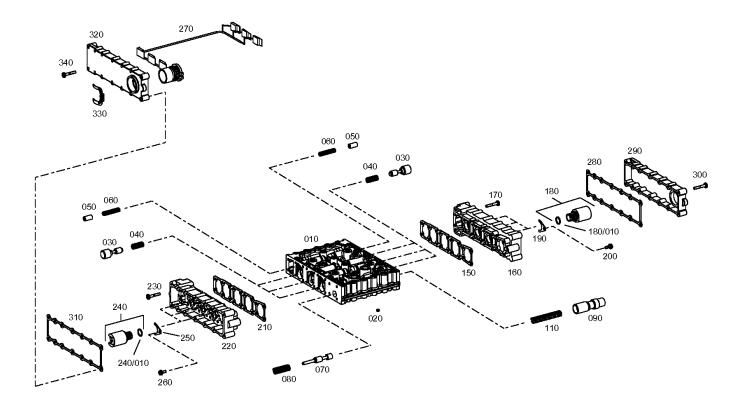




Picture Page 1 from 2

Material number: 4646.054.124 Picture: 465615901901 Material-assembly-group-no: 4656.159.019

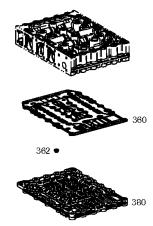




### Picture Page 2 from 2

Material number: 4646.054.124 Picture: 465615901902 Material-assembly-group-no: 4656.159.019



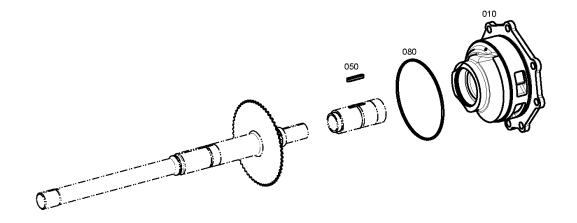


**]** 390

Page 1 from 1

Material number: 4646.054.124 Picture: 464612201200 Material-assembly-group-no: 4646.122.012

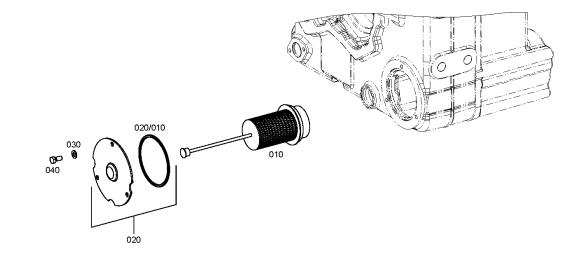




Page 1 from 1

Material number: 4646.054.124 Picture: 464613800400 Material-assembly-group-no: 4646.138.004

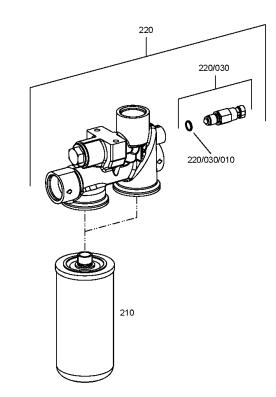




Page 1 from 1

Material number: 4646.054.124 Picture: 464619940600 Material-assembly-group-no: 4646.199.406

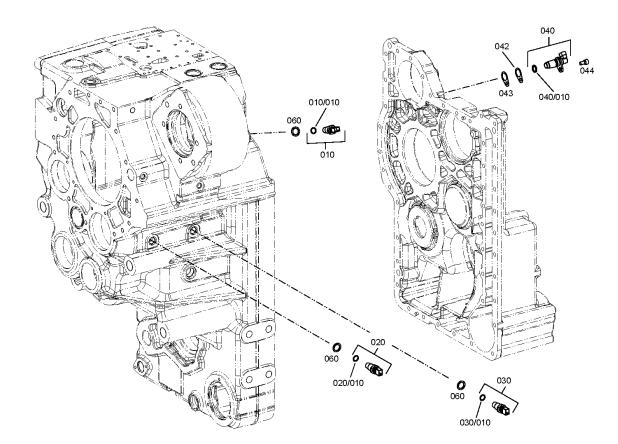




### Picture Page 1 from 1

Material number: 4646.054.124 Picture: 464612502350 Material-assembly-group-no: 4646.125.023

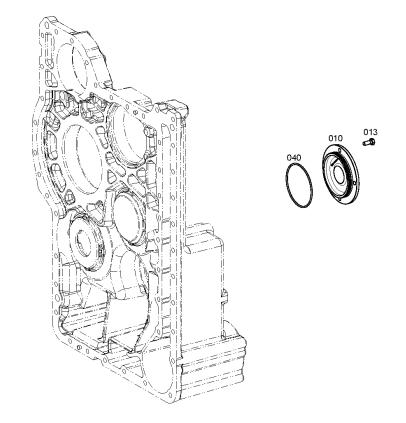




Page 1 from 1

Material number: 4646.054.124 Picture: 464613702400 Material-assembly-group-no: 4646.137.024





Page 1 from 1

Material number: 4646.054.124 Picture: 464612400500 Material-assembly-group-no: 4646.124.005

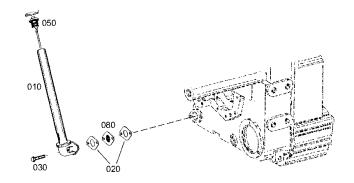


260/020

Page 1 from 1

Material number: 4646.054.124 Picture: 464613104700 Material-assembly-group-no: 4646.131.047





Page 1 from 1

Material number: 4646.054.124 Picture: 464613140200 Material-assembly-group-no: 4646.131.402

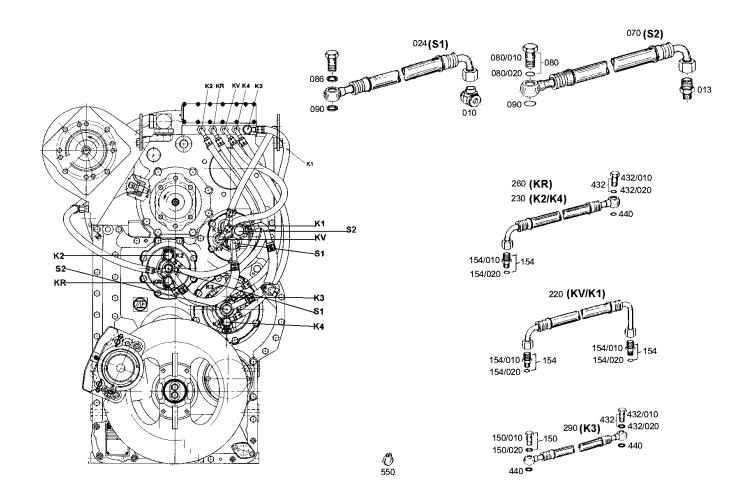




Page 1 from 2

#### Material number: 4646.054.124 Picture: 464612110601 Material-assembly-group-no: 4646.121.106

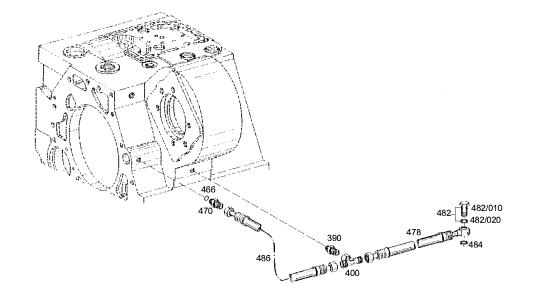




### Picture Page 2 from 2

Material number: 4646.054.124 Picture: 464612110602 Material-assembly-group-no: 4646.121.106





Page 1 from 1

Material number: 4646.054.124 Picture: 464612141600 Material-assembly-group-no: 4646.121.416

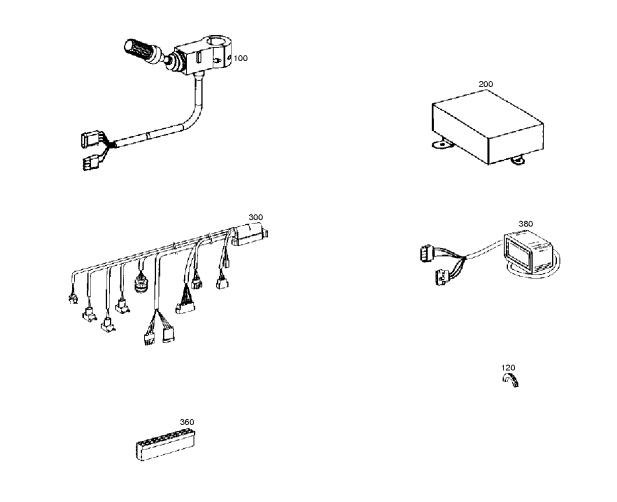




### Picture Page 1 from 1

Material number: 4646.054.124 Picture: 464618324200 Material-assembly-group-no: 4646.183.242





Page 1 from 1

Material number: 4646.054.124 Picture: 414313900100 Material-assembly-group-no: 4143.139.001



