

Spare Parts Catalog 4 WG 210

Material number: 4657.054.125

Current date: 24.05.2023

ZF Friedrichshafen AG Hauptverwaltung 80038 Friedrichshafen Deutschland

Telefon: +49 7541 77-0

Telefax: +49 7541 77-908000 zuständiges Werk:

www.zf.com Passau

Notes relating to the spare parts catalog

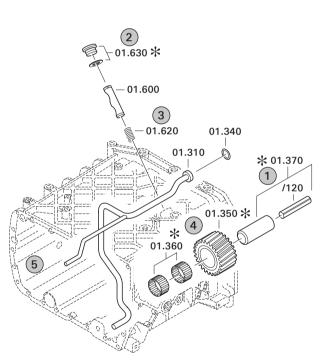


Setup of the spare parts catalog

- Cover sheet
- Tecnical Cover (only in SDM print)
- Overview of figures
- Figure
- Associated parts list
- Next figure
- Associated parts list

- ..

Figure and parts list



Overview of figures

Bildtafel Figure	Sachnummer Product number	Benennung (Description)	Technische Info Technical info	Description (Benennung)	Menge Quantity	Einheit Unit
068.08.17	1316.170.001	AUSLEGER	WL	SHIFT TURRET	1	Stk
068.08.06	1316.170.031	DECKEL	WL*H-H *VM	COVER	1	Stk
0680814	1316.170.808	DECKEL	WL*AUSL+GEH*H-H*HF160N	COVER	1	Stk
08	1316.170.441	ANSCHLUSSTEILE	WL*NG-VORB*RG-SCHL*168N *BAJONETT	CONNECTING PARTS	1	Stk

The "gap" indicates that there is no separate graphics panel (poster) for this assembly The parts of this assembly are shown with the same mid-section number on the figure

1 Positions and subpositions

Pos.	Sachnummer Product number	Benennung (Description)		Description (Benennung)	Menge Quantity	Einheit Unit
0370	1315.201.054	RUECKLAUFBOLZEN	KPL.16S151*SG*L= 79	REV.IDLER SHAFT	1	Stk
/0120	0631.329.293	SPANNSTIFT		SLOT. PIN	1	Stk

Positions marked with "/" are the individual items of a completion For example: Position 0370 contains a centering pin with the position /0120

2 Combinations with standardized parts

		Sachnummer Product number	Benennung (Description)		Description (Benennung)	Menge Quantity	Einheit Unit
C	0630		VERSCHL.SCHR.		SCREW PLUG	1	Stk
		0636.302.067	VERSCHL.SCHR.		SCREW PLUG	1	Stk
		0634.801.249	DICHTRING	A 26 X 31	SEALING RING	1	Stk

The parts list shows the components included in the combination of standardized parts

3 Depiction of position/item number on the figure and in the parts list

01.620 - on the figure 01 relates to the assembly in which the position is included. Due to program-related reasons, it is shown on the figure.

0620 - in the parts list

Pos.	Sachnummer Product number	Benennung (Description)	Technische Info Technical info	Description (Benennung)	Menge Quantity	Einheit Unit
0620	0732.040.736	DRUCKFEDER		COMPRESSION SPRING	1	Stk

(4) *-Positions

Positions marked with an * are optional i.e. inclusion in the parts list is not mandatory. The following note is shown on the figure

je nach Stücklistenausführung depending on spec. number suivant la nomenclature secondo la distina base

(5) Parts, dotted display

Parts with dotted display on the figure are only used for orientation of other parts

Technical Cover

Page 1 from 3



Pos.	Information	Amendment number
	CUSTOMER: OOO"TSCHTZ-URALTRAK"	
	1.PERFORMANCE CALC.: 4657 707 071	
	VEHICLE DESIGNATION: PK 65	
	WEIGHT EMPTY: 19,00 TO	
	ENGINE: MM3 238M2	
	ENGINE POWER: 177,5 KW	
	SPEED: 2.100 DRZ	
	INPUT TORQUE: 886 NM	
	SPEED: 1.400 DRZ	
	TYRE SIZE: 23,5-25	
	TYRE RADIUS DYN: 0,787 M	
	AXLE RATIO: 24,667	
	MAX. SPEED: 37,8 KM/H	
	PRODUCT DESCRIPTION: ZF-ERGOPOWER TRANSMISSION	
	TRANSMISSION TYPE 4 WG 210	
	DROP CENTER DISTANCE: 540 MM	
	VEHICLE: LOADER	
	1. GEAR FORWARD: 3,632	
	2. GEAR FORWARD: 2,184	
	3. GEAR FORWARD: 1,072	
	4. GEAR FORWARD: 0,636	
	1. GEAR REVERSE: 3,444	
	2. GEAR REVERSE: 2,071	
	3. GEAR REVERSE: 1,017	
	NUMBER OF PULSES ENGIN: 4	
	NUMBER OF PULSES TURB: 54	
	NUMBER OF PULSES MRK: 55	
	NUMBER OF PULSES OUTP.: 49	
	CONVERTER: W 340	
	CONVERTER PART NR: 034 H 110	
	LOCK-UP CLUTCH: WITHOUT	
	STALL TORQUE RATIO: 2,28	
	TORQUE CONVERTER ABSORP 186 NM	

Technical Cover

Page 2 from 3



Pos.	Information	Amendment number
	STATOR FREEWHEEL: WITHOUT	
	ENGINE INPUT: REMOTE MOUNTED VIA JOINT SHAFT	
	INPUT FLANGE: MECH 6 C	
	OUTPUT: STANDARD	
	OUTPUT CONVERTER SIDE: WITHOUT AXLE DISCONNECT	
	OUTPUT FLANGE CONVERTER MECH 8,5 C	
	AXIAL DISPLACEBILITY: WITHOUT	
	OUTPUT PTO SIDE: WITH PARKING BRAKE	
	DISC BRAKE: MECHANICAL M90	
	OUTPUT FLANGE PTO SIDE: MECH 8,5 C	
	PTO - DISCONNECTION: WITHOUT	
	1.PTO FLANGE: SAE C 2/4 HOLE	
	DRIVER / PROFILE: SAE C 12/24 DP 14 T	
	GEAR CHANGE CONTROL: ZF-ERGOSHIFT/ PROP VALVE	
	VOLTAGE: 24 VOLT	
	SPEED CONTROL: CONNECTION VIA EST	
	OIL LEVEL TUBE: MOUNTED ON CONVERTER SIDE	
	OIL DIPSTICK: SHORT STRAIGHT	
	FILTER INSTALLATION: DIRECT MOUNTED	
	PRES. DROP SWITCH: CLOSING SWITCH	
	EMERGENCY STEERING PUMP WITHOUT	
	OIL TEMPERATURE SENSOR: WITH (WITHOUT GAUGE)	
	GEARBOX BREATHER: WITH	
	ELECTRIC PARTS ORDER: INCLUDED IN SCOPE OF SUPPLY	
	SEPERATE ORDER: WITHOUT	
	GROUP LOOSE PARTS: 4657 183 207	
	CONTROL UNIT: EST 37A	
	GEAR SELECTOR: DW 3	
	2ND GEAR SELECTOR: WITHOUT	
	DISPLAY: FOR SEPERATE MOUNTING	
	LOAD SENSOR: WITHOUT	
	WIRING: WITH	
	OIL CAPACITY: CA. 27 LITRE	

Technical Cover

Page 3 from 3



Pos.	Information	Amendment number
	GEARBOX OIL FILLING: WITHOUT	
	OEL-CLASS: OIL SPECIFICATION TE ML 03	
	PRIMER PAINT: YELLOW RAL 1006	
	DOCUMENTATION GEAR BOX:	
	SECTION DRAWING: 4657 500 092	
	INSTALLATION DRAWING: 4657 654 125	
	GEARBOX DIAGRAM: 4657 700 034	
	OIL CIRCUIT DIAGRAMM: 4657 700 143	
	INSTAL. INSTRUCTIONS: 0000 702 271	
	DRAWING 6009 665 002	
	DRAWING GEAR SEL. 1: 6006 630 033	
	CONNECTION DIAGRAMM: 6006 700 564	
	WIRING DIAGRAMM: 6029 701 785	
	CONNECTION DIAGRAMM: 6029 701 786	
	DRAWING DISPLAY: 6007 603 047	

Assembly group overview

Page 1 from 2



Picture	Pos.	Material number	Name	Quantit y	Amend. no.	Techn. Info.
4657130045 00	270	4657.130.045	ENGINE CONNECTION	1		
4657130401 00	280	4657.130.401	ENGINE CONNECTION	1		
4166034114 00	500	4166.034.114	CONVERTER	1		
4657102026 00	30	4657.102.026	INPUT	1		
4657101051 01	10	4657.101.051	TRANSMISSION HOUSING	1		
4657101408 00	20	4657.101.408	TRANSMISSION HOUSING	1		
4657171027 00	350	4657.171.027	COUPLING	1		
4657172023 00	360	4657.172.023	COUPLING	1		
4657173017 00	370	4657.173.017	COUPLING	1		
4657174037 00	380	4657.174.037	COUPLING	1		
4657175014 00	390	4657.175.014	COUPLING	1		
4657176017 00	400	4657.176.017	COUPLING	1		
4657103006 00	50	4657.103.006	ОИТРИТ	1		
4657103418 00	60	4657.103.418	OUTPUT	1		
4656109003 00	170	4656.109.003	PARKING BRAKE	1		
4657109417 00	70	4657.109.417	PARKING BRAKE	1		

Assembly group overview Page 2 from 2



Picture	Pos.	Material number	Name	Quantit y	Amend. no.	Techn. Info.
4657154004 00	340	4657.154.004	POWER TAKE-OFF	1		
4657106017 00	110	4657.106.017	SHIFT SYSTEM	1		
4657106407 20	115	4657.106.407	SHIFT SYSTEM	1		
4656159019 21	120	4656.159.019	SHIFT SYSTEM	1		
4657123006 00	225	4657.123.006	CONTROL UNIT	1		
4656120003 00	190	4656.120.003	PRESSURE REGULATOR	1		
4657122005 00	220	4657.122.005	PRESSURE OIL PUMP	1		
4656137004 00	310	4656.137.004	EMERGENCY STEERING PUMP	1		
4657125007 00	250	4657.125.007	INDUCTIVE SENSOR	1		
4657124003 00	240	4657.124.003	TEMPERATURE SENSOR	1		
4656138018 00	330	4656.138.018	FILTER	1		
4657131004 00	290	4657.131.004	FILLER NOZZLE	1		
4657183207 00	490	4657.183.207	LOOSE PARTS	1		

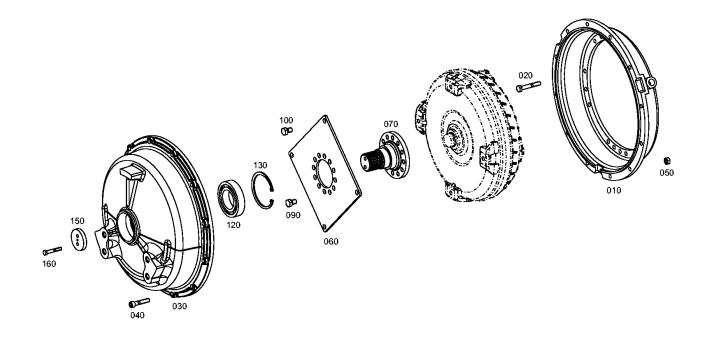
Page 1 from 1

Material number: 4657.054.125

Picture: 465713004500

Material-assembly-group-no: 4657.130.045





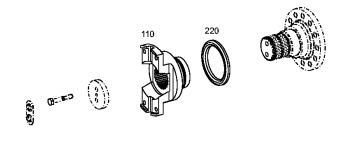
Page 1 from 1

Material number: 4657.054.125

Picture: 465713040100

Material-assembly-group-no: 4657.130.401





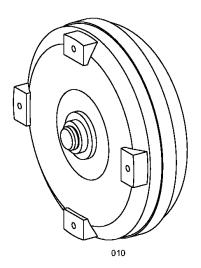
Page 1 from 1

Material number: 4657.054.125

Picture: 416603411400

Material-assembly-group-no: 4166.034.114





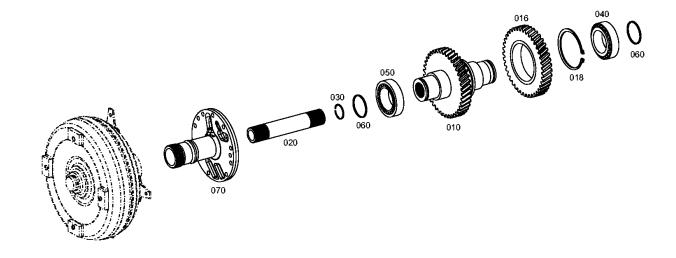
Page 1 from 1

Material number: 4657.054.125

Picture: 465710202600

Material-assembly-group-no: 4657.102.026





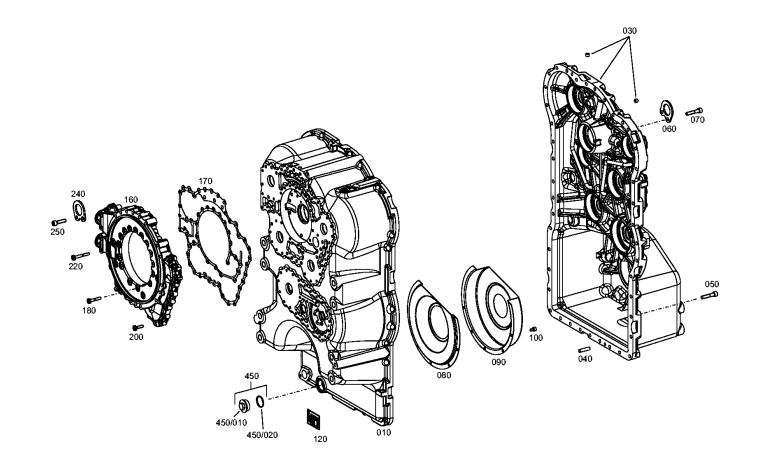
Page 1 from 2

Material number: 4657.054.125

Picture: 465710105101

Material-assembly-group-no: 4657.101.051

4 WG 210 / TRANSMISSION HOUSING



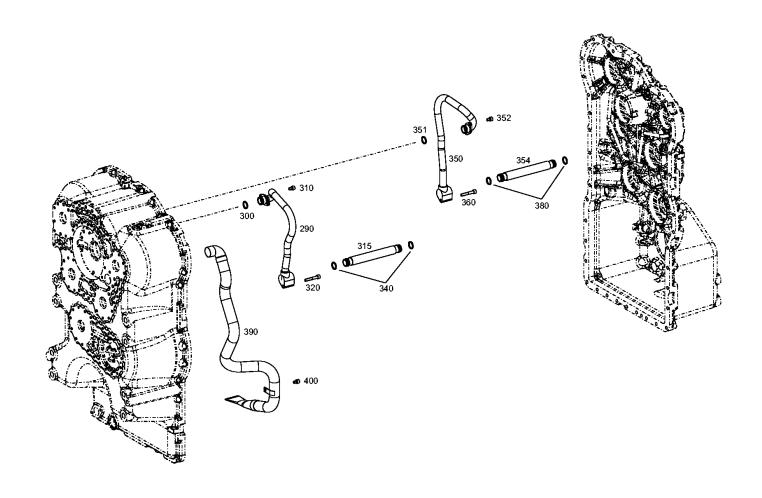
Page 2 from 2

Material number: 4657.054.125

Picture: 465710105102

Material-assembly-group-no: 4657.101.051

4 WG 210 / TRANSMISSION HOUSING



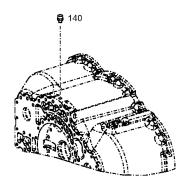
Page 1 from 1

Material number: 4657.054.125

Picture: 465710140800

Material-assembly-group-no: 4657.101.408





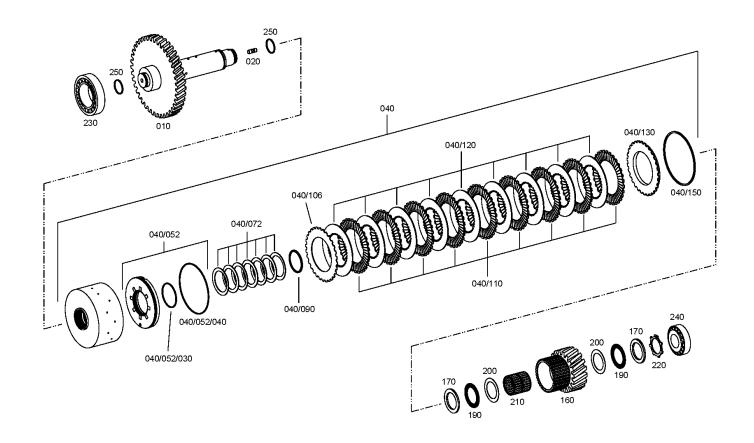
Page 1 from 1

Material number: 4657.054.125

Picture: 465717102700

Material-assembly-group-no: 4657.171.027





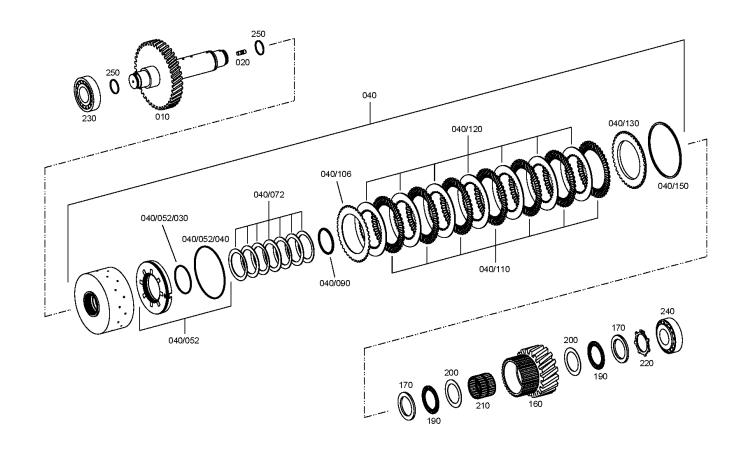
Page 1 from 1

Material number: 4657.054.125

Picture: 465717202300

Material-assembly-group-no: 4657.172.023





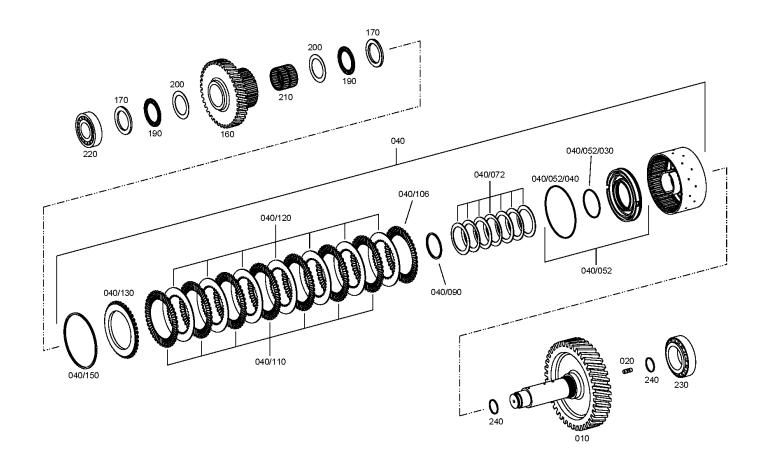
Page 1 from 1

Material number: 4657.054.125

Picture: 465717301700

Material-assembly-group-no: 4657.173.017





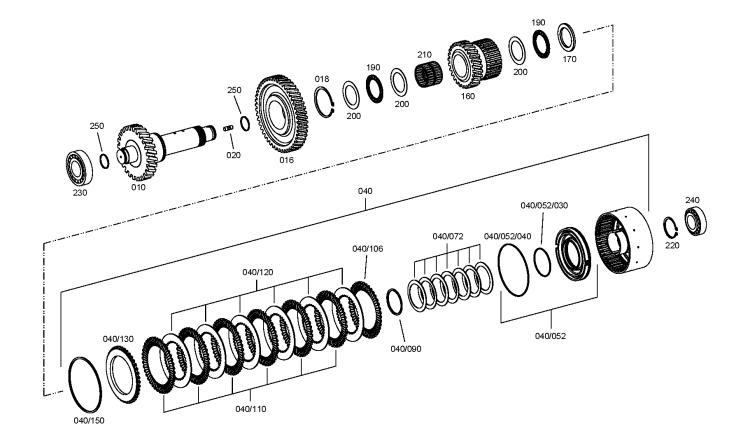
Page 1 from 1

Material number: 4657.054.125

Picture: 465717403700

Material-assembly-group-no: 4657.174.037





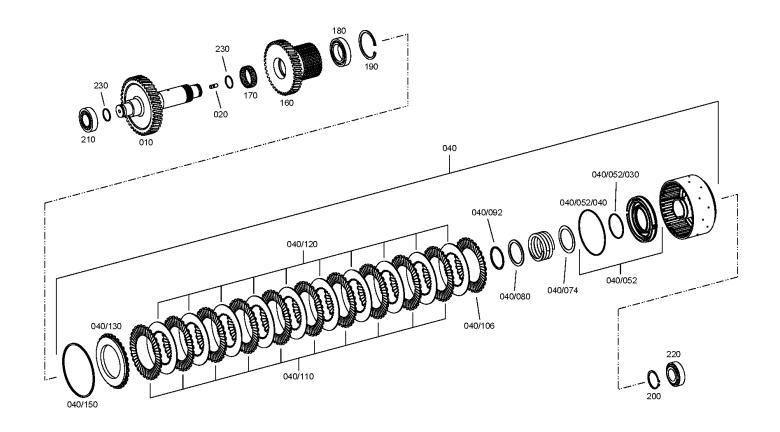
Page 1 from 1

Material number: 4657.054.125

Picture: 465717501400

Material-assembly-group-no: 4657.175.014





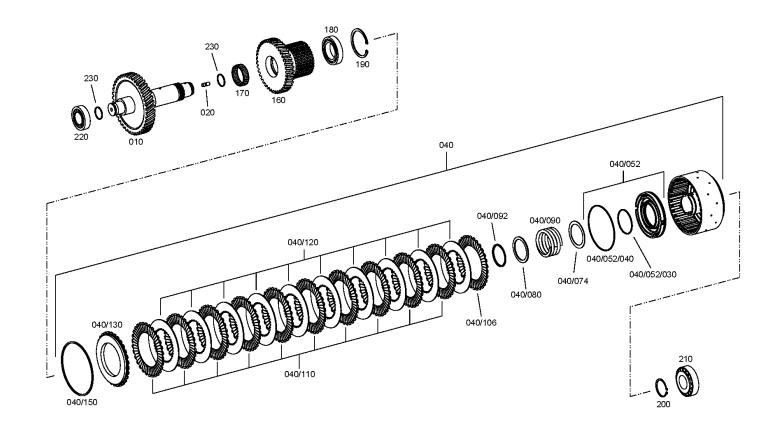
Page 1 from 1

Material number: 4657.054.125

Picture: 465717601700

Material-assembly-group-no: 4657.176.017





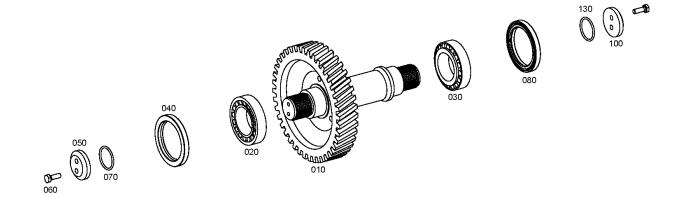
Page 1 from 2

Material number: 4657.054.125

Picture: 465710300600

Material-assembly-group-no: 4657.103.006





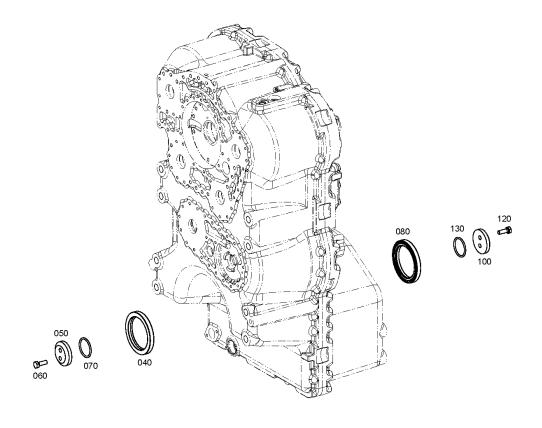
Page 2 from 2

Material number: 4657.054.125

Picture: 465710300680

Material-assembly-group-no: 4657.103.006





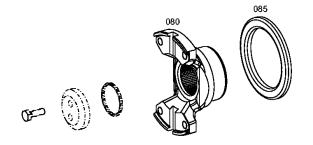
Page 1 from 1

Material number: 4657.054.125

Picture: 465710341800

Material-assembly-group-no: 4657.103.418





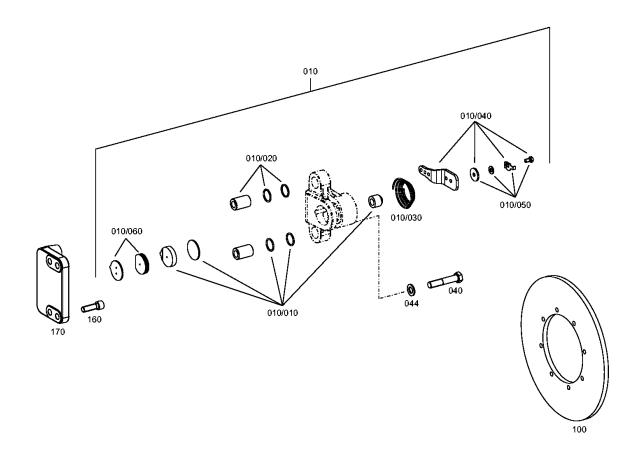
Page 1 from 1

Material number: 4657.054.125

Picture: 465610900300

Material-assembly-group-no: 4656.109.003





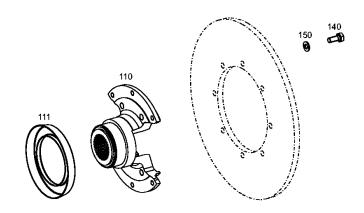
Page 1 from 1

Material number: 4657.054.125

Picture: 465710941700

Material-assembly-group-no: 4657.109.417





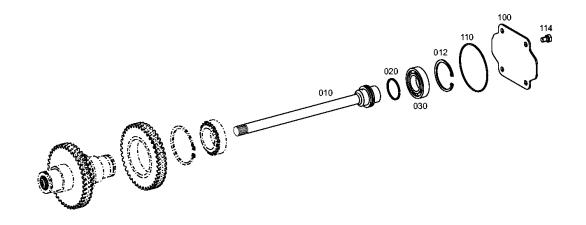
Page 1 from 1

Material number: 4657.054.125

Picture: 465715400400

Material-assembly-group-no: 4657.154.004





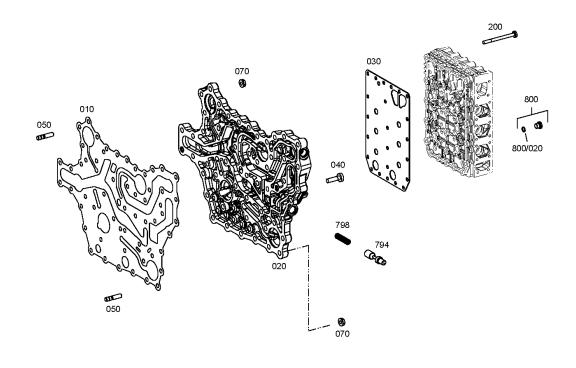
Page 1 from 2

Material number: 4657.054.125

Picture: 465710601700

Material-assembly-group-no: 4657.106.017





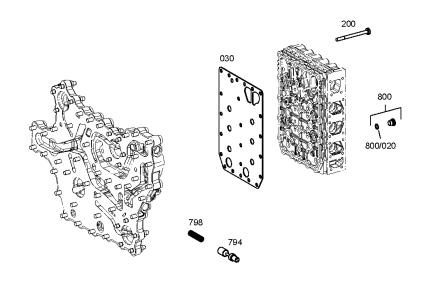
Page 2 from 2

Material number: 4657.054.125

Picture: 465710601780

Material-assembly-group-no: 4657.106.017





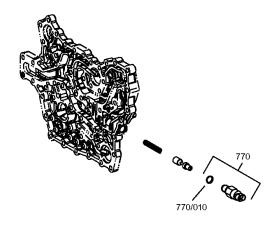
Page 1 from 1

Material number: 4657.054.125

Picture: 465710640720

Material-assembly-group-no: 4657.106.407





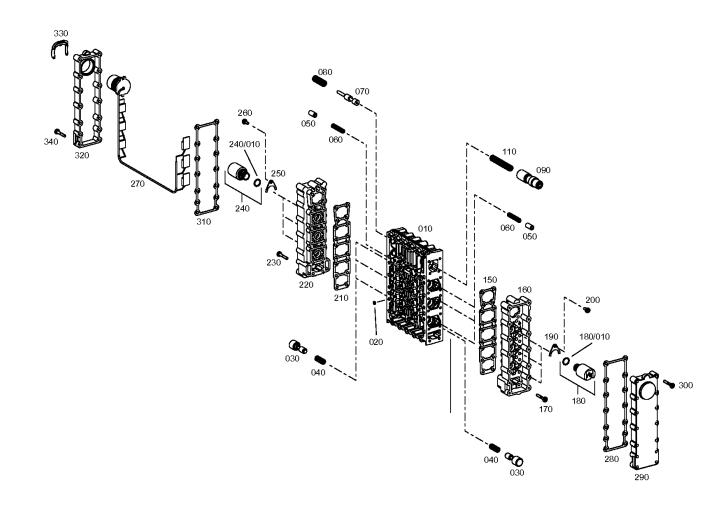
Page 1 from 2

Material number: 4657.054.125

Picture: 465615901921

Material-assembly-group-no: 4656.159.019





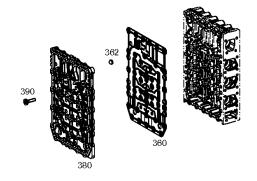
Page 2 from 2

Material number: 4657.054.125

Picture: 465615901922

Material-assembly-group-no: 4656.159.019





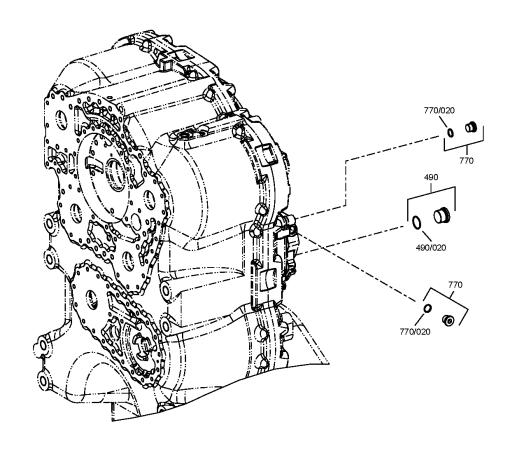
Page 1 from 1

Material number: 4657.054.125

Picture: 465712300600

Material-assembly-group-no: 4657.123.006





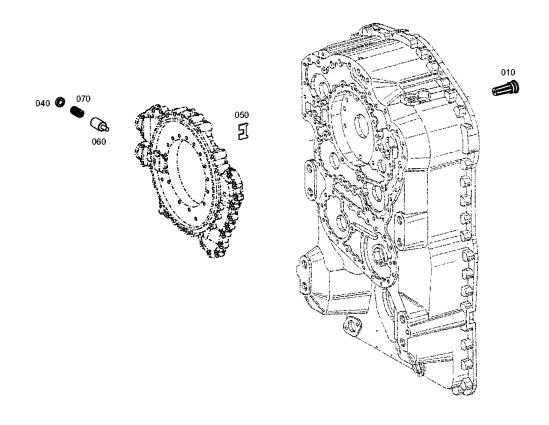
Page 1 from 1

Material number: 4657.054.125

Picture: 465612000300

Material-assembly-group-no: 4656.120.003





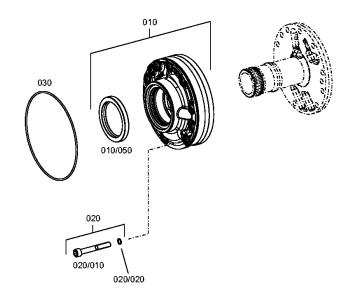
Page 1 from 1

Material number: 4657.054.125

Picture: 465712200500

Material-assembly-group-no: 4657.122.005





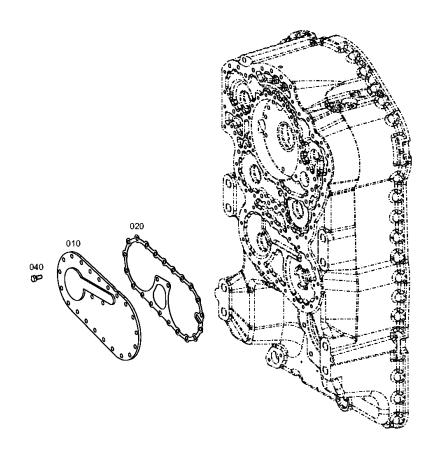
Page 1 from 1

Material number: 4657.054.125

Picture: 465613700400

Material-assembly-group-no: 4656.137.004

4 WG 210 / EMERGENCY STEERING PUMP



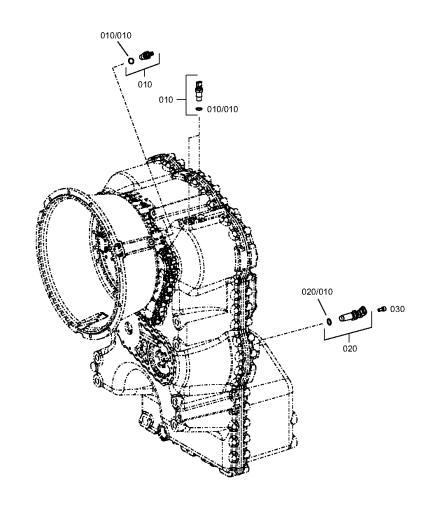
Page 1 from 1

Material number: 4657.054.125

Picture: 465712500700

Material-assembly-group-no: 4657.125.007





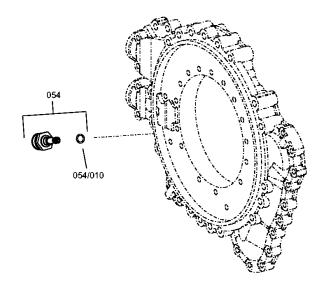
Page 1 from 1

Material number: 4657.054.125

Picture: 465712400300

Material-assembly-group-no: 4657.124.003





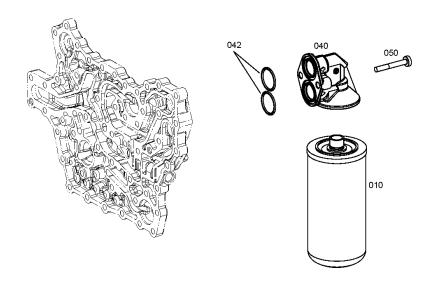
Page 1 from 1

Material number: 4657.054.125

Picture: 465613801800

Material-assembly-group-no: 4656.138.018





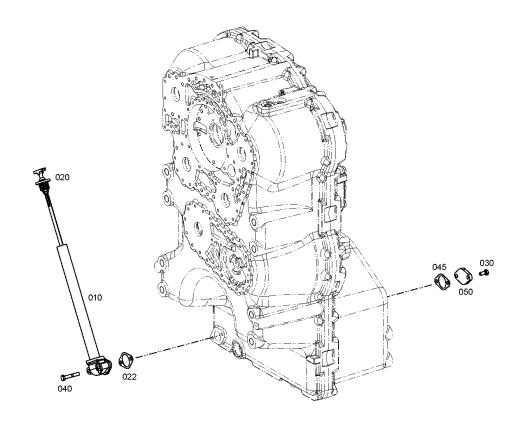
Page 1 from 1

Material number: 4657.054.125

Picture: 465713100400

Material-assembly-group-no: 4657.131.004





Page 1 from 1

Material number: 4657.054.125

Picture: 465718320700

Material-assembly-group-no: 4657.183.207



