

# Spare Parts Catalog 2 HC 85

Material number: 4663.002.011

Current date: 28.08.2019

ZF Friedrichshafen AG Hauptverwaltung 80038 Friedrichshafen Deutschland

Telefon: +49 7541 77-0

Telefax: +49 7541 77-908000 zuständiges Werk:

www.zf.com Passau

#### Notes relating to the spare parts catalog

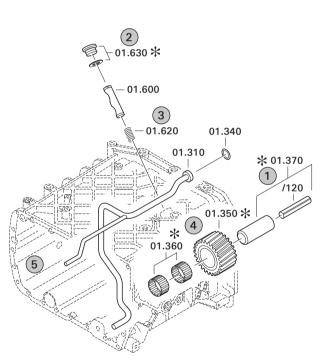


#### Setup of the spare parts catalog

- Cover sheet
- Tecnical Cover (only in SDM print)
- Overview of figures
- Figure
- Associated parts list
- Next figure
- Associated parts list

- ..

#### Figure and parts list



#### Overview of figures

Bildtafel Figure			Technische Info Technical info	Description (Benennung)	Menge Quantity	Einheit Unit
068.08.17 1316.170.001 AUSLEGER		AUSLEGER	WL	SHIFT TURRET	1	Stk
068.08.06	1316.170.031	DECKEL	WL*H-H *VM	COVER	1	Stk
0680814	1316.170.808	DECKEL	WL*AUSL+GEH*H-H*HF160N	COVER	1	Stk
08	1316.170.441	ANSCHLUSSTEILE	WL*NG-VORB*RG-SCHL*168N *BAJONETT	CONNECTING PARTS	1	Stk

The "gap" indicates that there is no separate graphics panel (poster) for this assembly The parts of this assembly are shown with the same mid-section number on the figure

#### 1 Positions and subpositions

Pos.	Sachnummer Product number	Benennung (Description)		Description (Benennung)	Menge Quantity	Einheit Unit
0370	1315.201.054	RUECKLAUFBOLZEN	KPL.16S151*SG*L= 79	REV.IDLER SHAFT	1	Stk
/0120	0631.329.293	SPANNSTIFT		SLOT. PIN	1	Stk

Positions marked with "/" are the individual items of a completion For example: Position 0370 contains a centering pin with the position /0120

#### 2 Combinations with standardized parts

		Sachnummer Product number	Benennung (Description)		Description (Benennung)	Menge Quantity	Einheit Unit
C	0630		VERSCHL.SCHR.		SCREW PLUG	1	Stk
		0636.302.067	VERSCHL.SCHR.		SCREW PLUG	1	Stk
		0634.801.249	DICHTRING	A 26 X 31	SEALING RING	1	Stk

The parts list shows the components included in the combination of standardized parts

#### 3 Depiction of position/item number on the figure and in the parts list

01.620 - on the figure 01 relates to the assembly in which the position is included. Due to program-related reasons, it is shown on the figure.

#### 0620 - in the parts list

Pos.	Sachnummer Product number	Benennung (Description)	Description (Benennung)	Menge Quantity	Einheit Unit
0620	0732.040.736	DRUCKFEDER	COMPRESSION SPRING	1	Stk

#### (4) \*-Positions

Positions marked with an \* are optional i.e. inclusion in the parts list is not mandatory. The following note is shown on the figure

je nach Stücklistenausführung depending on spec. number suivant la nomenclature secondo la distina base

#### (5) Parts, dotted display

Parts with dotted display on the figure are only used for orientation of other parts

## **Technical Cover**

Page 1 from 1

Material number: 4663.002.011



Pos.	Information	Amendment number
	CUSTOMER: MANITOU	
	VEHICLE DESIGNATION: MLT 635/MLT 740/MLT 940	
	WEIGHT EMPTY: 7,340 TO/7,475 TO/7,950 TO	
	ENGINE:	
	ENGINE POWER: 100,0 KW	
	SPEED: 2.200 RPM	
	ENGINE TORQUE: 500 NM	
	TIRE SIZE: 460/70R24 (OPTIONAL:500/70R24)	
	TIRE RADIUS: 0,624 M	
	END SPEED:	
	HYDRAULIC PUMP: A4 VG 90	
	MANUFACTURER: REXROTH	
	OIL FLOW: 90,0 CM3	
	HYDROMOTOR: 2 X BV-250 INTEGRATED	
	DIFFERENTIAL PRESSURE: 420 BAR	
	FRONT AXLE: NOT ZF	
	REAR AXLE: NOT ZF	
	GEARBOX DIAGRAMM: 4663.701.018	
	TRANSMISSION TYPE: 2 HC 85	
	TRANSMISSION INSTALLATION: REMOTE MOUNT	
	OUTPUT FLANGE: DIN 120	
	GEAR RATIO: MOTOR A: 1,78	
	AXLE RATIO: 15.429	
	OIL FILLING: WITH	
	GEARBOX OIL - GRADE: TE-ML 07	
	OIL FILL QUANTITY CA: 2,20 L	
	TYPE PLATE: ZF- STANDARD	
	PRIMER PAINT: BLACK RAL 9005	
	PAINT-FREE SURFACE: ZF-STANDARD	
	SEPARATE ORDER CUSTOMER: CONTROL UNIT 6073.006.011	
	DOCUMENTATION:	
	SECTION DRAWING: 4663 002 006	
	INSTALLATION DRAWING: 4663 602 001	

## Assembly group overview

Page 1 from 1

Material number: 4663.002.011



Picture	Pos.	Material number	Name	Quantit y	Amend. no.	Techn. Info.
4663101003 00	10	4663.101.003	HOUSING	1		
4663102003 00	30	4663.102.003	INPUT	1		
4663103003 00	40	4663.103.003	OUTPUT	1		
4143103420 50	50	4143.103.420	OUTPUT	2		
4663106007 10	70	4663.106.007	SHIFT SYSTEM	1		
4663125003 10	80	4663.125.003	INDUCTIVE SENSOR	1		
4663122005 00	20	4663.122.005	HYDRAULIC MOTOR	1		
4143139001 00	900		TYPE PLATE	1		
	KIT	4663.298.001	REPAIR KIT	0		
	KIT	4663.298.003	SEAL KIT	0		

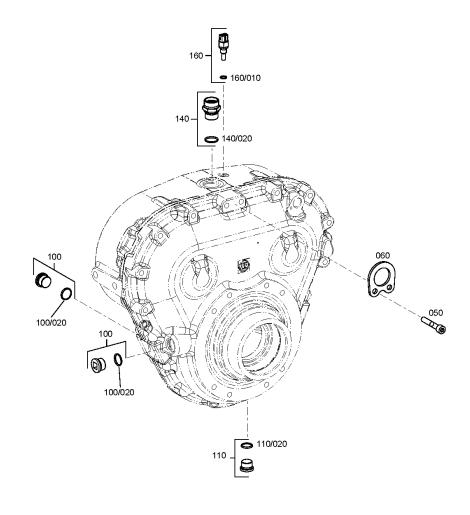
Page 1 from 1

Material number: 4663.002.011

Picture: 466310100300

Material-assembly-group-no: 4663.101.003





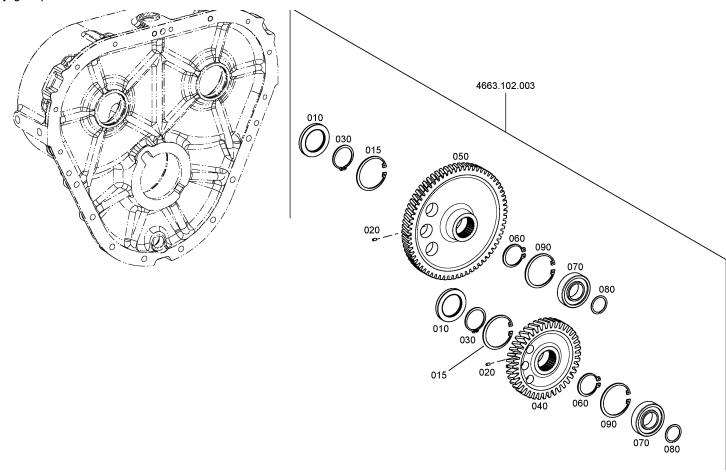
Page 1 from 1

Material number: 4663.002.011

Picture: 466310200300

Material-assembly-group-no: 4663.102.003





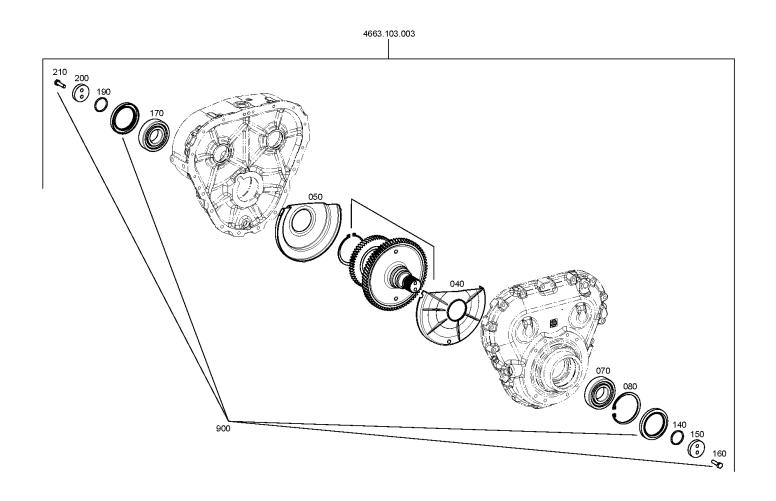
Page 1 from 1

Material number: 4663.002.011

Picture: 466310300300

Material-assembly-group-no: 4663.103.003





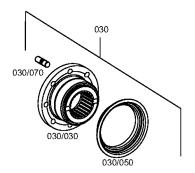
Page 1 from 1

Material number: 4663.002.011

Picture: 414310342050

Material-assembly-group-no: 4143.103.420





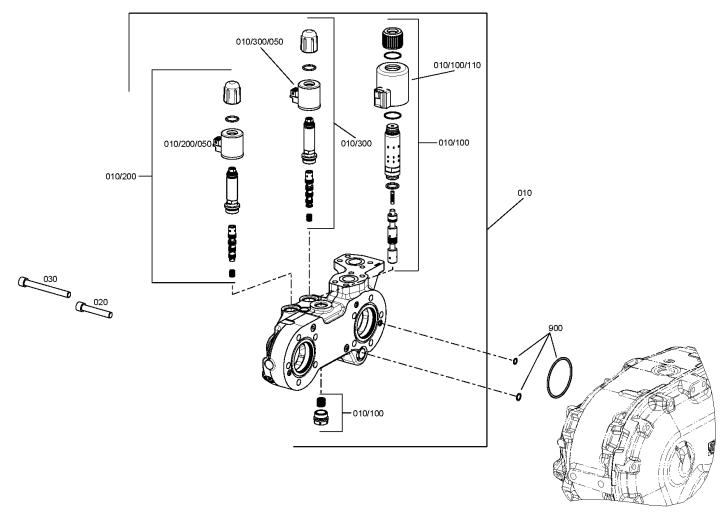
Page 1 from 1

Material number: 4663.002.011

Picture: 466310600710

Material-assembly-group-no: 4663.106.007





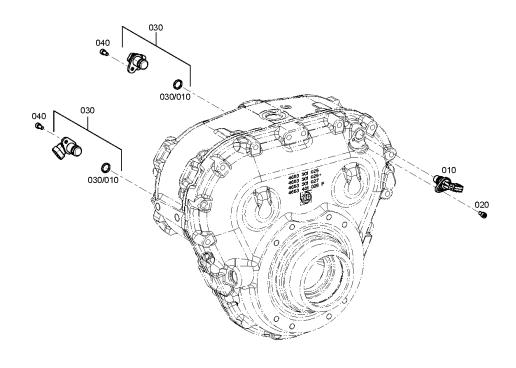
Page 1 from 1

Material number: 4663.002.011

Picture: 466312500310

Material-assembly-group-no: 4663.125.003





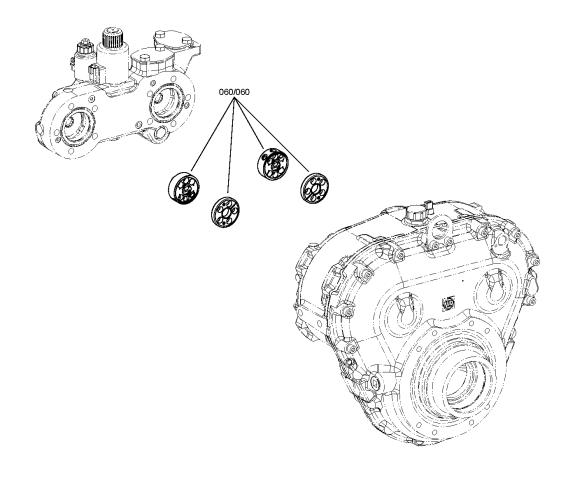
Page 1 from 1

Material number: 4663.002.011

Picture: 466312200500

Material-assembly-group-no: 4663.122.005





Page 1 from 1

Material number: 4663.002.011

Picture: 414313900100

Material-assembly-group-no: 4143.139.001



