

Spare Parts Catalog CP 230

Material number: 4664.082.002

Current date: 30.01.2023

ZF Friedrichshafen AG Hauptverwaltung 80038 Friedrichshafen Deutschland

Telefon: +49 7541 77-0

Telefax: +49 7541 77-908000 zuständiges Werk:

www.zf.com Passau

Notes relating to the spare parts catalog

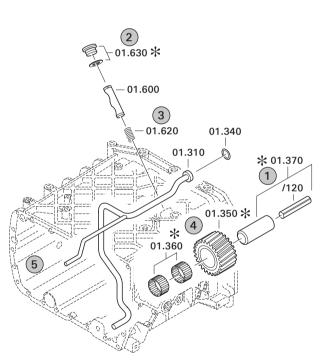


Setup of the spare parts catalog

- Cover sheet
- Tecnical Cover (only in SDM print)
- Overview of figures
- Figure
- Associated parts list
- Next figure
- Associated parts list

- ..

Figure and parts list



Overview of figures

Bildtafel Figure	Sachnummer Benennung Product number (Description)		Technische Info Technical info	Description (Benennung)	Menge Quantity	Einheit Unit
068.08.17	68.08.17 1316.170.001 AUSLEGER		WL	SHIFT TURRET	1	Stk
068.08.06	1316.170.031	DECKEL	WL*H-H *VM	COVER	1	Stk
0680814	1316.170.808	DECKEL	WL*AUSL+GEH*H-H*HF160N	COVER	1	Stk
08	1316.170.441	ANSCHLUSSTEILE	WL*NG-VORB*RG-SCHL*168N *BAJONETT	CONNECTING PARTS	1	Stk

The "gap" indicates that there is no separate graphics panel (poster) for this assembly The parts of this assembly are shown with the same mid-section number on the figure

1 Positions and subpositions

Pos.	Sachnummer Product number	Benennung (Description)		Description (Benennung)	Menge Quantity	Einheit Unit
0370	1315.201.054	RUECKLAUFBOLZEN	KPL.16S151*SG*L= 79	REV.IDLER SHAFT	1	Stk
/0120	0631.329.293	SPANNSTIFT		SLOT. PIN	1	Stk

Positions marked with "/" are the individual items of a completion For example: Position 0370 contains a centering pin with the position /0120

2 Combinations with standardized parts

		Sachnummer Product number	Benennung (Description)		Description (Benennung)	Menge Quantity	Einheit Unit
C	0630		VERSCHL.SCHR.		SCREW PLUG	1	Stk
		0636.302.067	VERSCHL.SCHR.		SCREW PLUG	1	Stk
		0634.801.249	DICHTRING	A 26 X 31	SEALING RING	1	Stk

The parts list shows the components included in the combination of standardized parts

3 Depiction of position/item number on the figure and in the parts list

01.620 - on the figure 01 relates to the assembly in which the position is included. Due to program-related reasons, it is shown on the figure.

0620 - in the parts list

Pos.	Sachnummer Product number	Benennung (Description)	Technische Info Technical info	Description (Benennung)	Menge Quantity	Einheit Unit
0620	0732.040.736	DRUCKFEDER		COMPRESSION SPRING	1	Stk

(4) *-Positions

Positions marked with an * are optional i.e. inclusion in the parts list is not mandatory. The following note is shown on the figure

je nach Stücklistenausführung depending on spec. number suivant la nomenclature secondo la distina base

(5) Parts, dotted display

Parts with dotted display on the figure are only used for orientation of other parts

Technical Cover

Page 1 from 2



Pos.	Information	Amendment number
	CUSTOMER: JOHN DEERE	
	VEHICLE DESIGNATION: SKIDDER 848J	
	PRODUCT DESCRIPTION: ZF CPOWER	
	VS PRODUKT FREIGABE CP	
	TRANSMISSION TYPE: CP 230	
	DROP CENTER DISTANCE: 540 MM	
	VEHICLE: SKIDDER	
	RANGE 1: 0 - 0,487 (N_OUT / N_IN)	
	RANGE 2: 0,444 - 1,891(N_OUT / N_IN)	
	DISPLACEMENT: PUMP 160 CCM / MOTOR 160 CCM	
	INPUT FLANGE: MECH 6 C	
	OUTPUT HYDROSTAT SIDE: WITHOUT AXLE DISCONNECT	
	OUTPUT FORDING ABILITY: YES	
	OUTPUT FLANGE HS SIDE: MECH 7 C	
	OUTPUT PTO SIDE: WITHOUT PARKING BRAKE	
	OUTPUT FLANGE PTO SIDE: MECH 8,5 C	
	POWER TAKE OFF 1: WITH	
	FLANGE: SAE C 2 HOLE	
	DRIVER / PROFILE: SAE C 12/24 DP 14 T	
	RATIO PTO 1: 0,782	
	POWER TAKE OFF 2: WITH	
	FLANGE: SAE C 2 HOLE	
	DRIVER / PROFILE: SAE C 12/24 DP 14 T	
	RATIO PTO 2: 0,709	
	OIL LEVEL GAUGE: WITHOUT	
	OIL LEVEL TUBE: WITHOUT	
	OIL DIPSTICK: WITHOUT	
	FILTER INSTALLATION: DIRECT MOUNTED	
	CONTROL UNIT: ERGOCONTROL II	
	VOLTAGE: 24 VOLT	
	EXT. PILOT PRESSURE: WITHOUT	
	EXT. PILOT PRESSURE2: WITHOUT	
	OIL TEMPERATURE SENSOR: INCLUDED, VIA CAN	

Technical Cover

Page 2 from 2



Pos.	Information	Amendment number
	PRES. DROP SWITCH: INCLUDED, VIA CAN	
	SOFTWARE FUNCTIONS: BASIC PACKAGE	
	SOFTWARE OPTIONS: NONE	
	ELECTRIC PARTS ORDER: SEPARATE ORDER	
	GEAR SELECTOR: ERGOSHIFT	
	OIL CAPACITY TRANSM.: 33	
	OIL FILLING TRANSM.: WITHOUT	
	OIL GRADE TRANSM.: OIL RELEASE BY ZF	
	PRIMER PAINT: GREEN RAL 6010	
	DOCUMENTATION GEAR BOX:	
	INSTALLATION DRAWING: 4664.682.002	
	GEARBOX DIAGRAM: 4664.700.003	
	OIL CIRCUIT DIAGRAM: 4664.700.002	
	DOCU. CONTROL UNIT:	

Assembly group overview

Page 1 from 2



Picture	Pos.	Material number	Name	Quantit y	Amend. no.	Techn. Info.
4664130004 00	120	4664.130.004	ENGINE CONNECTION	1		
4664118016 00	80	4664.118.016	HYDROSTATIC UNIT	1		
4664118402 00	85	4664.118.402	HYDROSTATIC UNIT	1		
4664101013 01	10	4664.101.013	TRANSMISSION HOUSING	1		
4664101400 00	15	4664.101.400	TRANSMISSION HOUSING	1		
4143139001 00	12	4143.139.001	TYPE PLATE	1		
4664171005 00	170	4664.171.005	COUPLING	1		
4664172005 00	180	4664.172.005	COUPLING	1		
4664175005 00	200	4664.175.005	COUPLING	1		
4664176006 00	210	4664.176.006	COUPLING	1		
4664177001 00	220	4664.177.001	MOTOR SHAFT	1		
4664123007 00	100	4664.123.007	PLANETARY DRIVE	1		
4664103006 00	20	4664.103.006	OUTPUT	1		
4664103406 00	30	4664.103.406	OUTPUT	1		
4664103407 50	50	4664.103.407	OUTPUT	1		
4664154008 00	150	4664.154.008	POWER TAKE-OFF	1		

Assembly group overview Page 2 from 2



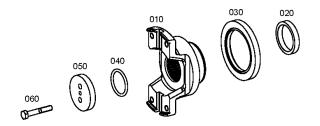
Picture	Pos.	Material number	Name	Quantit y	Amend. no.	Techn. Info.
4664155009 00	160	4664.155.009	POWER TAKE-OFF	1		
4664106010 00	60	4664.106.010	SHIFT SYSTEM	1		
4664106405 00	65	4664.106.405	SHIFT SYSTEM	1		
4664159003 00	70	4664.159.003	SHIFT SYSTEM	1		
4664122003 00	90	4664.122.003	PRESSURE OIL PUMP	1		
4664125001 00	110	4664.125.001	INDUCTIVE SENSOR	1		
4664138008 00	145	4664.138.008	FILTER	1		
4664138009 00	140	4664.138.009	FILTER	1		
4664131002 00	130	4664.131.002	FILLER NOZZLE	1		
	1	6057.012.056	TCU CP EC2B	0		
6057012045 00	270	6057.012.045	TCU CP EC2B	1		
4664298004 00	KIT	4664.298.004	REPAIR KIT	1		
4664298006 00	KIT	4664.298.006	REPAIR KIT	1		
4664298008 00	KIT	4664.298.008	REPAIR KIT	1		
4664298012 00	KIT	4664.298.012	REPAIR KIT	1		
4664298013 00	KIT	4664.298.013	WIRING HARNESS	1		
4664298018 00	KIT	4664.298.018	REPAIR KIT	1		

Page 1 from 1

Material number: 4664.082.002

Picture: 466413000400



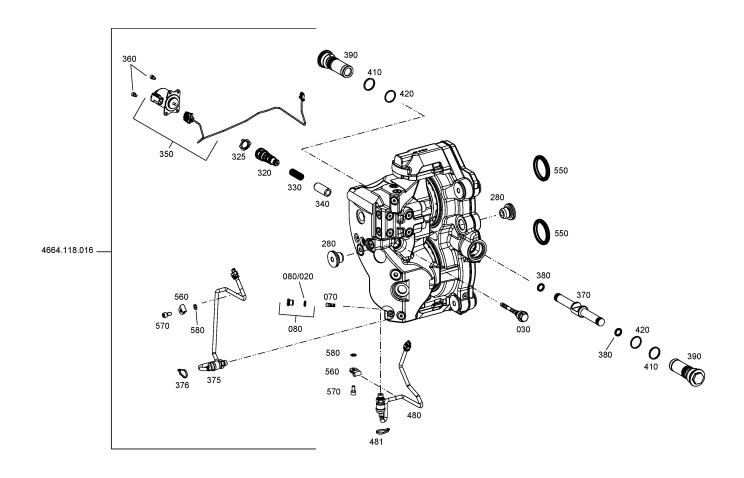


Page 1 from 2

Material number: 4664.082.002

Picture: 466411801600



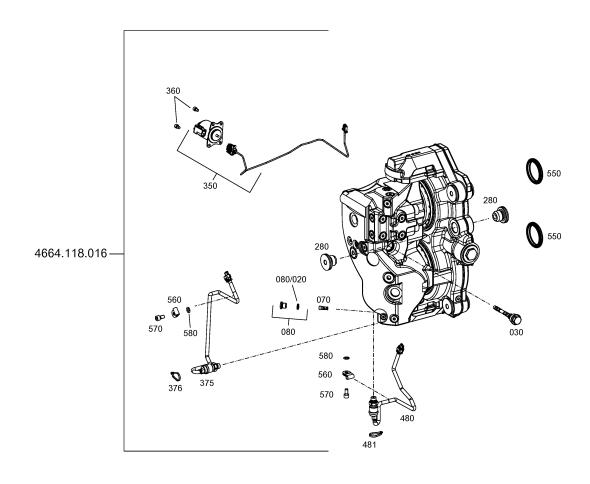


Page 2 from 2

Material number: 4664.082.002

Picture: 466411801680



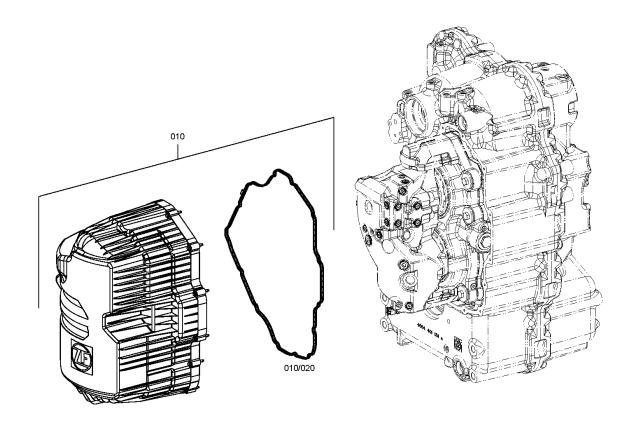


Page 1 from 1

Material number: 4664.082.002

Picture: 466411840200





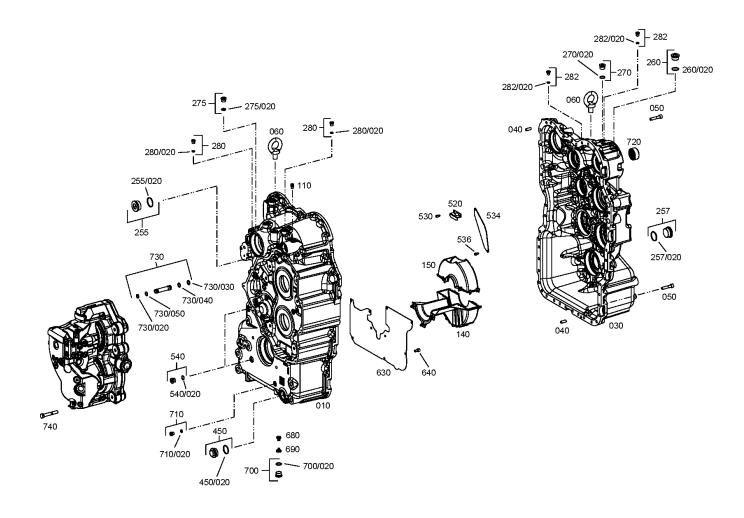
Page 1 from 4

Material number: 4664.082.002

Picture: 466410101301

Material-assembly-group-no: 4664.101.013

CP 230 /
TRANSMISSION HOUSING

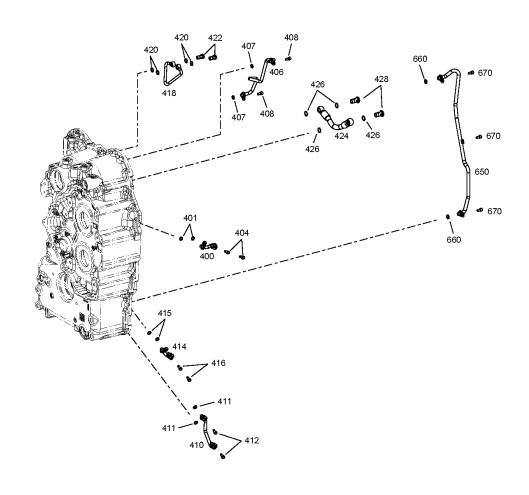


Page 2 from 4

Material number: 4664.082.002

Picture: 466410101302





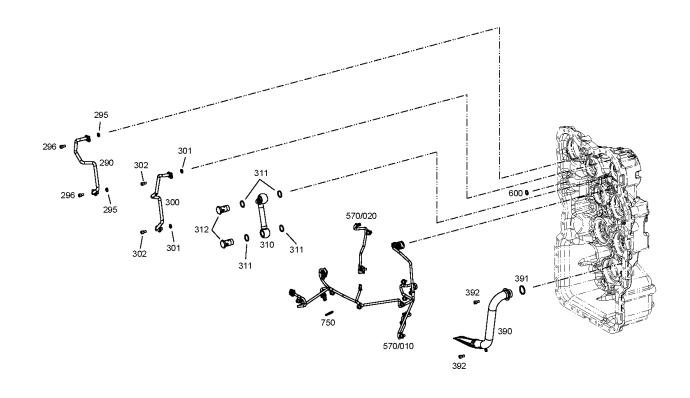
Page 3 from 4

Material number: 4664.082.002

Picture: 466410101303

Material-assembly-group-no: 4664.101.013

CP 230 / TRANSMISSION HOUSING

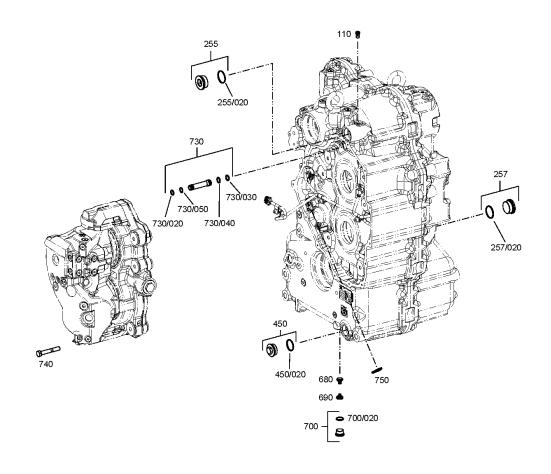


Page 4 from 4

Material number: 4664.082.002

Picture: 466410101380





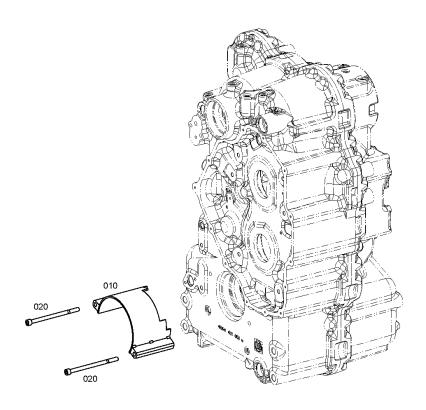
Page 1 from 1

Material number: 4664.082.002

Picture: 466410140000

Material-assembly-group-no: 4664.101.400

CP 230 / TRANSMISSION HOUSING



Page 1 from 1

Material number: 4664.082.002

Picture: 414313900100



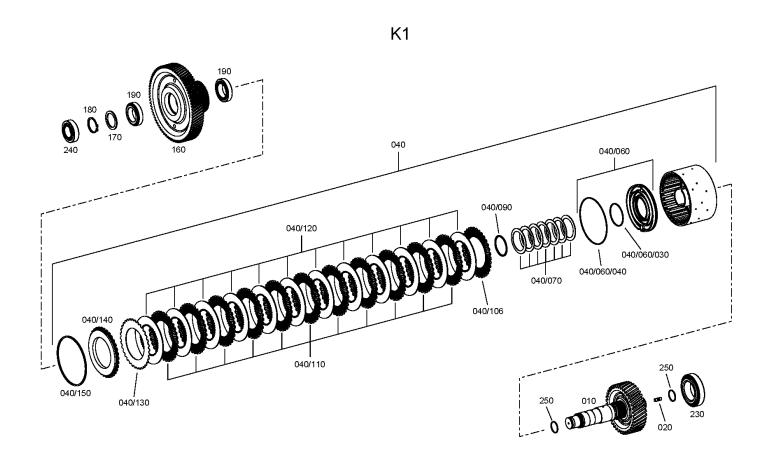


Page 1 from 2

Material number: 4664.082.002

Picture: 466417100500





Page 2 from 2

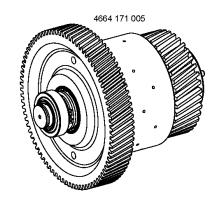
Material number: 4664.082.002

Picture: 466417100584

Material-assembly-group-no: 4664.171.005



K1

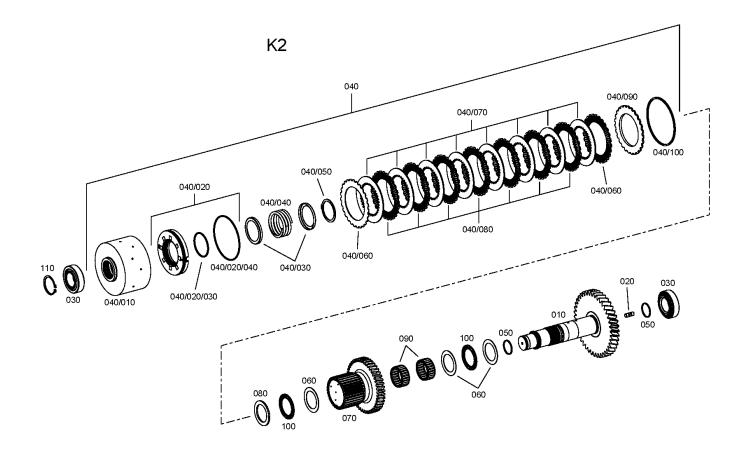


Page 1 from 2

Material number: 4664.082.002

Picture: 466417200500





Page 2 from 2

Material number: 4664.082.002

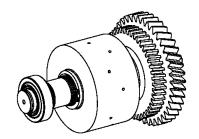
Picture: 466417200584

Material-assembly-group-no: 4664.172.005



K2

4664 172 005

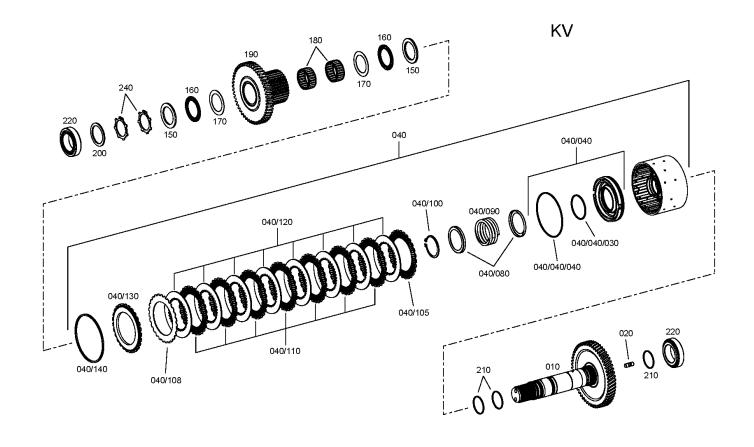


Page 1 from 2

Material number: 4664.082.002

Picture: 466417500500





Page 2 from 2

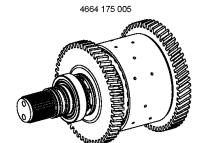
Material number: 4664.082.002

Picture: 466417500584

Material-assembly-group-no: 4664.175.005



ΚV

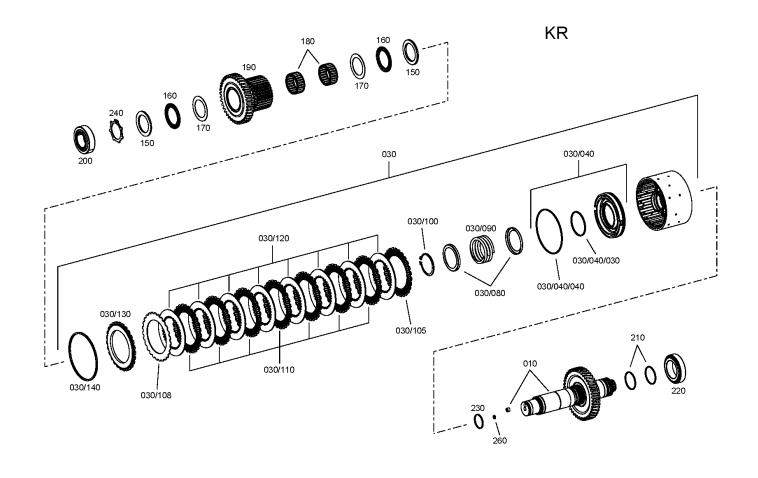


Page 1 from 2

Material number: 4664.082.002

Picture: 466417600600





Page 2 from 2

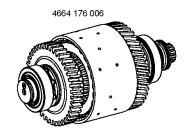
Material number: 4664.082.002

Picture: 466417600684

Material-assembly-group-no: 4664.176.006



KR

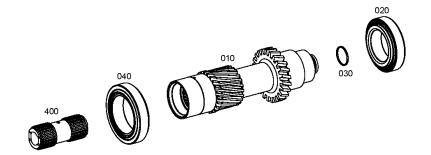


Page 1 from 2

Material number: 4664.082.002

Picture: 466417700100



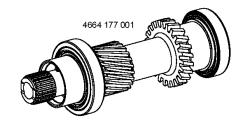


Page 2 from 2

Material number: 4664.082.002

Picture: 466417700184



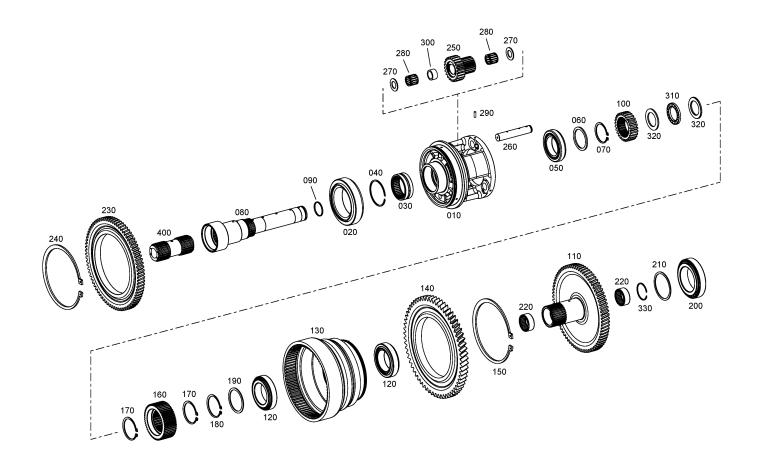


Page 1 from 2

Material number: 4664.082.002

Picture: 466412300700



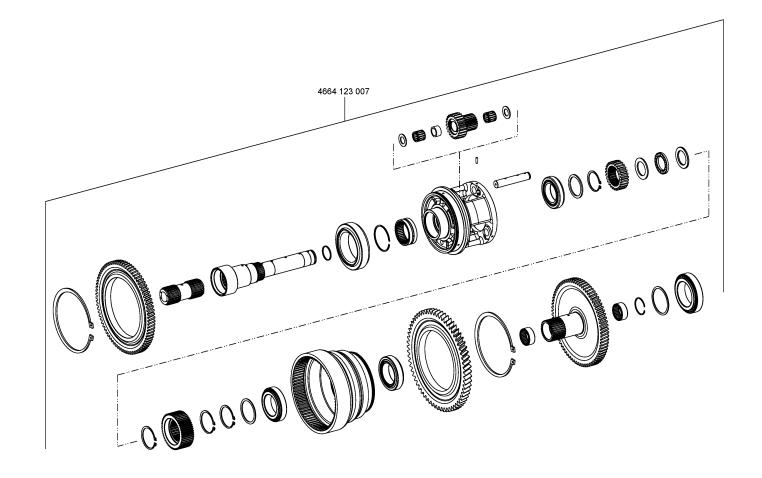


Page 2 from 2

Material number: 4664.082.002

Picture: 466412300784



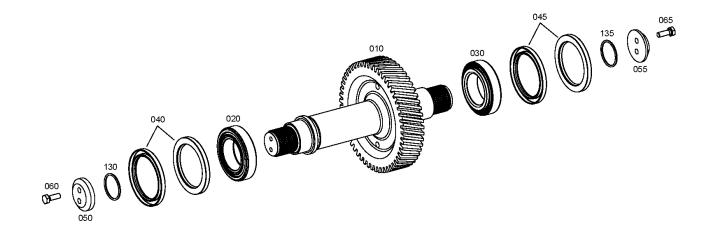


Page 1 from 2

Material number: 4664.082.002

Picture: 466410300600



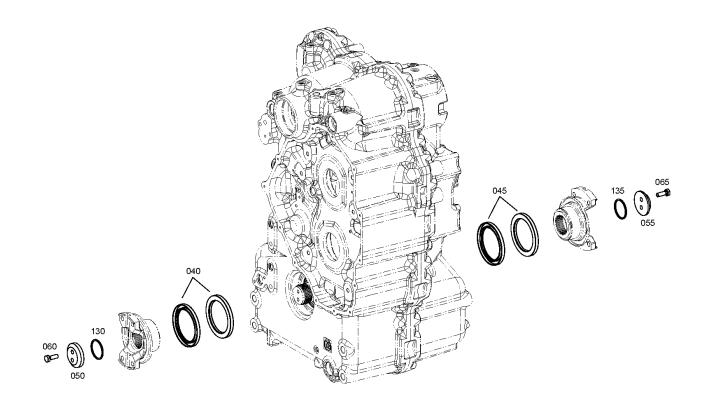


Page 2 from 2

Material number: 4664.082.002

Picture: 466410300680



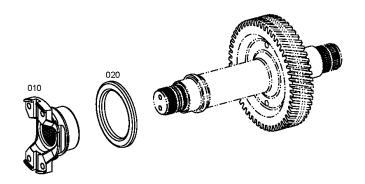


Page 1 from 1

Material number: 4664.082.002

Picture: 466410340600



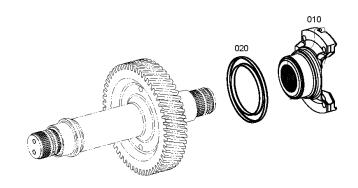


Page 1 from 1

Material number: 4664.082.002

Picture: 466410340750



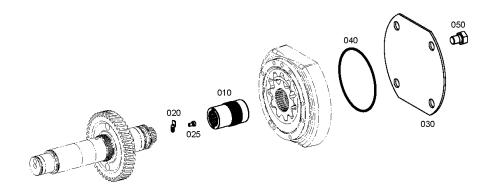


Page 1 from 1

Material number: 4664.082.002

Picture: 466415400800



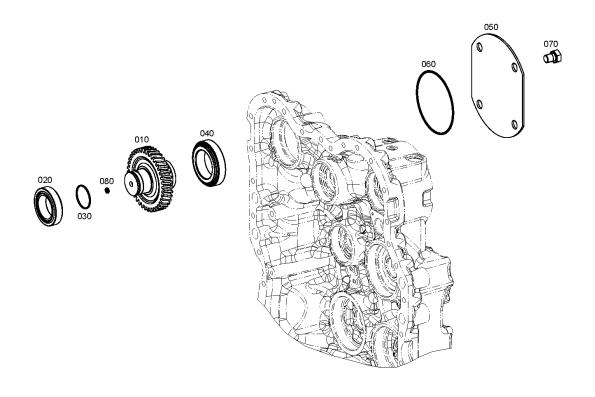


Page 1 from 3

Material number: 4664.082.002

Picture: 466415500900



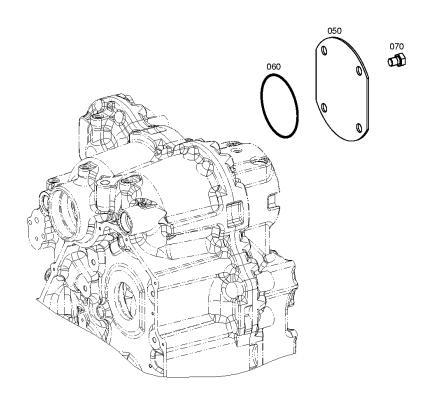


Page 2 from 3

Material number: 4664.082.002

Picture: 466415500980



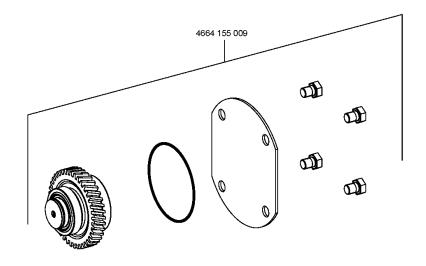


Page 3 from 3

Material number: 4664.082.002

Picture: 466415500984



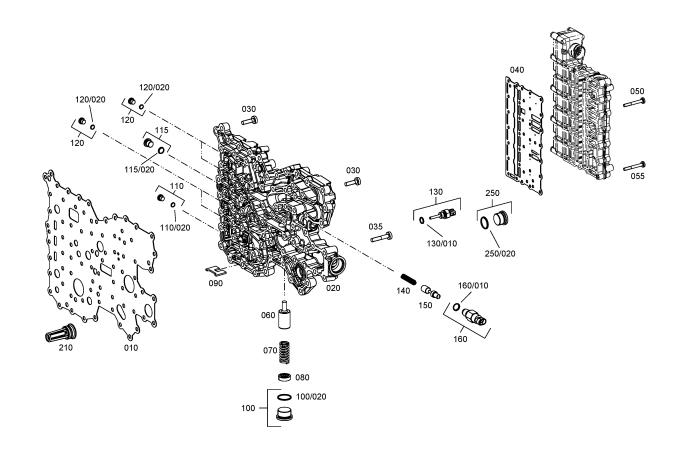


Page 1 from 2

Material number: 4664.082.002

Picture: 466410601000



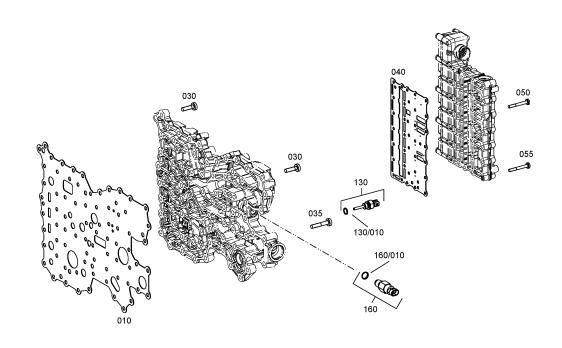


Page 2 from 2

Material number: 4664.082.002

Picture: 466410601080



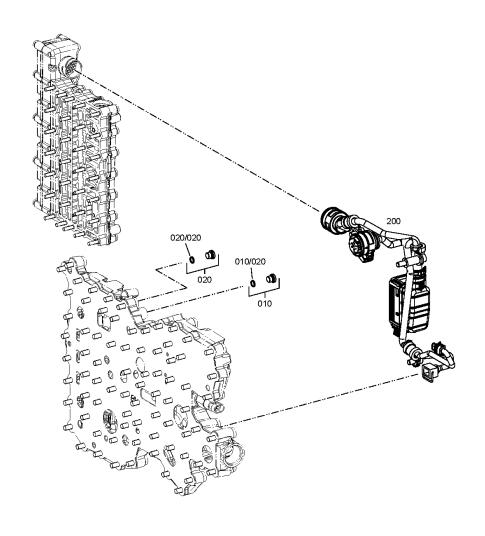


Page 1 from 2

Material number: 4664.082.002

Picture: 466410640500



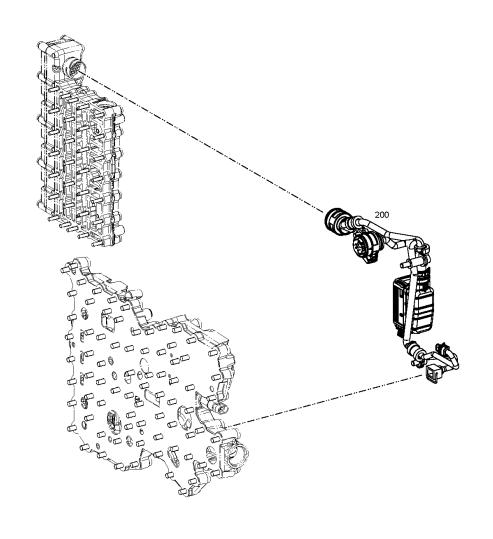


Page 2 from 2

Material number: 4664.082.002

Picture: 466410640580



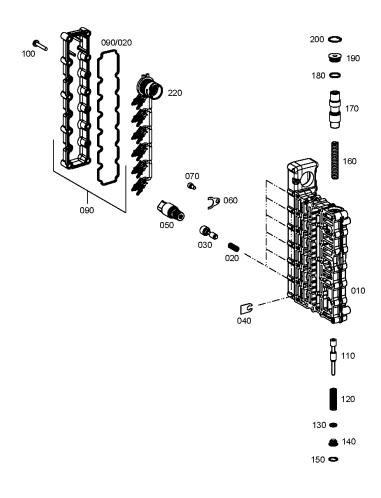


Page 1 from 2

Material number: 4664.082.002

Picture: 466415900300



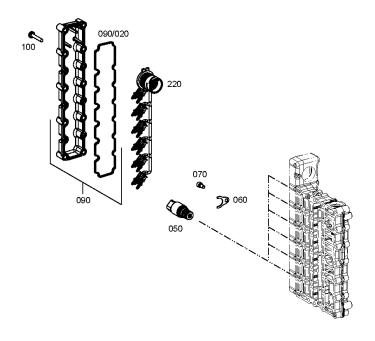


Page 2 from 2

Material number: 4664.082.002

Picture: 466415900380



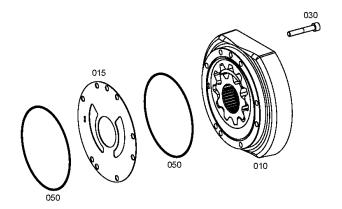


Page 1 from 1

Material number: 4664.082.002

Picture: 466412200300



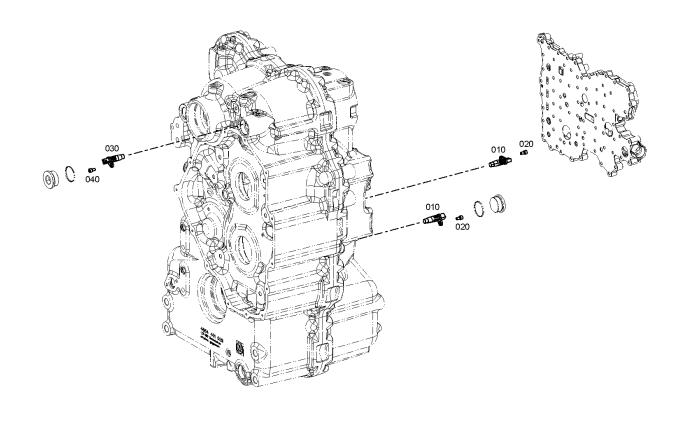


Page 1 from 1

Material number: 4664.082.002

Picture: 466412500100



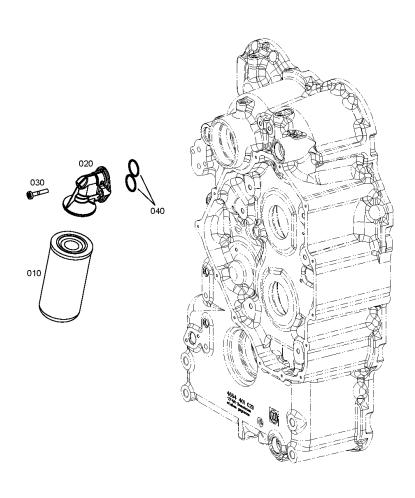


Page 1 from 1

Material number: 4664.082.002

Picture: 466413800800



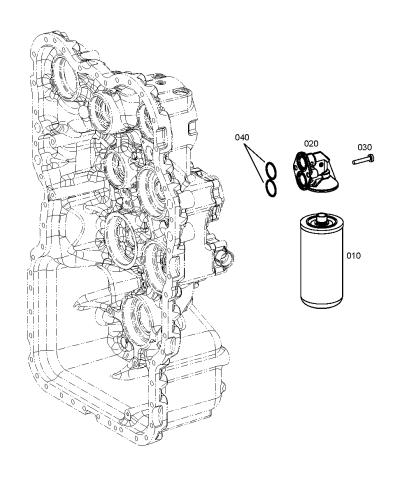


Page 1 from 1

Material number: 4664.082.002

Picture: 466413800900



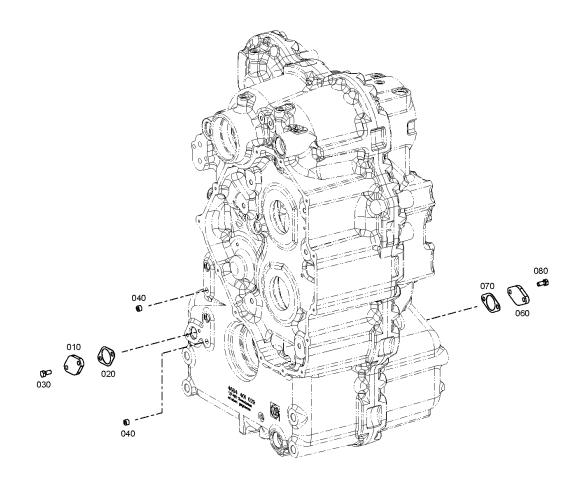


Page 1 from 2

Material number: 4664.082.002

Picture: 466413100200



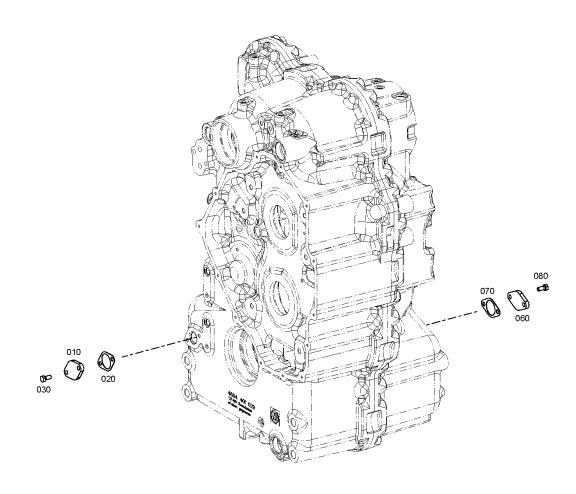


Page 2 from 2

Material number: 4664.082.002

Picture: 466413100280





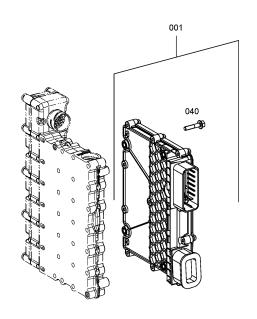
Page 1 from 1

Material number: 4664.082.002

Picture: 605701204500

Material-assembly-group-no: 6057.012.045



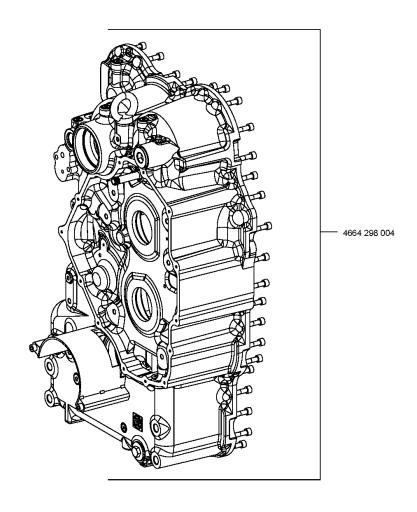


Page 1 from 1

Material number: 4664.082.002

Picture: 466429800400



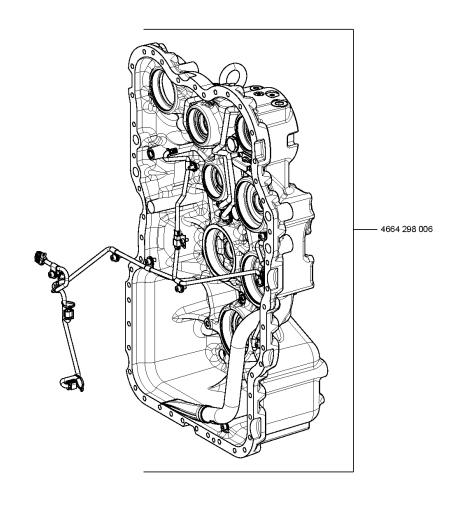


Page 1 from 1

Material number: 4664.082.002

Picture: 466429800600



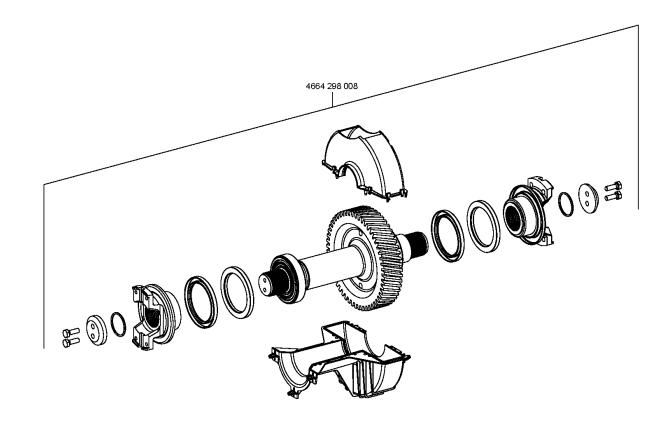


Page 1 from 1

Material number: 4664.082.002

Picture: 466429800800



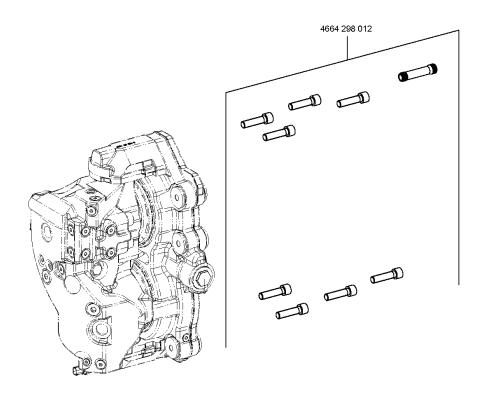


Page 1 from 1

Material number: 4664.082.002

Picture: 466429801200



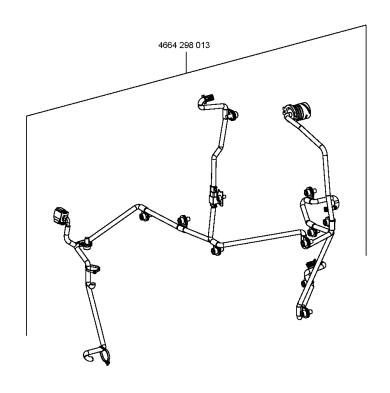


Page 1 from 1

Material number: 4664.082.002

Picture: 466429801300





Page 1 from 1

Material number: 4664.082.002

Picture: 466429801800



