

Spare Parts Catalog GK10 Material number: 4699.801.065 Current date: 04.08.2023

ZF Friedrichshafen AG Hauptverwaltung 80038 Friedrichshafen Deutschland Telefon: +49 7541 77-0 Telefax: +49 7541 77-908000 zuständiges Werk: www.zf.com Passau

Notes relating to the spare parts catalog

Setup of the spare parts catalog

- Cover sheet

- Tecnical Cover (only in SDM print)

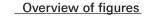
Overview of figures

- Figure

- Associated parts list

- Next figure
- Associated parts list
- ...

Figure and parts list



Bildtafel Figure	Sachnummer Product number	Benennung (Description)	Technische Info Technical info	Description (Benennung)	Menge Quantity	Einheit Unit
068.08.17	1316.170.001	AUSLEGER	WL	SHIFT TURRET	1	Stk
068.08.06	1316.170.031	DECKEL	WL*H-H *VM	COVER	1	Stk
0680814	1316.170.808	DECKEL	WL*AUSL+GEH*H-H*HF160N	COVER	1	Stk
08	1316.170.441	ANSCHLUSSTEILE	WL*NG-VORB*RG-SCHL*168N *BAJONETT	CONNECTING PARTS	1	Stk

The "gap" indicates that there is no separate graphics panel (poster) for this assembly The parts of this assembly are shown with the same mid-section number on the figure

(1) <u>Positions and subpositions</u>

	Sachnummer Product number	Benennung (Description)		Description (Benennung)	Menge Quantity	Einheit Unit		
0370	1315.201.054	RUECKLAUFBOLZEN	KPL.16S151*SG*L= 79	REV.IDLER SHAFT	1	Stk		
/0120	0631.329.293	SPANNSTIFT		SLOT. PIN	1	Stk		

Positions marked with "/" are the individual items of a completion

For example: Position 0370 contains a centering pin with the position /0120

(2) <u>Combinations with standardized parts</u>

Pos.	Sachnummer Product number	Benennung (Description)	Technische Info Technical info	Description (Benennung)	Menge Quantity	Einheit Unit
0630		VERSCHL.SCHR.		SCREW PLUG	1	Stk
	0636.302.067	VERSCHL.SCHR.		SCREW PLUG	1	Stk
	0634.801.249	DICHTRING	A 26 X 31	SEALING RING	1	Stk

The parts list shows the components included in the combination of standardized parts

3 Depiction of position/item number on the figure and in the parts list

01.620 - on the figure 01 relates to the assembly in which the position is included. Due to program-related reasons, it is shown on the figure.

0620 - in the parts list

P	os.	Sachnummer Product number	Benennung (Description)	Technische Info Technical info	Description (Benennung)	Menge Quantity	Einheit Unit
0	620	0732.040.736	DRUCKFEDER		COMPRESSION SPRING	1	Stk

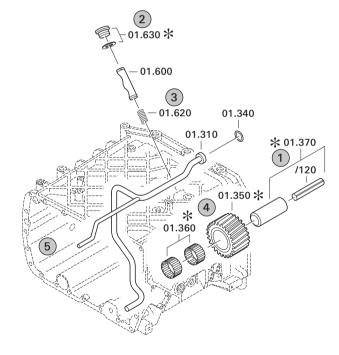
4 <u>*-Positions</u>

Positions marked with an * are optional i.e. inclusion in the parts list is not mandatory. The following note is shown on the figure

	je nach Stücklistenausführung
*	depending on spec. number
T	suivant la nomenclature
	secondo la distina base

(5) Parts, dotted display

Parts with dotted display on the figure are only used for orientation of other parts





Assembly group overview Page 1 from 1

Material number: 4699.801.065

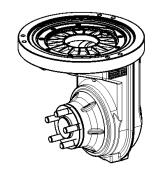


Picture	Pos.	Material number	Name	Quantit y	Amend. no.	Techn. Info.
4699001081 00	20	4699.001.081	GK10	1		
4699171007 00	30	4699.171.007	WHEEL	1		
4699199035 00	50	4699.199.035	LOOSE PARTS	1		

Page 1 from 1

Material number: 4699.801.065 Picture: 469900108100 Material-assembly-group-no: 4699.001.081

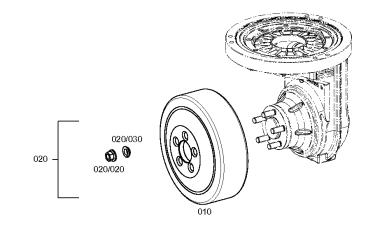




Page 1 from 1

Material number: 4699.801.065 Picture: 469917100700 Material-assembly-group-no: 4699.171.007

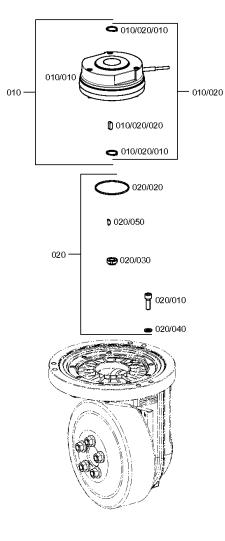




Page 1 from 1

Material number: 4699.801.065 Picture: 469919903500 Material-assembly-group-no: 4699.199.035

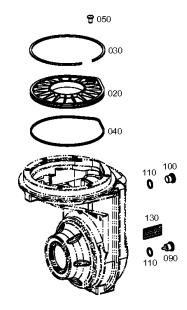




Page 1 from 1

Material number: 4699.001.081 Picture: 469910108000 Material-assembly-group-no: 4699.101.080



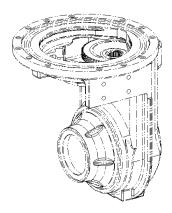


Page 1 from 1

Material number: 4699.001.081 Picture: 469910215300 Material-assembly-group-no: 4699.102.153



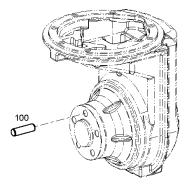




Page 1 from 1

Material number: 4699.001.081 Picture: 469910306300 Material-assembly-group-no: 4699.103.063





Page 1 from 1

Material number: 4699.001.081 Picture: 469910503100 Material-assembly-group-no: 4699.105.031





