

Spare Parts Catalog GK10

Material number: 4699.801.144

Current date: 30.05.2023

ZF Friedrichshafen AG Hauptverwaltung 80038 Friedrichshafen Deutschland

Telefon: +49 7541 77-0

Telefax: +49 7541 77-908000 zuständiges Werk:

www.zf.com Passau

Notes relating to the spare parts catalog

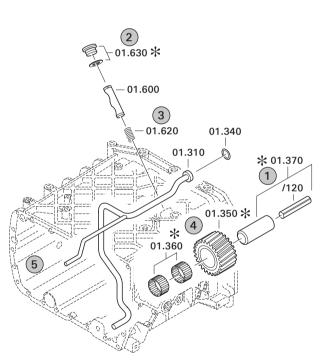


Setup of the spare parts catalog

- Cover sheet
- Tecnical Cover (only in SDM print)
- Overview of figures
- Figure
- Associated parts list
- Next figure
- Associated parts list

- ..

Figure and parts list



Overview of figures

Bildtafel Figure			Technische Info Technical info	Description (Benennung)	Menge Quantity	Einheit Unit
068.08.17	1316.170.001	AUSLEGER	WL	SHIFT TURRET	1	Stk
068.08.06	1316.170.031	DECKEL	WL*H-H *VM	COVER	1	Stk
0680814	1316.170.808	DECKEL	WL*AUSL+GEH*H-H*HF160N	COVER	1	Stk
08	1316.170.441	ANSCHLUSSTEILE	WL*NG-VORB*RG-SCHL*168N *BAJONETT	CONNECTING PARTS	1	Stk

The "gap" indicates that there is no separate graphics panel (poster) for this assembly The parts of this assembly are shown with the same mid-section number on the figure

1 Positions and subpositions

Pos.	Sachnummer Product number	Benennung (Description)		Description (Benennung)	Menge Quantity	Einheit Unit
0370	1315.201.054	RUECKLAUFBOLZEN	KPL.16S151*SG*L= 79	REV.IDLER SHAFT	1	Stk
/0120	0631.329.293	SPANNSTIFT		SLOT. PIN	1	Stk

Positions marked with "/" are the individual items of a completion For example: Position 0370 contains a centering pin with the position /0120

2 Combinations with standardized parts

		Sachnummer Product number	Benennung (Description)		Description (Benennung)	Menge Quantity	Einheit Unit
C	0630		VERSCHL.SCHR.		SCREW PLUG	1	Stk
		0636.302.067	VERSCHL.SCHR.		SCREW PLUG	1	Stk
		0634.801.249	DICHTRING	A 26 X 31	SEALING RING	1	Stk

The parts list shows the components included in the combination of standardized parts

3 Depiction of position/item number on the figure and in the parts list

01.620 - on the figure 01 relates to the assembly in which the position is included. Due to program-related reasons, it is shown on the figure.

0620 - in the parts list

Pos.	Sachnummer Product number	Benennung (Description)	Description (Benennung)	Menge Quantity	Einheit Unit
0620	0732.040.736	DRUCKFEDER	COMPRESSION SPRING	1	Stk

(4) *-Positions

Positions marked with an * are optional i.e. inclusion in the parts list is not mandatory. The following note is shown on the figure

je nach Stücklistenausführung depending on spec. number suivant la nomenclature secondo la distina base

(5) Parts, dotted display

Parts with dotted display on the figure are only used for orientation of other parts

Assembly group overview

Page 1 from 1

Material number: 4699.801.144



Picture	Pos.	Material number	Name	Quantit y	Amend. no.	Techn. Info.
	20	4699.001.144	GK10	1		
4699172052 00	50	4699.172.052	STEERING PARTS	1		
4699170121 00	30	4699.170.121	MOTOR	1		
4699109069 00	40	4699.109.069	BRAKE	1		

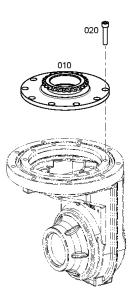
Page 1 from 1

Material number: 4699.801.144

Picture: 469917205200

Material-assembly-group-no: 4699.172.052





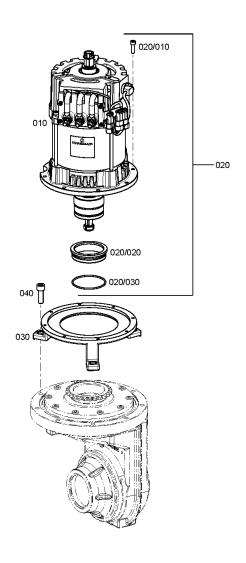
Page 1 from 1

Material number: 4699.801.144

Picture: 469917012100

Material-assembly-group-no: 4699.170.121





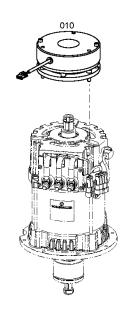
Page 1 from 1

Material number: 4699.801.144

Picture: 469910906900

Material-assembly-group-no: 4699.109.069





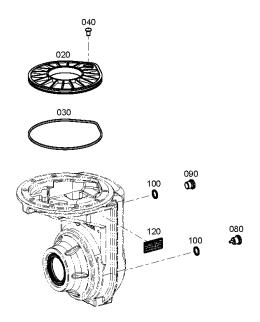
Page 1 from 1

Material number: 4699.001.144

Picture: 469910110500

Material-assembly-group-no: 4699.101.105





Page 1 from 1

Material number: 4699.001.144

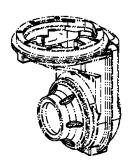
Picture: 446910208300

Material-assembly-group-no: 4699.102.083





010



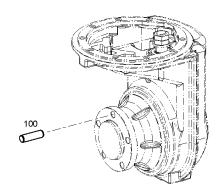
Page 1 from 1

Material number: 4699.001.144

Picture: 469910306800

Material-assembly-group-no: 4699.103.068





Page 1 from 1

Material number: 4699.001.144

Picture: 469910504000

Material-assembly-group-no: 4699.105.040



