

16.06.2021

# Spare Parts Catalog GK25LD

Material number: 4699.804.001

Current date: 16.06.2021

ZF Friedrichshafen AG Hauptverwaltung 80038 Friedrichshafen Deutschland

Telefon: +49 7541 77-0

Telefax: +49 7541 77-908000 zuständiges Werk:

www.zf.com Passau

# Notes relating to the spare parts catalog

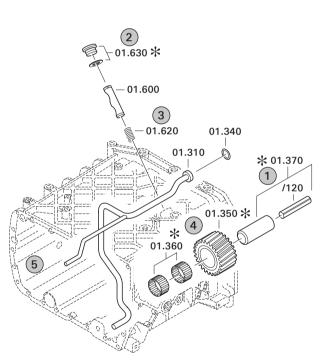


#### Setup of the spare parts catalog

- Cover sheet
- Tecnical Cover (only in SDM print)
- Overview of figures
- Figure
- Associated parts list
- Next figure
- Associated parts list

- ..

#### Figure and parts list



#### Overview of figures

Bildtafel Figure	Sachnummer Product number	Benennung (Description)	Technische Info Technical info	Description (Benennung)	Menge Quantity	Einheit Unit
068.08.17	1316.170.001	AUSLEGER	WL	SHIFT TURRET	1	Stk
068.08.06	1316.170.031	DECKEL	WL*H-H *VM	COVER	1	Stk
0680814	1316.170.808	DECKEL	WL*AUSL+GEH*H-H*HF160N	COVER	1	Stk
08	1316.170.441	ANSCHLUSSTEILE	WL*NG-VORB*RG-SCHL*168N *BAJONETT	CONNECTING PARTS	1	Stk

The "gap" indicates that there is no separate graphics panel (poster) for this assembly The parts of this assembly are shown with the same mid-section number on the figure

#### 1) Positions and subpositions

Pos.	Sachnummer Product number	Benennung (Description)		Description (Benennung)	Menge Quantity	Einheit Unit
0370	1315.201.054	RUECKLAUFBOLZEN	KPL.16S151*SG*L= 79	REV.IDLER SHAFT	1	Stk
/0120	0631.329.293	SPANNSTIFT		SLOT. PIN	1	Stk

Positions marked with "/" are the individual items of a completion For example: Position 0370 contains a centering pin with the position /0120

#### 2 Combinations with standardized parts

	Sachnummer Product number	Benennung (Description)		Description (Benennung)	Menge Quantity	Einheit Unit
0630		VERSCHL.SCHR.		SCREW PLUG	1	Stk
	0636.302.067	VERSCHL.SCHR.		SCREW PLUG	1	Stk
	0634.801.249	DICHTRING	A 26 X 31	SEALING RING	1	Stk

The parts list shows the components included in the combination of standardized parts

#### 3 Depiction of position/item number on the figure and in the parts list

01.620 - on the figure 01 relates to the assembly in which the position is included. Due to program-related reasons, it is shown on the figure.

#### 0620 - in the parts list

Pos.	Sachnummer Product number	Benennung (Description)	Description (Benennung)	Menge Quantity	Einheit Unit
0620	0732.040.736	DRUCKFEDER	COMPRESSION SPRING	1	Stk

#### 4 <u>\*-Positions</u>

Positions marked with an \* are optional i.e. inclusion in the parts list is not mandatory. The following note is shown on the figure

je nach Stücklistenausführung depending on spec. number suivant la nomenclature secondo la distina base

#### 5) Parts, dotted display

Parts with dotted display on the figure are only used for orientation of other parts

# Assembly group overview

Page 1 from 1

Material number: 4699.804.001



Graphics	Pos.	Material number	Name	Quantit y	Amend. no.	Techn. Info.
4699004001 00	20	4699.004.001	GK25LD	1		
0000460697 00	30	0000.460.697	CHAIN TENSIONER	1		

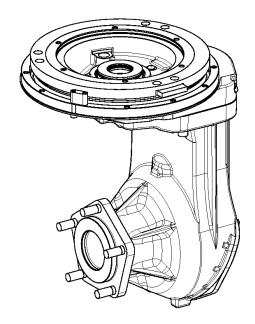
Page 1 from 1

Material number: 4699.804.001

Plant: 469900400100

Material-assembly-group-no: 4699.004.001





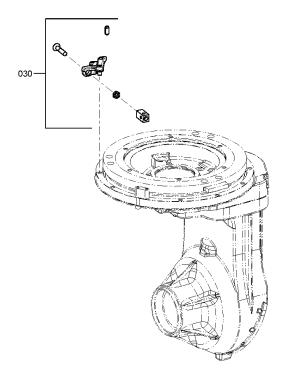
Page 1 from 1

Material number: 4699.804.001

Plant: 000046069700

Material-assembly-group-no: 0000.460.697





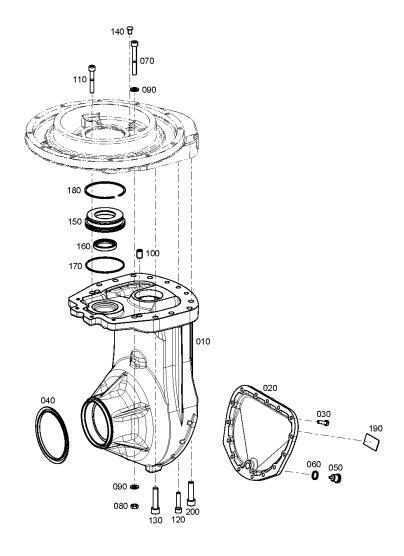
Page 1 from 1

Material number: 4699.004.001

Plant: 469910100200

Material-assembly-group-no: 4699.101.002





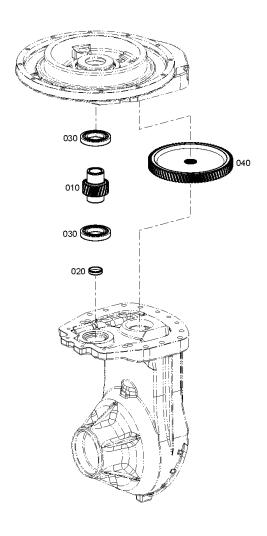
Page 1 from 1

Material number: 4699.004.001

Plant: 469910200400

Material-assembly-group-no: 4699.102.004





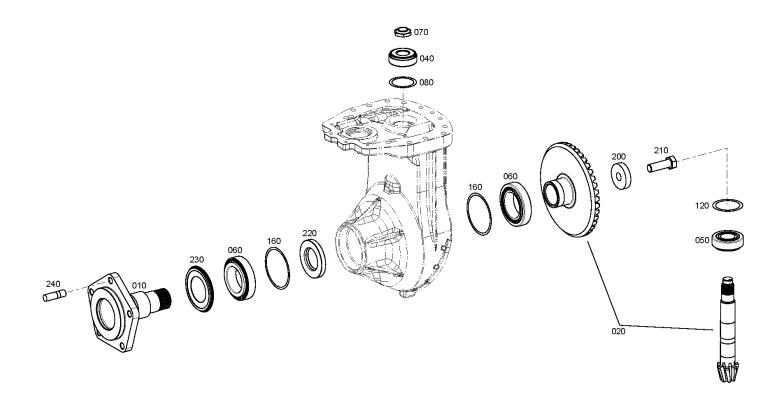
Page 1 from 1

Material number: 4699.004.001

Plant: 469910300200

Material-assembly-group-no: 4699.103.002





Page 1 from 1

Material number: 4699.004.001

Plant: 469910500200

Material-assembly-group-no: 4699.105.002



