

Spare Parts Catalog GP25

Material number: 4699.825.082

Current date: 09.11.2016

ZF Friedrichshafen AG Hauptverwaltung 80038 Friedrichshafen Deutschland

Telefon: +49 7541 77-0

Telefax: +49 7541 77-908000 zuständiges Werk:

www.zf.com Passau

Notes relating to the spare parts catalog

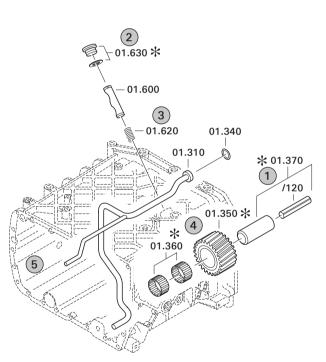


Setup of the spare parts catalog

- Cover sheet
- Tecnical Cover (only in SDM print)
- Overview of figures
- Figure
- Associated parts list
- Next figure
- Associated parts list

- ..

Figure and parts list



Overview of figures

Bildtafel Figure	Sachnummer Product number	Benennung (Description)	Technische Info Technical info	Description (Benennung)	Menge Quantity	Einheit Unit
068.08.17	1316.170.001	AUSLEGER	WL	SHIFT TURRET	1	Stk
068.08.06	1316.170.031	DECKEL	WL*H-H *VM	COVER	1	Stk
0680814	1316.170.808	DECKEL	WL*AUSL+GEH*H-H*HF160N	COVER	1	Stk
08	1316.170.441	ANSCHLUSSTEILE	WL*NG-VORB*RG-SCHL*168N *BAJONETT	CONNECTING PARTS	1	Stk

The "gap" indicates that there is no separate graphics panel (poster) for this assembly The parts of this assembly are shown with the same mid-section number on the figure

1 Positions and subpositions

Pos.	Sachnummer Product number	Benennung (Description)		Description (Benennung)	Menge Quantity	Einheit Unit
0370	1315.201.054	RUECKLAUFBOLZEN	KPL.16S151*SG*L= 79	REV.IDLER SHAFT	1	Stk
/0120	0631.329.293	SPANNSTIFT		SLOT. PIN	1	Stk

Positions marked with "/" are the individual items of a completion For example: Position 0370 contains a centering pin with the position /0120

2 Combinations with standardized parts

	Sachnummer Product number	Benennung (Description)		Description (Benennung)	Menge Quantity	Einheit Unit
0630		VERSCHL.SCHR.		SCREW PLUG	1	Stk
	0636.302.067	VERSCHL.SCHR.		SCREW PLUG	1	Stk
	0634.801.249	DICHTRING	A 26 X 31	SEALING RING	1	Stk

The parts list shows the components included in the combination of standardized parts

3 Depiction of position/item number on the figure and in the parts list

01.620 - on the figure 01 relates to the assembly in which the position is included. Due to program-related reasons, it is shown on the figure.

0620 - in the parts list

Pos.	Sachnummer Product number	Benennung (Description)	Technische Info Technical info	Description (Benennung)	Menge Quantity	Einheit Unit
0620	0732.040.736	DRUCKFEDER		COMPRESSION SPRING	1	Stk

4 *-Positions

Positions marked with an * are optional i.e. inclusion in the parts list is not mandatory. The following note is shown on the figure

je nach Stücklistenausführung depending on spec. number suivant la nomenclature secondo la distina base

5) Parts, dotted display

Parts with dotted display on the figure are only used for orientation of other parts

Assembly group overview

Page 1 from 1

Material number: 4699.825.082



Picture	Pos.	Material number	Name	Quantit y	Amend. no.	Techn. Info.
	20	4699.025.063	GP25	1		

Assembly group overview

Page 1 from 1

Material number: 4699.025.063



Picture	Pos.	Material number	Name	Quantit y	Amend. no.	Techn. Info.
4699101070 50	10	4699.101.070	HOUSING	1		
4699102130 50	20	4699.102.130	INPUT	1		
4699103043 00	30	4699.103.043	OUTPUT	1		
4699109062 00	40	4699.109.062	BRAKE PARTS	1		

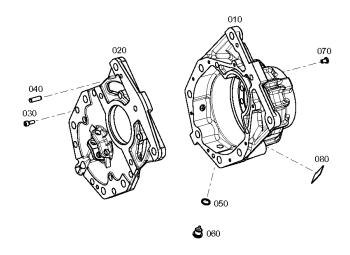
Page 1 from 1

Material number: 4699.025.063

Picture: 469910107050

Material-assembly-group-no: 4699.101.070





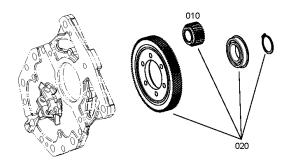
Page 1 from 1

Material number: 4699.025.063

Picture: 469910213050

Material-assembly-group-no: 4699.102.130





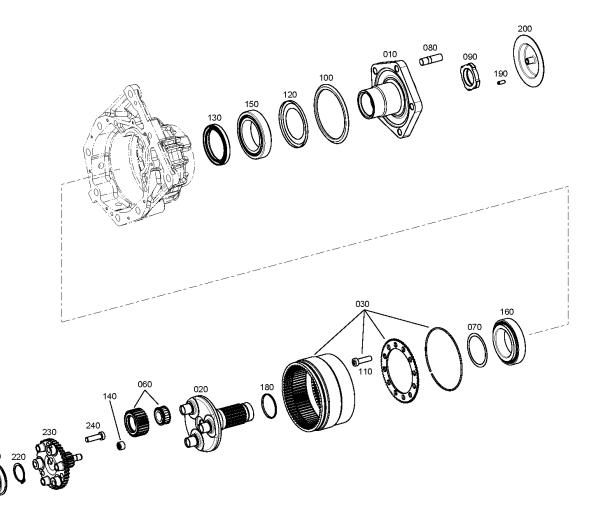
Page 1 from 1

Material number: 4699.025.063

Picture: 469910304300

Material-assembly-group-no: 4699.103.043





Page 1 from 1

Material number: 4699.025.063

Picture: 469910906200

Material-assembly-group-no: 4699.109.062



