

Spare Parts Catalog REAR AXLE Material number: 5838.073.009 Current date: 02.05.2018

ZF Friedrichshafen AG Hauptverwaltung 80038 Friedrichshafen Deutschland Telefon: +49 7541 77-0 Telefax: +49 7541 77-908000 zuständiges Werk: www.zf.com Passau

Notes relating to the spare parts catalog

Setup of the spare parts catalog

- Cover sheet

- Tecnical Cover (only in SDM print)

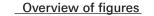
Overview of figures

- Figure

- Associated parts list

- Next figure
- Associated parts list
- ...

Figure and parts list



Bildtafel Figure	Sachnummer Product number	Benennung (Description)	Technische Info Technical info	Description (Benennung)	Menge Quantity	Einheit Unit
068.08.17	1316.170.001	AUSLEGER	WL	SHIFT TURRET	1	Stk
068.08.06	1316.170.031	DECKEL	WL*H-H *VM	COVER	1	Stk
0680814	1316.170.808	DECKEL	WL*AUSL+GEH*H-H*HF160N	COVER	1	Stk
08	1316.170.441	ANSCHLUSSTEILE	WL*NG-VORB*RG-SCHL*168N *BAJONETT	CONNECTING PARTS	1	Stk

The "gap" indicates that there is no separate graphics panel (poster) for this assembly The parts of this assembly are shown with the same mid-section number on the figure

(1) <u>Positions and subpositions</u>

	Sachnummer Product number	Benennung (Description)		Description (Benennung)	Menge Quantity	Einheit Unit
0370	1315.201.054	RUECKLAUFBOLZEN	KPL.16S151*SG*L= 79	REV.IDLER SHAFT	1	Stk
/0120	0631.329.293	SPANNSTIFT		SLOT. PIN	1	Stk

Positions marked with "/" are the individual items of a completion

For example: Position 0370 contains a centering pin with the position /0120

(2) <u>Combinations with standardized parts</u>

Pos.	Sachnummer Product number	Benennung (Description)	Technische Info Technical info	Description (Benennung)	Menge Quantity	Einheit Unit
0630		VERSCHL.SCHR.		SCREW PLUG	1	Stk
	0636.302.067	VERSCHL.SCHR.		SCREW PLUG	1	Stk
	0634.801.249	DICHTRING	A 26 X 31	SEALING RING	1	Stk

The parts list shows the components included in the combination of standardized parts

3 Depiction of position/item number on the figure and in the parts list

01.620 - on the figure 01 relates to the assembly in which the position is included. Due to program-related reasons, it is shown on the figure.

0620 - in the parts list

P	os.	Sachnummer Product number	Benennung (Description)	Technische Info Technical info	Description (Benennung)	Menge Quantity	Einheit Unit
0	620	0732.040.736	DRUCKFEDER		COMPRESSION SPRING	1	Stk

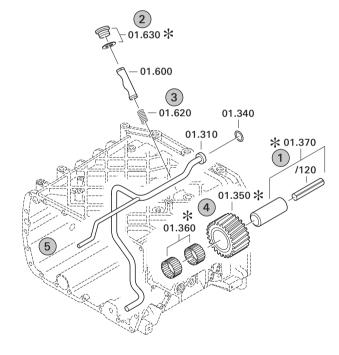
4 <u>*-Positions</u>

Positions marked with an * are optional i.e. inclusion in the parts list is not mandatory. The following note is shown on the figure

	je nach Stücklistenausführung
*	depending on spec. number
T	suivant la nomenclature
	secondo la distina base

(5) Parts, dotted display

Parts with dotted display on the figure are only used for orientation of other parts





Assembly group overview Page 1 from 1

Material number: 5838.073.009



Graphics	Pos.	Material number	Name	Quantit y	Amend. no.	Techn. Info.
5838109003 00	10	5838.109.009	DIFFERENTIAL	1		
5838110015 00	30	5838.110.015	P.T.O. SHAFT	1		
5838117001 00	50	5838.117.025	REAR AXLE HOUS.	1		
5838128002 00	80	5838.128.006	SERVICE BRAKE	1		
5838129001 00	82	5838.129.001	BRAKE SHAFT	1		
5838140012 00	110	5838.140.008	HOISTING UNIT	1		
5838138001 00	90	5838.138.001	CONTROL UNIT	1		

Material number: 5838.073.009 Plant: 583810900300 Material-assembly-group-no: 5838.109.009

Parts list Page 1 from 2

Pos.	Material number	Customer material	Name	Quantity	ME	Amend. no.	Techn. Info.	Rep kit	Alternative material
5	0750.117.075		TAPER ROLLER BEARING	2			80,000X125,000X29,000		
8	2093.209.023		DIFFERENTIAL	1					
/10	5838.300.626		DIFFERENTIAL HOUSING	1					
/20	0631.329.088		SLOTTED PIN	4			8X50		
/30	5838.300.811		THRUST WASHER	1					
/40	5838.300.721		AXLE BEVEL GEAR	1					
/50	5838.300.633		COMPENS. STUB AXLE	4					
/60	5838.300.753		THRUST WASHER	4					
/70	5838.300.754		DIFFERENTIAL BEVEL GEAR	4					
/80	5838.300.631		AXLE BEVEL GEAR	1					
/90	5838.300.818		THRUST WASHER	1					
/100	5838.300.174		DIFFERENTIAL HOUSING	1					
62	5840.303.409		OUTER CLUTCH DISK	6					
65	0501.324.834		INNER CLUTCH DISK	5			Z=41		
73	5838.300.755		PISTON	1					
80	0634.304.754		O-RING	1			165X3		
85	0634.306.285		O-RING	1			69X3		
92	5838.300.147		R-RING	1			55X2,5		
94	5838.300.148		R-RING	1			70X3		
97	2093.309.044		CROWN WHEEL	1			Z=63		
100	0636.102.703		HEXAGON SCREW	12			M12X80		
101	0630.003.050		WASHER	12					
107	5838.300.621		PINION SHAFT	2			Z=16		
116	5838.300.150		RING	2					
119	5838.300.151		SHAFT SEAL	2			65,000X100,000X22,000		
121	0634.306.268		O-RING	2			54X2,5		
138	5838.300.245		INNER GEAR RING	2					
140	0631.611.060		SET SCREW	2			M10X16		
141	0631.313.098		CYLINDRICAL PIN	2		K00640/0510	12X24		
145	0635.460.021		BALL	2			10		
160	0735.455.319		CYLINDER ROLLER BEARING	6			55,000X80,870X42,000		
165	0730.010.811		THRUST WASHER	12					
168	5838.300.247		PLANET CARRIER	2			I=8,25		



[©] All rights reserved by ZF Friedrichshafen AG, even in the event of applications for copyright. We hold all rights of disposal, such as the right to copy and disseminate. All rights reserved. 02.05.2018 For information only, not subject to the amendment service.

Parts list Page 2 from 2



Material number: 5838.073.009 Plant: 583810900300 Material-assembly-group-no: 5838.109.009

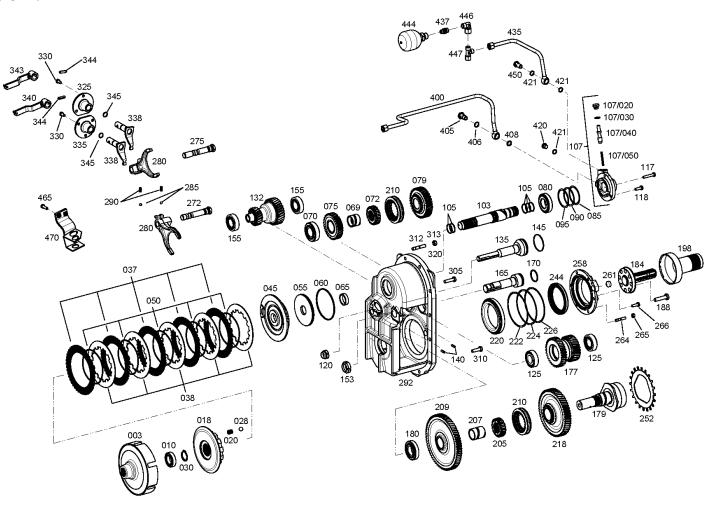
Pos.	Material number	Customer material	Name	Quantity	ME	Amend. no.	Techn. Info.	Rep kit	Alternative material
170	0630.513.098		SNAP RING	12					
174	5838.300.246		PLANETARY GEAR	6			I=8,25 Z=49		
175	0630.501.038		RETAINING RING	6			55X2		
185	0631.329.322		SLOTTED PIN	2			8X90		
191	5840.300.364		WHEEL STUD	8					
193	5838.300.340		SLOTTED NUT	1					
200	5838.200.116		AXLE SHAFT	2					
210	0750.117.814		TAPERED ROLLER BEARING	2			85,000X130,000X29,000		
215	0635.370.003		TAPERED ROLLER BEARING	2			95X145X32		
225	5841.302.031		SHAFT SEAL	2					

Plant

Page 1 from 1



Material number: 5838.073.009 Plant: 583811001500 Material-assembly-group-no: 5838.110.015

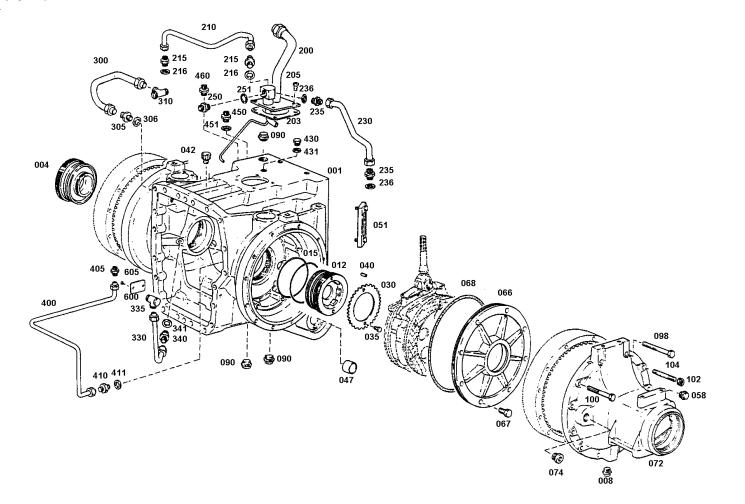


Plant

Page 1 from 1

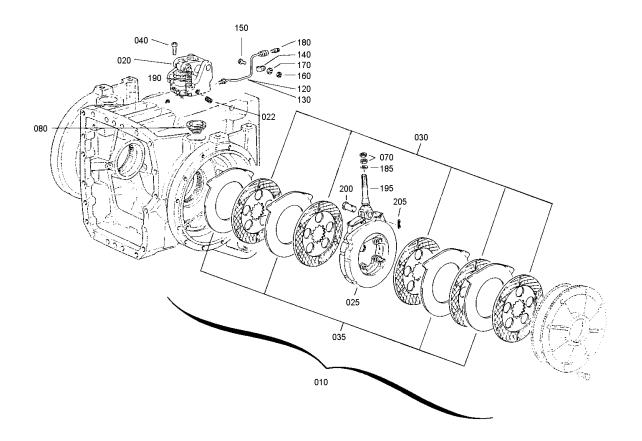
Material number: 5838.073.009 Plant: 583811700100 Material-assembly-group-no: 5838.117.025





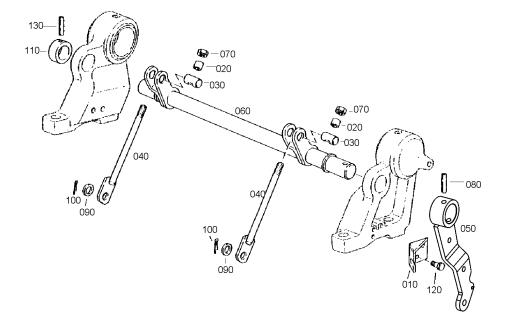
Material number: 5838.073.009 Plant: 583812800200 Material-assembly-group-no: 5838.128.006





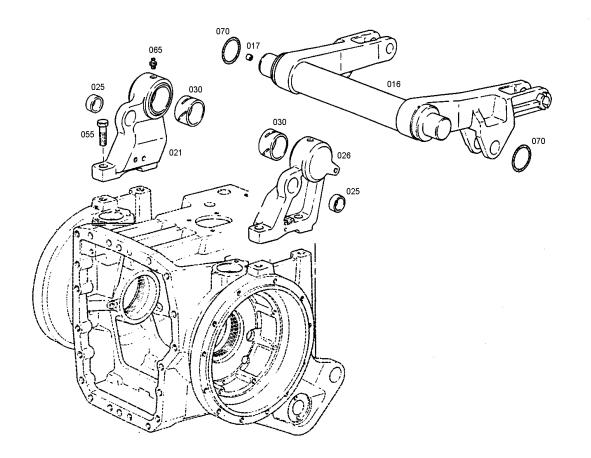
Material number: 5838.073.009 Plant: 583812900100 Material-assembly-group-no: 5838.129.001





Material number: 5838.073.009 Plant: 583814001200 Material-assembly-group-no: 5838.140.008





Material number: 5838.073.009 Plant: 583813800100 Material-assembly-group-no: 5838.138.001



