

Spare Parts Catalog N 221/10 C Material number: 6091.004.029 Current date: 07.03.2017

ZF Friedrichshafen AG Hauptverwaltung 80038 Friedrichshafen Deutschland Telefon: +49 7541 77-0 Telefax: +49 7541 77-908000 zuständiges Werk: www.zf.com

Notes relating to the spare parts catalog

Setup of the spare parts catalog

- Cover sheet

- Tecnical Cover (only in SDM print)

Overview of figures

- Figure

- Associated parts list

- Next figure
- Associated parts list
- ...

Overview of figures

Bildtafel Figure	Sachnummer Product number	Benennung (Description)	Technische Info Technical info	Description (Benennung)	Menge Quantity	Einheit Unit
068.08.17	1316.170.001	AUSLEGER	WL	SHIFT TURRET	1	Stk
068.08.06	1316.170.031	DECKEL	WL*H-H *VM	COVER	1	Stk
0680814	1316.170.808 DECKEL		WL*AUSL+GEH*H-H*HF160N	COVER	1	Stk
08 1316.170.441 ANSCHLUSSTE		ANSCHLUSSTEILE	WL*NG-VORB*RG-SCHL*168N *BAJONETT	CONNECTING PARTS	1	Stk

The "gap" indicates that there is no separate graphics panel (poster) for this assembly The parts of this assembly are shown with the same mid-section number on the figure

Figure and parts list

2 01.630 * 01.600 01.310 01.310 01.310 01.350 * 01.350 * 01.360 01.360

1 Positions and subpositions

Pos.	Sachnummer Product number	Benennung (Description)		Description (Benennung)	Menge Quantity	Einheit Unit
0370	1315.201.054	RUECKLAUFBOLZEN	KPL.16S151*SG*L= 79	REV.IDLER SHAFT	1	Stk
/0120	0631.329.293	SPANNSTIFT		SLOT. PIN	1	Stk

Positions marked with "/" are the individual items of a completion

For example: Position 0370 contains a centering pin with the position /0120

(2) <u>Combinations with standardized parts</u>

			Technische Info Technical info	Description (Benennung)	Menge Quantity	Einheit Unit
0630		VERSCHL.SCHR.		SCREW PLUG	1	Stk
	0636.302.067	VERSCHL.SCHR.		SCREW PLUG	1	Stk
	0634.801.249	DICHTRING	A 26 X 31	SEALING RING	1	Stk

The parts list shows the components included in the combination of standardized parts

3 Depiction of position/item number on the figure and in the parts list

01.620 - on the figure 01 relates to the assembly in which the position is included. Due to program-related reasons, it is shown on the figure.

0620 - in the parts list

Pos	Sachnummer	Benennung	Technische Info	Description	Menge	Einheit
	Product number	(Description)	Technical info	(Benennung)	Quantity	Unit
062	0732.040.736	DRUCKFEDER		COMPRESSION SPRING	1	Stk

4 <u>*-Positions</u>

Positions marked with an * are optional i.e. inclusion in the parts list is not mandatory. The following note is shown on the figure

*	suivant la nomenciature
	secondo la distina base

(5) Parts, dotted display

Parts with dotted display on the figure are only used for orientation of other parts



Material number: 6091.004.029



Pos.	Information	Amendment number
001	Use case	
002	Customer MAN	
003	City NN	
004	DUNS	
005	Product description	
006	ATTACHM.TO TRANSMISS.VARIANT1 16 S 151	
007	ATTACHM.TO TRANSMISS.VARIANT2 16 S 221	
011	INSTALLATION POS TRANSMISSION HORIZONTAL LEFT	
012	TRANSMISSION ATTACHMENT FLANGE-MOUNTED	
013	DESIGN PTO J32 N 221/10 C	
014	NO. OF TEETH PTO OUTPUT GEAR Z1 J32 37	
015	NO. OF TEETH PTO OUTPUT GEAR Z3 J32 30	
016	SWITCHING TYPE PTO J32 PNEUMATIC INTEGRATED	
017	POSITION PTO J32 BOTTOM	
018	NOTE OUTPUT SPEED PTO J32 K32 CONSTANT GEAR	
019	FUNCTION PTO SWITCH J32 PTO	
020	DESIGN PTO SWITCH J32 CLOSING	
021	PROTECTION CAP PTO SWITCH J32 y	
031	OIL CAPACITY, GEARBOX 1 dm3	
032	OIL GRADE PERMISSIBLE ACC. TO TE-ML02	
034	COLOR JET BLACK	
035	COLOUR CLASSIFICATION ACC. TO RAL 9005	
036	PAINTING, ZF STANDARD 915 W	
044	Alias ID	
045	MAN 81.38100-6576	

Assembly group overview Page 1 from 1

Material number: 6091.004.029



Picture	Pos.	Material number	Name	Quantit y	Amend. no.	Techn. Info.
	150	0768.800.011	SHAFT SEAL	1		
068.64.51-1	20	6091.101.804	HOUSING	1		
093.64.07-1	130	6091.101.800	PLATE	1		
068.64.02-1	900	6091.101.022	HOUSING	1		
068.65.15-1	910	6091.102.008	INPUT	1		
068.66.13-1	920	6091.103.015	OUTPUT	1		
093.68.44-1	180	6091.106.412	CONNECTING PARTS	1		
068.68.20-1	940	6091.106.003	SHIFT SYSTEM	1		

Parts list Page 1 from 1



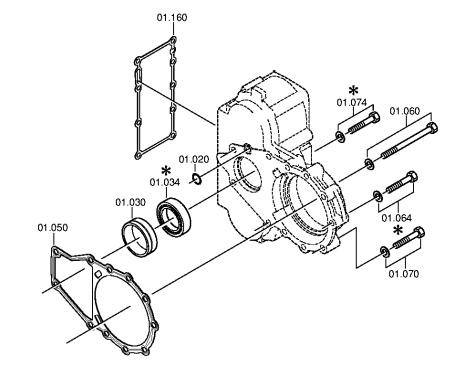
Material number: 6091.004.029 Material-assembly-group-no: 0768.800.011

	Pos.	Material number	Customer material	Name	Quantity	ME	Amend. no.	Techn. Info.	Red kit	Alternative material
	150			SHAFT SEAL	1			105X130X12		
Ë		0750.111.341		SHAFT SEAL	1			105,0X130,0X12,0		

Picture Page 1 from 3

Material number: 6091.004.029 Picture: 068.64.51-1 HOUSING

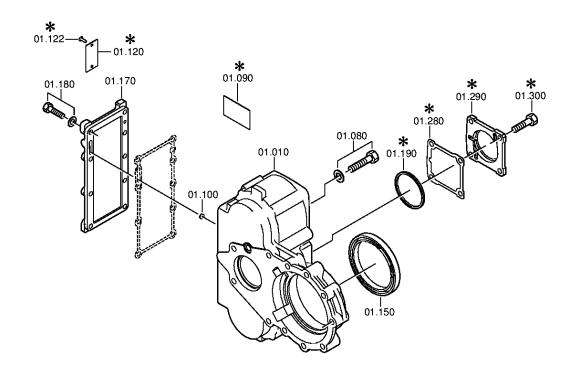




Picture Page 2 from 3

Material number: 6091.004.029 Picture: 068.64.02-1 HOUSING

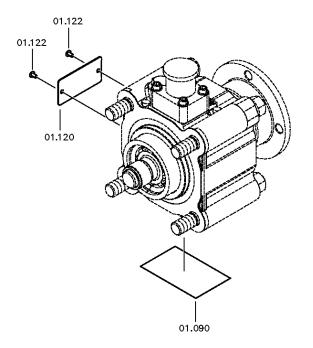




Picture Page 3 from 3

Material number: 6091.004.029 Picture: 093.64.07-1 HOUSING



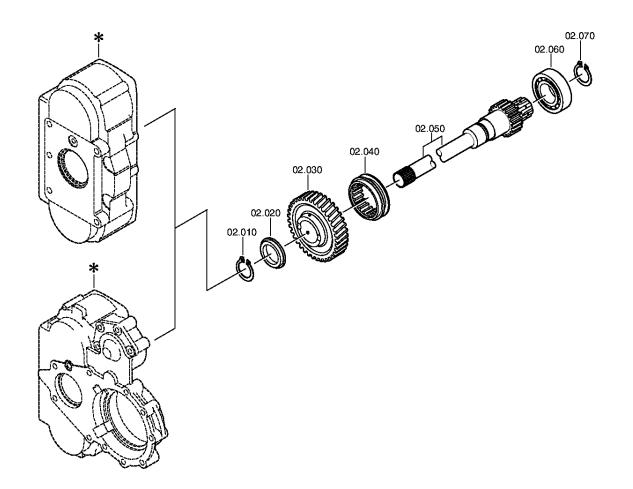


Picture

Page 1 from 1

Material number: 6091.004.029 Picture: 068.65.15-1 Material-assembly-group-no: 6091.102.008

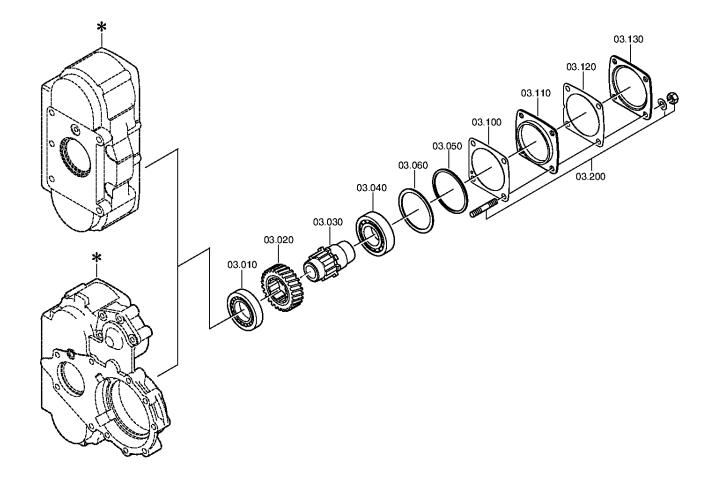




Picture Page 1 from 1

Material number: 6091.004.029 Picture: 068.66.13-1 Material-assembly-group-no: 6091.103.015





Picture Page 1 from 2

Material number: 6091.004.029 Picture: 093.68.44-1 CONNECTING PARTS



06.310 **06.3**00 06.290 06.270

Picture Page 2 from 2

Material number: 6091.004.029 Picture: 068.68.20-1 CONNECTING PARTS



