

# Spare Parts Catalog ACCESSORIES

Material number: 6091.190.001

Current date: 04.04.2023

ZF Friedrichshafen AG Hauptverwaltung 80038 Friedrichshafen Deutschland

Telefon: +49 7541 77-0

Telefax: +49 7541 77-908000 zuständiges Werk: www.zf.com Friedrichshafen

# Notes relating to the spare parts catalog

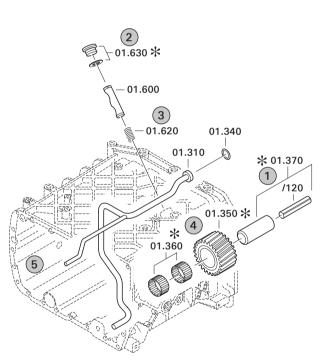


## Setup of the spare parts catalog

- Cover sheet
- Tecnical Cover (only in SDM print)
- Overview of figures
- Figure
- Associated parts list
- Next figure
- Associated parts list

- ..

## Figure and parts list



## Overview of figures

Bildtafel Figure	Sachnummer Product number	Benennung (Description)	Technische Info Technical info	Description (Benennung)	Menge Quantity	Einheit Unit
068.08.17	1316.170.001	AUSLEGER	WL	SHIFT TURRET	1	Stk
068.08.06	1316.170.031	DECKEL	WL*H-H *VM	COVER	1	Stk
0680814	1316.170.808	DECKEL	WL*AUSL+GEH*H-H*HF160N	COVER	1	Stk
08	1316.170.441	ANSCHLUSSTEILE	WL*NG-VORB*RG-SCHL*168N *BAJONETT	CONNECTING PARTS	1	Stk

The "gap" indicates that there is no separate graphics panel (poster) for this assembly The parts of this assembly are shown with the same mid-section number on the figure

## 1 Positions and subpositions

Pos.	Sachnummer Product number	Benennung (Description)		Description (Benennung)	Menge Quantity	Einheit Unit
0370	1315.201.054	RUECKLAUFBOLZEN	KPL.16S151*SG*L= 79	REV.IDLER SHAFT	1	Stk
/0120	0631.329.293	SPANNSTIFT		SLOT. PIN	1	Stk

Positions marked with "/" are the individual items of a completion For example: Position 0370 contains a centering pin with the position /0120

## 2 Combinations with standardized parts

	Sachnummer Product number	Benennung (Description)		Description (Benennung)	Menge Quantity	Einheit Unit
0630		VERSCHL.SCHR.		SCREW PLUG	1	Stk
	0636.302.067	VERSCHL.SCHR.		SCREW PLUG	1	Stk
	0634.801.249	DICHTRING	A 26 X 31	SEALING RING	1	Stk

The parts list shows the components included in the combination of standardized parts

## 3 Depiction of position/item number on the figure and in the parts list

01.620 - on the figure 01 relates to the assembly in which the position is included. Due to program-related reasons, it is shown on the figure.

#### 0620 - in the parts list

Pos.	Sachnummer Product number	Benennung (Description)	Technische Info Technical info	Description (Benennung)	Menge Quantity	Einheit Unit
0620	0732.040.736	DRUCKFEDER		COMPRESSION SPRING	1	Stk

# 4 \*-Positions

Positions marked with an \* are optional i.e. inclusion in the parts list is not mandatory. The following note is shown on the figure

je nach Stücklistenausführung depending on spec. number suivant la nomenclature secondo la distina base

### 5) Parts, dotted display

Parts with dotted display on the figure are only used for orientation of other parts

# Assembly group overview

Page 1 from 1

Material number: 6091.190.001



Picture	Pos.	Material number	Name	Quantit y	Amend. no.	Techn. Info.
093.64.84-1	910	6091.101.813	HOUSING	1		
093.68.92-1	930	6091.106.802	SHIFT SYSTEM	1		

# **Picture**

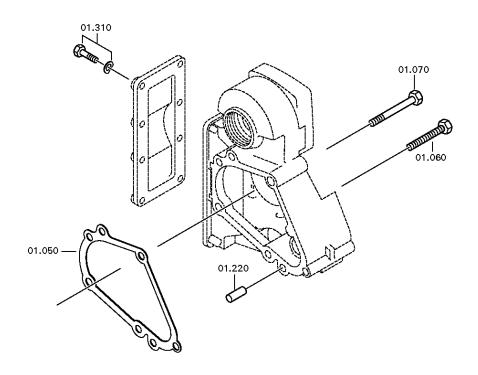
Page 1 from 1

Material number: 6091.190.001

Picture: 093.64.84-1

Material-assembly-group-no: 6091.101.813





# Parts list

Page 1 from 1

Material number: 6091.190.001

Picture: 093.64.84-1

Material-assembly-group-no: 6091.101.813



	Pos.	Material number	Customer material	Name	Quantity	ME	Amend. no.	Techn. Info.	Rep kit	Alternative material
	50	1304.313.145		GASKET	1			ENTHALT.IN 1304 313 127(2)		
ä	60	0636.100.713		HEXAGON SCREW	1		Z00016201810	M10X65		
ä	70	0636.100.350		HEXAGON SCREW	1		Z00007053713	M10X85		
ä	220	0631.306.180		CYLINDRICAL PIN	2			12X28		
	310			HEXAGON SCREW	6		Z00007058816	M6X22		
ä		0636.100.614		HEXAGON SCREW	1			M6X22		
				SPRING WASHER	1					
ä		0630.100.250		SPRING WASHER	1					
Ħ		0630.100.457		SPRING WASHER	1					

# **Picture**

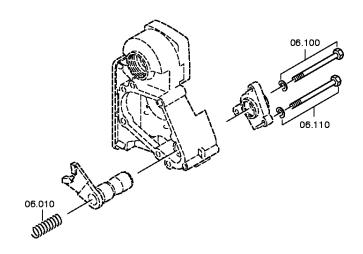
Page 1 from 1

Material number: 6091.190.001

Picture: 093.68.92-1

Material-assembly-group-no: 6091.106.802





# Parts list

Page 1 from 1

Material number: 6091.190.001

Picture: 093.68.92-1

Material-assembly-group-no: 6091.106.802



	Pos.	Material number	Customer material	Name	Quantity	ME	Amend. no.	Techn. Info.	Rep kit	Alternative material
ä	10	0732.041.323		COMPRESSION SPRING	1					
	100			HEXAGON SCREW	1		Z00026433210	M10X130		
ä		0636.100.358		HEXAGON SCREW	1		Z00007054013	M10X130		
ä		0630.100.294		WASHER	1		Z00007158113			
	110			HEXAGON SCREW	1		Z00026433211	M10X125		
ä		0636.011.779		HEXAGON SCREW	1			M10X125		
ä		0630.100.294		WASHER	1		Z00007158111			